

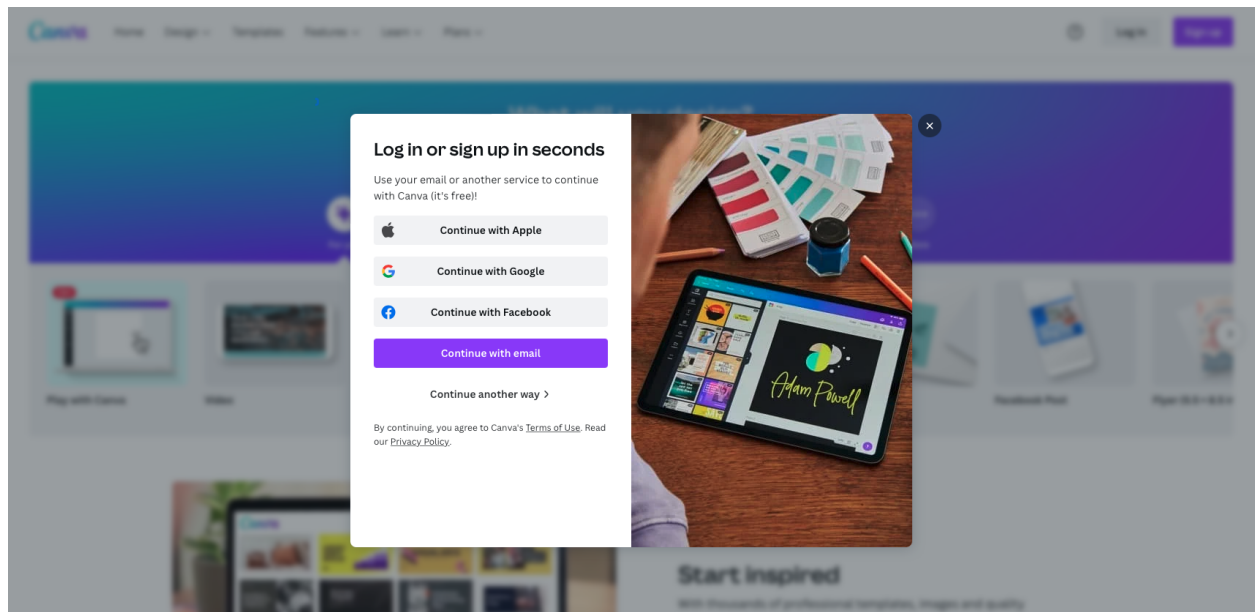
Project Description

We are going to be creating an NFT and placing it on the marketplace OpenSea. We will be using a few tools in order to accomplish this process. The tools needed to complete this project are as follows:

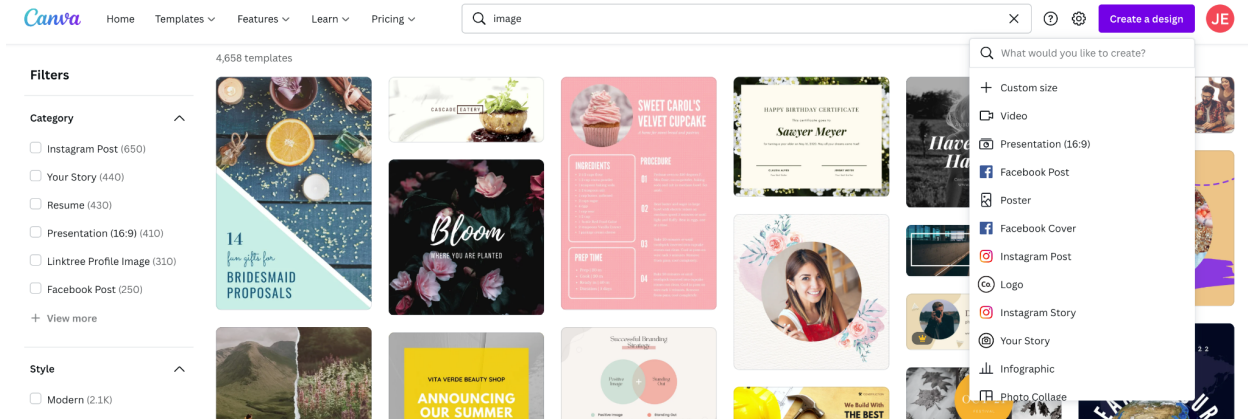
- Download the Github repo
- Canva: <https://www.canva.com/> (For creating the digital asset)
- Metamask: <https://metamask.io/> (Your Digital Crypto Wallet)
- OpenSea: <https://opensea.io> (The marketplace where we will be selling our NFT)

We will first download the Github repo. In the repo you will find a readme file and some images you can use in canva.


Next we will setup a Canva account. Click the Sign - Up Button. You will be brought to the screen below. Use one of the options to setup your account.



Once your account is setup. Click on create design and select poster or flyer.



Once you are in, click on upload to the left and add any of the assets from the repository to Canva.



Design your piece as you see fit. Once complete, download a **.png of your image** to your computer.

Next we will setup a Metamask account. First go to <https://metamask.io/>. Click “Download now” to install. You can either install to your browser or download on your mobile device. Follow the install instructions.



METAMASK

Features ▾

Support ▾

About ▾

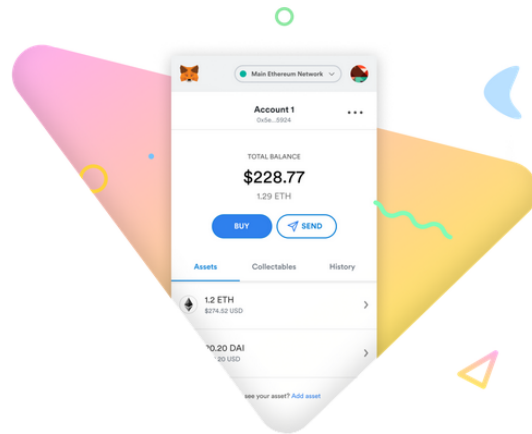
Build ▾

Download

A crypto wallet & gateway to blockchain apps

Start exploring blockchain applications in seconds. Trusted by over 21 million users worldwide.

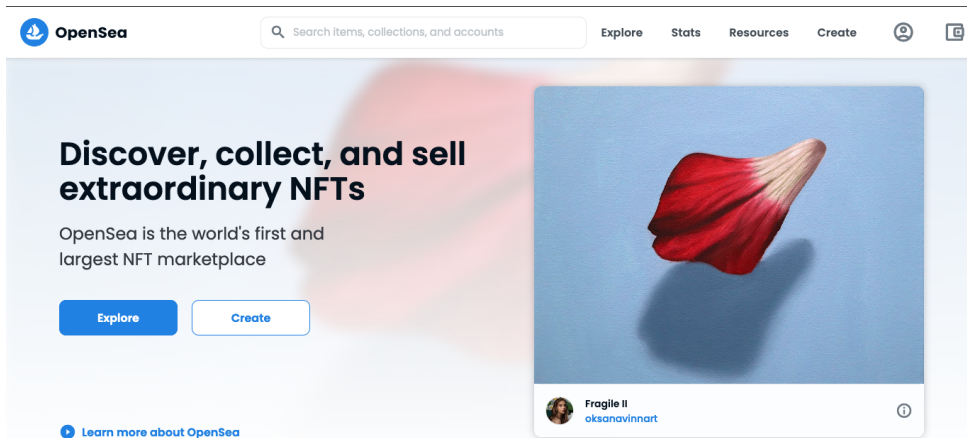
Download now



LEARN MORE



Next we will setup an account on OpenSea. Go to <https://opensea.io> and click create.







Notable Drops

You will be prompted to connect your wallet. Select MetaMask and follow the prompts. If you have another wallet you would like to use. Select from the list.

You need an Ethereum wallet to use OpenSea.

Connect with one of our available [wallet](#) providers or create a new one.

 MetaMask	Popular
 Coinbase Wallet	
 WalletConnect	
 Fortmatic	
Show more options	

Once you have connected your wallet. Select create collection and fill in all the required fields.

Create a Collection

* Required fields

Logo image *

This image will also be used for navigation, 350 x 350 recommended.



Featured image


This image will be used for featuring your collection on the homepage, category pages, or other promotional areas of OpenSea, 600 x 400 recommended.





For the payment tokens section, make sure ethereum is selected. Feel free to add any other tokens you want from this list.


Payment tokens


These tokens can be used to buy and sell your items. ⓘ


 **ETH**
Ethereum

 **WETH**
Ethereum

 **DAI**
Ethereum



 **USDC**
Ethereum

 **Ethereum**


 **_POWER**
Ethereum

At the bottom of the page click create.



Go back to your collection and in the upper right corner you will see add item.



Add item




+ Add to watchlist




Podcast-Sports

1 item	1 owner	--- floor price	0.00 volume traded
-----------	------------	--------------------	-----------------------

This is the sports collection of Brothers Ballin Sports

 Items

 Activity

Upload the image you created here and fill in the required sections.

Create New Item

* Required fields

Image, Video, Audio, or 3D Model *

File types supported: JPG, PNG, GIF, SVG, MP4, WEBM, MP3, WAV, OGG, GLB, GLTF. Max size: 100 MB



Name *

External link

OpenSea will include a link to this URL on this item's detail page, so that users can click to learn more about it. You are welcome to link to your own webpage with more details.

Once you are done. Click create and now your NFT is live on the marketplace. Congratulations

*** In addition you can sell your work if you wish. Instructions on that process can be found here: <https://support.opensea.io/hc/en-us/articles/360063498333-How-do-I-sell-an-NFT->