

# **XAUUSD COMPLETE TRADING PLAN**

**Master the NY Session - 9:00-11:30 PM & 12:30-1:00 AM Setups**

---

## **9:00-11:30 PM SESSION**






**NY Prime Time + London Close Overlap** - Highest Liquidity & Volatility

### **Session Timeline:**

- **9:00-9:30 PM:** Setup Identification
  - **9:30-10:30 PM:** Prime Entry Window
  - **10:30-11:30 PM:** Management & Exit
- 

## **SETUP 1:** **Liquidity Sweep Reversal**

### **Entry Criteria:**

-  Price sweeps above previous day high OR below previous day low
-  Immediate rejection (within 2-3 candles)
-  Strong momentum candle in opposite direction
-  Volume spike during sweep (if available)
-  Time window: 9:15-10:45 PM

### **Execution Steps:**

1. **STEP 1:** Identify High/Low from Asian/London session
2. **STEP 2:** Wait for sweep + rejection
3. **STEP 3:** Enter on momentum candle close
4. **STEP 4:** SL 10 pips beyond sweep point





### **Profit Targets:**

- **TP1:** 15-20 pips (50% position)
  - **TP2:** 30-40 pips (30% position)
  - **TP3:** Trail remaining 20% to NY session end
- 

## **SETUP 2:** **NY Continuation Breakout**

### **Entry Criteria:**

-  Clear trend from London session

-  Consolidation during 8-9 PM
-  Break of consolidation with momentum
-  Retest of breakout level (optional)
-  Time window: 9:00-10:00 PM

#### Execution Steps:






1. **STEP 1:** Identify London trend direction
2. **STEP 2:** Wait for NY consolidation break
3. **STEP 3:** Enter on breakout candle OR retest
4. **STEP 4:** SL below/above consolidation range

#### Profit Targets:

- **TP1:** 20-25 pips (40% position)
  - **TP2:** 40-50 pips (40% position)
  - **TP3:** Trail remaining 20% with 15-pip trail
- 

### SETUP 3: False Breakout Trap

#### Entry Criteria:

-  Break of significant level (daily/4H)
-  Weak follow-through (small candles)
-  Quick reversal back through level
-  Strong momentum in opposite direction
-  Time window: 9:30-11:00 PM

#### Execution Steps:






1. **STEP 1:** Identify key S/R level break
2. **STEP 2:** Observe weak follow-through
3. **STEP 3:** Enter on strong reversal candle
4. **STEP 4:** SL 5 pips beyond false break high/low

#### Profit Targets:

- **TP1:** Back to broken level (50% position)
  - **TP2:** 25-35 pips beyond level (30% position)
  - **TP3:** Trail remaining 20%
-

## SETUP 4: Range Reversal Setup

### Entry Criteria:

-  Clear range established (min 20 pips)
-  Touch of range high/low
-  Rejection candle formation
-  RSI/Stochastic showing overbought/oversold
-  Time window: 9:00-11:00 PM

### Execution Steps:

1. **STEP 1:** Identify established range
2. **STEP 2:** Wait for range boundary test
3. **STEP 3:** Enter on rejection confirmation
4. **STEP 4:** SL 8 pips beyond range boundary

### Profit Targets:

- **TP1:** Middle of range (50% position)
- **TP2:** Opposite range boundary (40% position)
- **TP3:** Hold 10% for potential breakout

### **CRITICAL NOTES for 9-11:30 PM Session:**

- Highest volatility period - use smaller position sizes
  - News releases can cause major spikes - check economic calendar
  - London traders closing positions creates unique opportunities
  - Stop hunting is common - use proper SL placement
- 

## **12:30-1:00 AM SESSION**






**Post-NY Transition** - Lower Liquidity, Continuation Patterns

### Session Timeline:

- **12:30-12:45 AM:** Setup Scan
  - **12:45-1:15 AM:** Entry Window
  - **1:15-2:00 AM:** Asian Transition
- 

## SETUP 5: NY Session Continuation

### Entry Criteria:






-  Strong directional move during NY session
-  Pullback to 50% or 61.8% Fib level
-  Bounce confirmation from Fib level
-  Time window: 12:30-1:15 AM
-  No major news events pending

### Profit Targets:

- **TP1:** Previous NY session high/low (60% position)
  - **TP2:** Extension beyond NY range (40% position)
- 

## SETUP 6: Late Night Liquidity Grab

### Entry Criteria:






-  Spike to take out stops from NY session
-  Quick reversal within 1-2 candles
-  Lower volume during spike
-  Return to pre-spike level
-  Time window: 12:45-1:30 AM

### Profit Targets:

- **TP1:** 15-20 pips (70% position)
  - **TP2:** 25-30 pips (30% position)
- 

## SETUP 7: Asian Session Positioning

### Entry Criteria:

-  Counter-trend move to NY direction
-  Break of minor support/resistance
-  Weak momentum (small candles)
-  Asian session characteristics
-  Time window: 1:00-2:00 AM

### Profit Targets:

- **TP1:** 10-15 pips (quick scalp)
- **TP2:** 20-25 pips if strong follow-through

---

## SETUP 8: 🌟 Post-NY Consolidation Break

### Entry Criteria:

- ✅ Tight consolidation after NY close
- ✅ 3+ touches of consolidation boundaries
- ✅ Break with momentum candle
- ✅ Volume expansion (if available)
- ✅ Time window: 12:30-1:30 AM

### 🎯 Profit Targets:

- **TP1:** Consolidation height projected
- **TP2:** Next major S/R level

### ⚠️ CRITICAL NOTES for 12:30-1:00 AM Session:

- Lower liquidity - moves can be deceptive
- Asian traders start positioning - watch for reversals
- Smaller pip targets due to reduced volatility
- Perfect for quick scalping strategies

---

## ⚡ RISK MANAGEMENT SYSTEM

### 🛡️ Position Sizing Rules

- **9-11:30 PM:** Max 2% risk per trade (high volatility)
- **12:30-1 AM:** Max 3% risk per trade (lower volatility)
- **Multiple setups:** Max 5% total risk across all positions
- **Win streak:** Reduce size after 3 consecutive wins
- **Loss streak:** Reduce size by 50% after 2 consecutive losses

### 🎯 Stop Loss Placement

- **Liquidity Sweeps:** 8-12 pips beyond sweep point
- **Breakouts:** Below/above broken structure
- **Reversals:** Beyond significant swing high/low
- **Range trades:** 5-8 pips beyond range boundary
- **Emergency:** Never risk more than 15 pips

## Profit Management

- **Scaling out:** Always take partial profits
- **Risk-free:** Move SL to breakeven at 1:1 R:R
- **Trailing:** Use 10-15 pip trailing stop
- **Session end:** Close all positions at NY session end
- **Max hold:** Never hold overnight positions

## Daily Limits

- **Max trades:** 4 trades per session
- **Daily loss:** Stop trading after -3% account loss
- **Daily profit:** Reduce size after +5% account gain
- **Streak breaker:** Take break after 3 consecutive losses
- **Weekend rule:** No trading on Friday after 10 PM

## Pre-Trade Checklist

- ☐ Economic calendar checked for high-impact news
  - ☐ Daily/4H trend direction identified
  - ☐ Key support/resistance levels marked
  - ☐ Risk amount calculated (2-3% max)
  - ☐ Entry, SL, and TP levels defined
  - ☐ Setup matches one of the 8 defined strategies
- 

## EXECUTION WORKFLOW

### 8:45 PM - Pre-Session Setup

#### Market Analysis:

- Review London session range and key levels
- Identify previous day high/low
- Check 4H and Daily trend direction
- Mark significant support/resistance zones

#### Technical Setup:

- Set up 5M chart with key levels marked
- Prepare order entry templates
- Calculate position sizes for different risk levels

- Set alerts for key level breaks

## **9:00-11:30 PM - Active Trading**

### **9:00-9:30 PM - Setup Identification:**

- Watch for initial NY direction
- Identify which of the 4 setups is forming
- Wait for clear confirmation
- Do NOT force trades

### **9:30-10:30 PM - Prime Entry Window:**

- Execute trades with full confirmation
- Set SL and TP levels immediately
- Begin partial profit taking at TP1
- Monitor for additional setups

### **10:30-11:30 PM - Management Phase:**

- Trail stops on profitable positions
- Take final profits before session end
- Prepare for session close
- Document trade results

## **12:30-1:00 AM - Late Session**

### **12:30-12:45 AM - Opportunity Scan:**

- Look for NY session continuation setups
- Watch for liquidity grab opportunities
- Check for tight consolidation patterns
- Reduce position sizes due to lower liquidity

### **12:45-1:30 AM - Execution:**

- Take quick scalp trades
- Use tighter stop losses
- Target smaller pip movements
- Be ready for Asian session changes



## **Post-Session Review**

## Trade Documentation:

- Record all trades with screenshots
- Note which setup type was used
- Document what worked and what didn't
- Calculate P&L and risk metrics

## Performance Analysis:

- Track success rate by setup type
- Identify time periods with best performance
- Note market conditions that affected trades
- Plan adjustments for next session



## EXECUTION DISCIPLINE RULES

- **Never trade without setup confirmation**
  - **Always set SL and TP before entry**
  - **Stick to predetermined position sizes**
  - **Close all positions before session end**
  - **Take breaks after 2 consecutive losses**
  - **Document every trade for analysis**
- 



## KEY STATISTICS

- **8** Core Setups
  - **2.5** Hours Trading Time
  - **4** Max Trades per Session
  - **70%** Target Win Rate
- 

*This trading plan is designed for disciplined execution during specific NY session timeframes. Always follow risk management rules and never deviate from the established setups.*