

Years

2019

2020

127.41M

Total Revenue

39.04K

Average Revenue

3264

Total Country

3264

Total Transaction

Quarter

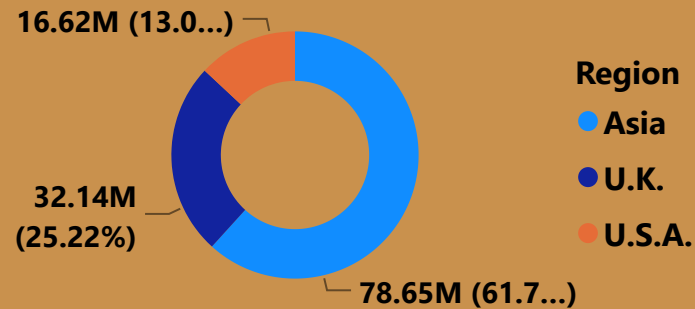
QTR 1

QTR 2

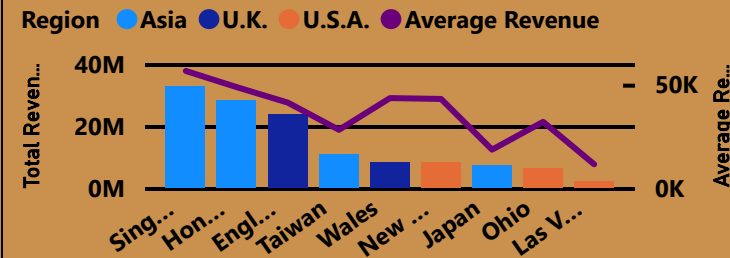
QTR 3

QTR 4

Total Revenue by Region



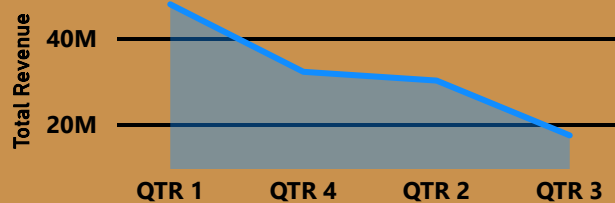
Total Revenue and Average Revenue by Country and Region



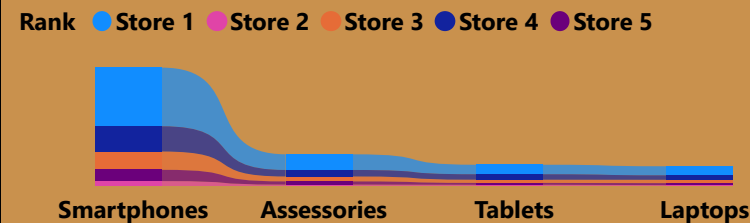
Total Revenue by Store



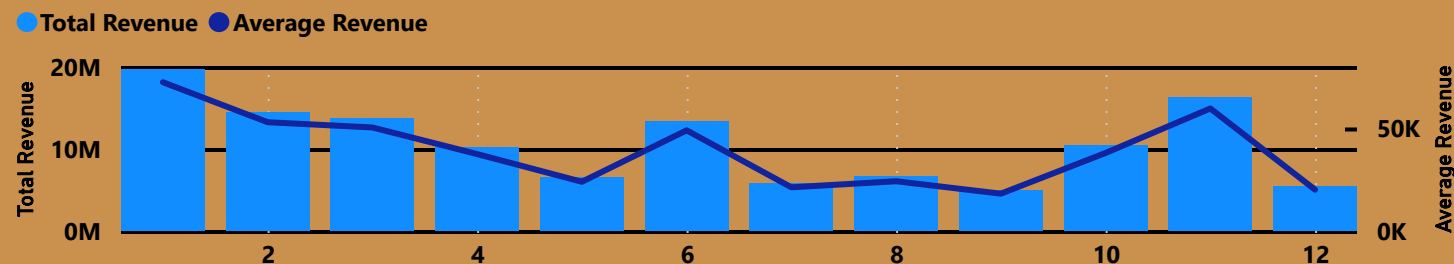
Total Revenue by Quarter



Total Revenue by Products and Rank



Total Revenue and Average Revenue by Month



Sales Reps	Total Revenue	Average Revenue
Andrew T.	20,920,686.97	108,961.91
Louis N.	19,008,610.84	99,003.18
Jansen B.	13,743,773.06	71,582.15
Dennis C.	8,649,488.06	45,049.42
Trevor P.	8,352,822.38	43,504.28
Jason W.	8,313,976.45	43,301.96
Bryan K.	8,273,187.89	43,089.52
Claire P.	6,930,946.28	36,098.68
George C.	6,147,842.04	32,020.01
Winnie C.	5,632,002.98	29,333.35
Toshiro T.	3,919,573.19	20,414.44
Edson L.	3,453,300.71	17,985.94
Michelle L.	2,384,740.78	17,638.01
Total	27,414,058.93	39,036.17