

Student's Declaration

I, K. Dharm Teja a student of B.Sc electronics
Program, Reg. No. 720131905184 of the Department of electronics

College do hereby declare that I have completed the mandatory internship
from 29/5/23 to 4/6/23 in Android Application development (Name of the
intern organization) under the Faculty Guideship of

B. Sreedhar (Name of the Faculty Guide), Department of

Telugu, pydah degree college.
(Name of the College)

(Signature and Date)

[]

An Internship Report on
Android Application development

(Title of the Semester Internship Program)

Submitted in accordance with the requirement for the degree of
Bsc (electronics)

Under the Faculty Guideship of

B Sreedhas

(Name of the Faculty Guide)

Department of

Relugu

(Name of the College)

Submitted by:

K. Dhama Teja

(Name of the Student)

Reg.No: 720131705184

Department of electronics

pydah degree college, Visakhapatnam

(Name of the College)


Official Certification



This is to certify that K. Dharm Tejo (Name of the student) Reg. No. 20181305184 has completed his/her Internship in Android Applications (Name of the Intern Organization) on and development (Title of the Internship) under my supervision as a part of partial fulfillment of the requirement for the Degree of B.Sc electronics in the Department of Pydah degree college (Name of the College).

This is accepted for evaluation.

(Signatory with Date and Seal)

Endorsements


Faculty Guide


Head of the Department
Computer Science
Pydah College
Visakhapatnam
Principal 

Certificate from Intern Organization

This is to certify that K. Dharmar Teja (Name of the intern)
Reg. No 920131705184 of pydah degree college (Name of the
College) underwent internship in Android application (Name of the
Intern Organization) from 29-05-2023 to 04-06-2023

The overall performance of the intern during his/her internship is found to be
Satisfactory (Satisfactory/Not Satisfactory).

Authorized Signatory with Date and Seal

Acknowledgements

The satisfaction that accompanies the successful completion of any task would be incomplete without mention of the people whose constant guidance and encouragement to words our efforts. I take opportunity to express my deepest gratitude and appreciation to all those who have helped me directly or indirectly to words. The successful completion of this project. I take this opportunity to thank our principle for providing all those sorts of helping during the project work. I express my heartfelt thanks to Nodal office and team for giving all facilities to carry out my project. It is great pleasure in expressing deep sense of gratitude to project mentor lecture in statistics for her valuable guidance of thought providing discussion through course of the project. I express my thanks to my parents and my family members who gave me support in complete my project. Finally I am thankful to all my friends who helped in this course. It is pleasure in expressing deep sense of gratitude to our Internship guide.

Page No

Contents

| S. No | Topic |
|-------|---|
| 1. | Executive Summary |
| 2. | Overview of the Organization |
| 3. | Internship part |
| 4. | Activity logs and Weekly reports |
| 5. | out comes Description Work environment Real Time Technical issues Managerial skills communication skills Technology development. |

STUDENT SELF EVALUATION

EVALUATION OF SUPERVISOR

PHOTO + VIEW LINKS

EVALUATION

MARKS STATEMENT.

Page No

CHAPTER 1: EXECUTIVE SUMMARY

The internship report shall have a brief executive summary. It shall include five or more Learning Objectives and Outcomes achieved, a brief description of the sector of business and intern organization and summary of all the activities done by the intern during the period.

Summarize the body of the report outlining its size, key points of the analytical part, highlighting the key conclusion and recommendation. Many companies and organizations also offer internships for Android Application developers. Throughout the internship period at one organization/company make sure to include a brief introduction covering goals and objectives and conclusions.

Technical and professional skills you learned and developed highlight are main accomplishments you had during the internship.

The key to a successful internship is to have the opportunity to participate in meaningful work assignment. That allows the intern more about a career through practice by working closely with a mentor who takes an active interest in providing guidance and supervision.

CHAPTER 2: OVERVIEW OF THE ORGANIZATION

Suggestive contents

- A. Introduction of the Organization
- B. Vision, Mission, and Values of the Organization
- C. Policy of the Organization, in relation to the intern role
- D. Organizational Structure
- E. Roles and responsibilities of the employees in which the intern is placed
- F. Performance of the Organization in terms of turnover, profits, market reach and market value
- G. Future Plans of the Organization

A) INTRODUCTION OF THE ORGANISATION:-

An Experimental learning of Remote Internship platform to bring academia and industry very close for platform common goal of talent creation.

B) VISION, MISSION AND VALUES OF ORGANISATION:-

Offer suitable skill development and training to the young talent before on boarding their first job to help students develop skill such as research and writing, legal Analysis, interviews and gathering organisation and communicate of facts.

C) POLICY OF ORGANISATION:- In relation to the Internship you may find a position and company that you wish to work for

in the future provides the strategy implementation and support to bring your digital agenda to reality.

⑩ ROLES AND RESPONSIBILITIES OF THE EMPLOYEES ; In which the team is planned

Discuss the program discuss the topics relevant to the operation and philosophical perspective of the office and functional area is General.

* FUTURE PLAN OF THE ORGANISATION :-

A strategic plan is a vision of your organisation future and the basic steps required to achieve that the future and objectives desired outcomes, material for measuring your progress time even and budgets.






CHAPTER 3: INTERNSHIP PART

Description of the Activities/Responsibilities in the Intern Organization during Internship, which shall include - details of working conditions, weekly work schedule, equipment used, and tasks performed. This part could end by reflecting on what kind of skills the intern acquired.

Intern job duties vary by industries but their common responsibilities includes learning and becoming proficient in software, completing tasks assignment by their supervision and attending meetings where they take minutes.

Working conditions are at the core of paid work and employment relationships generally speaking working conditions covers a broad range of topic and issues from working time hours of work, rest period and work schedule to remunerations, as well as the physical condition and mental demands that exist in the workplace.

ACTIVITY LOG FOR THE FIRST WEEK

| Day & Date | Brief description of the daily activity | Learning Outcome | Person In-Charge Signature |
|------------|---|--|---|
| Day - 1 | Introduction About Android. | We learn basic concepts of the Android. |  |
| Day - 2 | Android history and Architecture. | We learnt about the versions of Android. |  |
| Day - 3 | How to download the Android Studio | We learn how to download the Android Studio |  |
| Day - 4 | Virtual device configuration and Set up of the Android Studio | We learn how to set up the Android Studio setting. |  |
| Day - 5 | Discussed about the how to create the new project & which activity we want to use | We learn how to create a new project. |  |
| Day - 6 | | | |

WEEKLY REPORT
WEEK - 1 (From Dt 29/5/23, to Dt 26/6/23)

Objective of the Activity Done: Introduction to the Android
Application develop

Detailed Report:






I learned about the Introduction to the Android Application development basic Android application development key features and advantages of Android development. How its helpful in an daily life purpose

Android Application development is the largest base among various mobile platform across the globe

Hundreds of million of mobile developers use the android in more than 190 countries across the world.

Android dominates the mobile industry because of its long list of features and application which are in use.

ACTIVITY LOG FOR THE SECOND WEEK

| Day & Date | Brief description of the daily activity | Learning Outcome | Person In-Charge Signature |
|------------|---|---|---|
| Day - 1 | Discussed about how to launch the app and we done a hello world program | We learn how to launch a program of the code. |  |
| Day - 2 | Discussed about the Syntax of the kotlin and we discussed about the operation | We learn Syntax of the kotlin. |  |
| Day - 3 | We discussed about some program on the bases of strings on the one compiler | We done some program on compiler platform |  |
| Day - 4 | We discussed program on display, the name and strings and Variables | We learnt about the string and Variables |  |
| Day - 5 | Discussed about the inheritance and done some programs. | We learn about the inheritance concept. |  |
| Day - 6 | | | |

WEEKLY REPORT
WEEK - 2 (From Dt. 5/6/23 to Dt. 9/6/23)

Objective of the Activity Done: ANDROID STUDIO






Detailed Report:

Android Studio is the official integrated development environment for Google's Android operating system, built on Jetty, the Android Studio is downloaded on Windows, macOS, and Linux based operating system. The latest version of Android Studio is Flamingo, written in Java Script, Kotlin and C++.

In recent years Kotlin replaced Java as Google's preferred language for Android app development.

Once an app has been compiled with the Android Studio it can be published on the Google Play Store with store content policy.

ACTIVITY LOG FOR THE THIRD WEEK

| Day & Date | Brief description of the daily activity | Learning Outcome | Person In-Charge Signature |
|------------|---|---|---|
| Day - 1 | We discussed a program about the mathematical calcul in kotlin language | We done a matheomatical calculation by using kotlin program langu |  |
| Day - 2 | We discussed a prog about the check property Wheather it is Window self Property & other. | We done a program and get the output |  |
| Day - 3 | We discussed my first program on Android studio to display hello world in Virtual device. | We get the aut put on the Virtual device. |  |
| Day - 4 | We discussed text View and how to change colours and fonts. | We learn how to change the colour and textview |  |
| Day - 5 | We did a program example & in my compose activity and how to create directories & ressource | We learn about how to create class files and how to get directly |  |
| Day - 6 | | | |

WEEKLY REPORT
WEEK - 3 (From Dt. 02/06/23 to Dt. 16/6/23)

Objective of the Activity Done: Android studio project structure.

Detailed Report:

The Android studio project contains one or more modules with resource files and source code files.

These includes different types of modules

- * Android App Modules
- * Library Modules
- * Google App Engine modules.






By default Android studio displays our project files in Android project view. This view is formed by modules to provide quick access to our project key source files.

The Gradle scripts and the app module contains manifest it contains the Android manifest XML JAVA; it contains the source code of java files.

Including JUnit test code

Res; it contains all non-code resources. UI string, XML layout, and bitmap images

ACTIVITY LOG FOR THE FORTH WEEK

| Day & Date | Brief description of the daily activity | Learning Outcome | Person In-Charge Signature |
|------------|--|--|---|
| Day - 1 | We discussed a Program about the guess the number studio by using Java. | We done a guess the number program and get the output. |  |
| Day - 2 | We discussed a program about change font and layout. | We learn about how to create a layout |  |
| Day - 3 | Introduction to UI components Views and types of layouts and units of measurement. | We learn about the types of layouts |  |
| Day - 4 | We discussed about the Scientific calculator Program | We learn about how to create Scientific Calculator. |  |
| Day - 5 | We discussed about how to use gradle and Insert image. | We learn about how Insert image. |  |
| Day - 6 | | | |

WEEKLY REPORT
WEEK - 4 (From Dt. 19/6/23 to Dt. 23/6/23)

Objective of the Activity Done: ANDROID STUDIO USER INTERFACE

Detailed Report:

* The toolbar provides us a wide range of actions, which includes running apps and launching android tools.

* The Navigation bar helps in navigating our project and open files for editing. It gives a compact view of structure visible in the project window.






* The editor window is a space where we can create and modify our code.

On the basis of the current file type the editor can change while viewing.

* The tool window bar runs around the outside the IDE window and contains buttons that allow us to expand and collapse individual tool windows.

* The status bar displays the status of our project and IDE itself, as well as any messages or warnings.

ACTIVITY LOG FOR THE FIFTH WEEK

| Day & Date | Brief description of the daily activity | Learning Outcome | Person In-Charge Signature |
|------------|---|--|---|
| Day - 1 | We discussed about the how create a student detail form by using Java in Android Studio | We create the student detail Application. |  |
| Day - 2 | We discussed about a program about graphical representation | We create graphical represents in the Android Studio |  |
| Day - 3 | We discussed a program about alert dialog | We create a application about alert dialogue |  |
| Day - 4 | We discussed a program about alert dialog | We create a application in about alert dialogue. |  |
| Day - 5 | We discussed a program about roll a dice and , | We done a project roll a dice. |  |
| Day - 6 | | | |

WEEKLY REPORT

WEEK - 5 (From Dt. 2.6/6/23 to Dt. 3.5/6/23)

Objective of the Activity Done: Gradle build System.

Detailed Report:

Gradle build used as the foundation of the build system in Android studio. It uses more Android plugin for Gradle. This build systems runs independently from the command line and integrated tool from the Android studio menu. we can use build features for the following purpose.

- * Configure, customize and extend the build process.
- * We can create multiple App's from our app with different features using the same project and modules.
- * Reuse resources and code across source sets

Student Self Evaluation of the Short-Term Internship

Student Name: Koulapu Dharma Teja Registration No: 720131705184
Term of Internship: Short From: 29-05-23 To: 4-6-23
Date of Evaluation: _____
Organization Name & Address: Android Application development

Please rate your performance in the following areas:

Rating Scale: Letter grade of CGPA calculation to be provided

| | | | | | | |
|----|------------------------------------|---|---|---|---|---|
| 1 | Oral communication | 1 | 2 | 3 | 4 | 5 |
| 2 | Written communication | 1 | 2 | 3 | 4 | 5 |
| 3 | Proactiveness | 1 | 2 | 3 | 4 | 5 |
| 4 | Interaction ability with community | 1 | 2 | 3 | 4 | 5 |
| 5 | Positive Attitude | 1 | 2 | 3 | 4 | 5 |
| 6 | Self-confidence | 1 | 2 | 3 | 4 | 5 |
| 7 | Ability to learn | 1 | 2 | 3 | 4 | 5 |
| 8 | Work Plan and organization | 1 | 2 | 3 | 4 | 5 |
| 9 | Professionalism | 1 | 2 | 3 | 4 | 5 |
| 10 | Creativity | 1 | 2 | 3 | 4 | 5 |
| 11 | Quality of work done | 1 | 2 | 3 | 4 | 5 |
| 12 | Time Management | 1 | 2 | 3 | 4 | 5 |
| 13 | Understanding the Community | 1 | 2 | 3 | 4 | 5 |
| 14 | Achievement of Desired Outcomes | 1 | 2 | 3 | 4 | 5 |
| 15 | OVERALL PERFORMANCE | 1 | 2 | 3 | 4 | 5 |

Date: _____

K. Dharma Teja
Signature of the Student

Evaluation by the Supervisor of the Intern Organization

Page No

Student Name: Karlapu Dhanna Teja Registration No: 72031305181
 Term of Internship: Shred From: 24-05-23 To: 04-08-23
 Date of Evaluation:
 Organization Name & Address: Android Application & development
 Name & Address of the Supervisor A
 with Mobile Number

Please rate the student's performance in the following areas:

Please note that your evaluation shall be done independent of the Student's self-evaluation

Rating Scale: 1 is lowest and 5 is highest rank

| | | | | | | |
|----|------------------------------------|---|---|---|---|---|
| 1 | Oral communication | 1 | 2 | 3 | 4 | 5 |
| 2 | Written communication | 1 | 2 | 3 | 4 | 5 |
| 3 | Proactiveness | 1 | 2 | 3 | 4 | 5 |
| 4 | Interaction ability with community | 1 | 2 | 3 | 4 | 5 |
| 5 | Positive Attitude | 1 | 2 | 3 | 4 | 5 |
| 6 | Self-confidence | 1 | 2 | 3 | 4 | 5 |
| 7 | Ability to learn | 1 | 2 | 3 | 4 | 5 |
| 8 | Work Plan and organization | 1 | 2 | 3 | 4 | 5 |
| 9 | Professionalism | 1 | 2 | 3 | 4 | 5 |
| 10 | Creativity | 1 | 2 | 3 | 4 | 5 |
| 11 | Quality of work done | 1 | 2 | 3 | 4 | 5 |
| 12 | Time Management | 1 | 2 | 3 | 4 | 5 |
| 13 | Understanding the Community | 1 | 2 | 3 | 4 | 5 |
| 14 | Achievement of Desired Outcomes | 1 | 2 | 3 | 4 | 5 |
| 15 | OVERALL PERFORMANCE | 1 | 2 | 3 | 4 | 5 |

Date:

Signature of the Supervisor

Page No