

"Customer Churn Analysis Dashboard"

X

0.2654

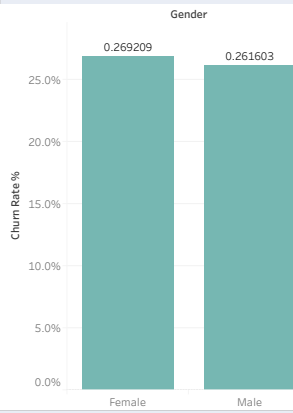
7,043

5,174

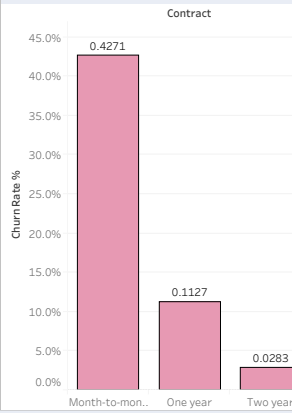
2,862,043

64.76

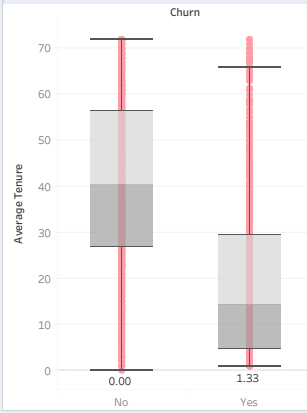
Churn by Gender



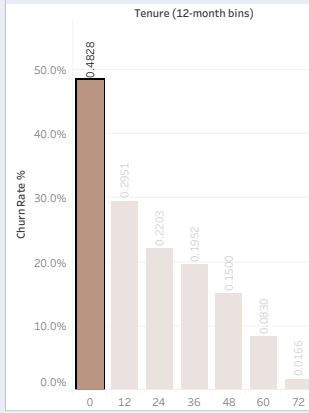
Churn by Contract Type



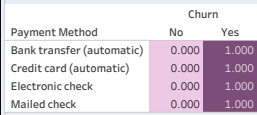
Monthly Charges Distribution



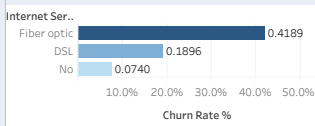
Churn by Tenure Group



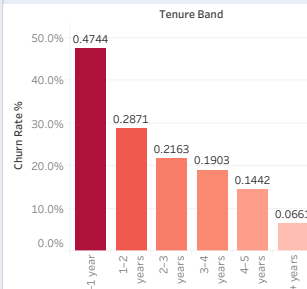
Payment Method Heatmap



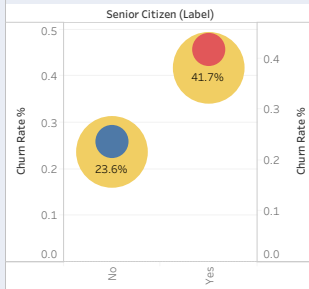
Churn by Internet Service



Churn by Tenure Bands



Senior Citizen Churn (Donut)



Senior Citizen (Label)

☐ No
☐ Yes

Churn Rate %

Percentage
6.6%
47.4%