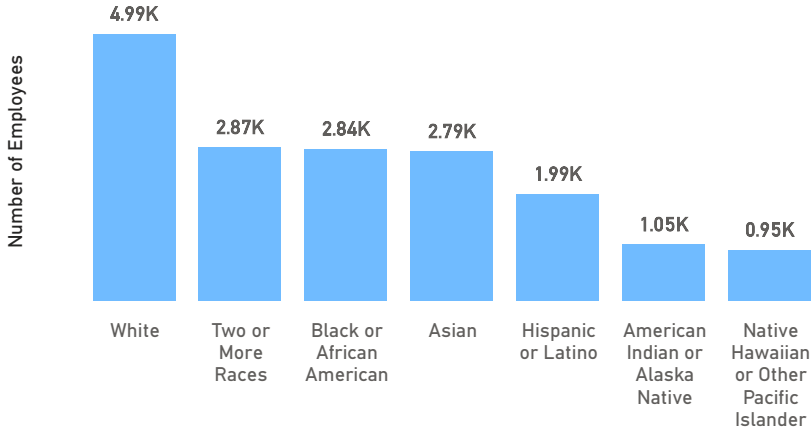


EMPLOYEE DISTRIBUTION REPORT

Race Breakdown



Average Length of Employment (Years)

7.8

Total Employee Count

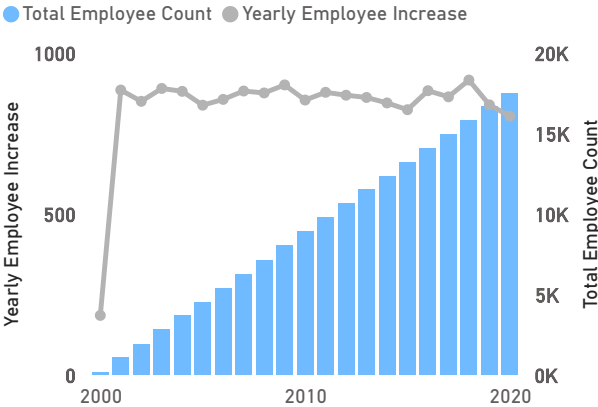
17.5K

Job Title

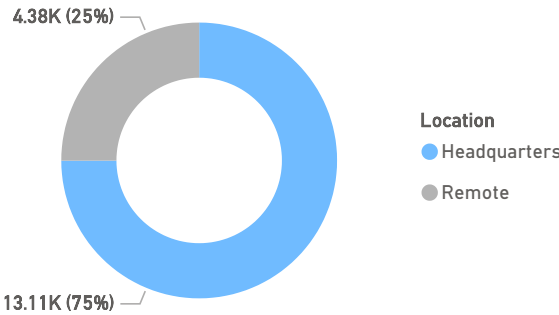
Number of Employees

Account Coordinator	2
Account Executive	386
Account Manager	188
Accountant I	62
Accountant II	65
Accountant III	71
Accountant IV	70
Accounting Assistant I	74
Accounting Assistant II	69
Accounting Assistant III	59
Accounting Assistant IV	68
Actuary	20
Administrative Assistant	27
Administrative Assistant I	154
Administrative Assistant II	37

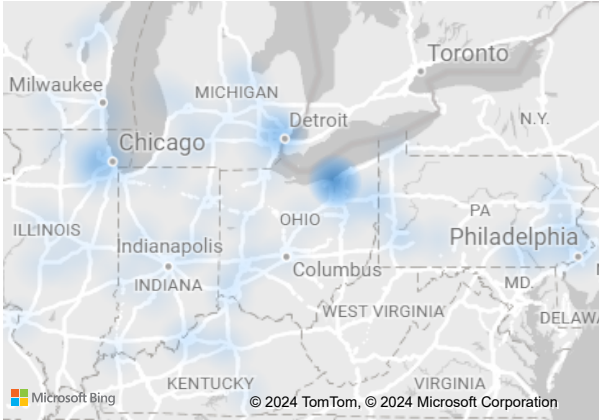
Company Growth (2000-2020)

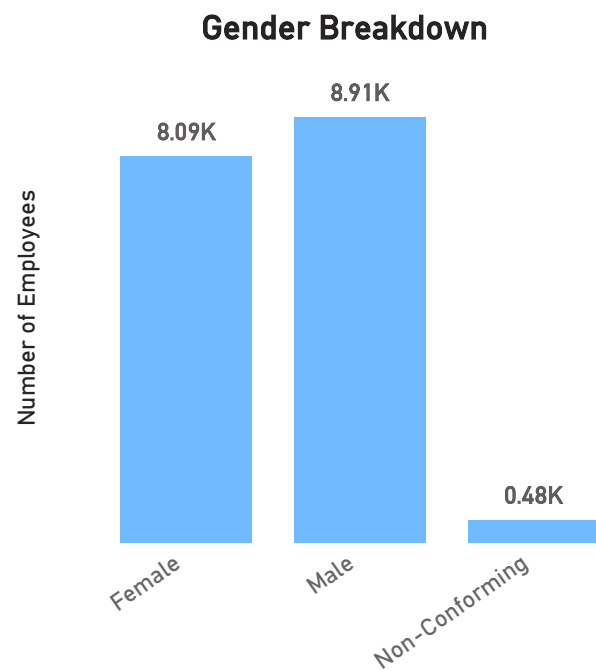


Headquarters vs Remote

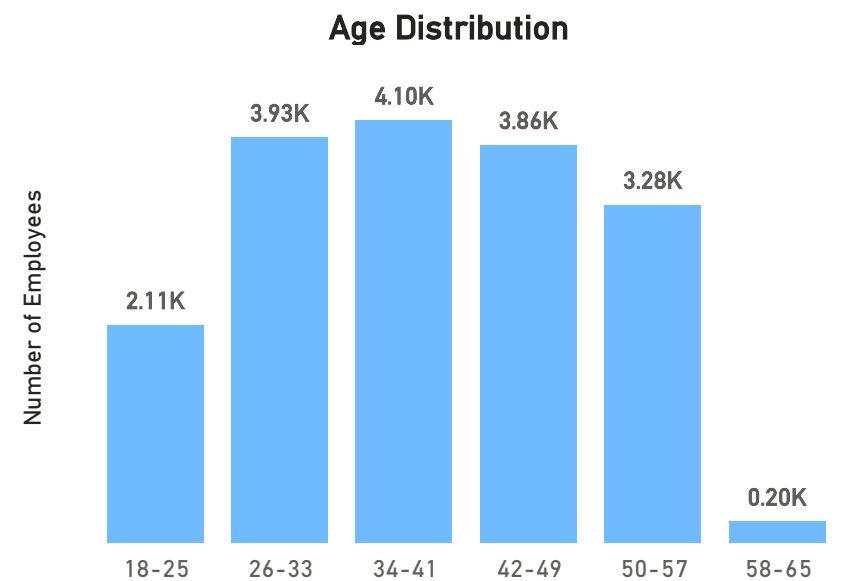


Employee Location





Department	Turnover Rate	Average Tenure (Years)
Auditing	0.18	7.87
Legal	0.14	6.94
Training	0.12	7.35
Research and Development	0.12	7.76
Human Resources	0.12	7.54
Engineering	0.11	7.89
Support	0.11	7.42
Sales	0.11	8.80
Accounting	0.11	7.96
Product Management	0.11	6.77
Services	0.11	7.83
Business Development	0.10	7.57
Marketing	0.09	8.20



Department Breakdown by Gender

Gender ● Female ● Male ● Non-Conforming

