

AI-Powered Portfolio Insights-Tejashwini R

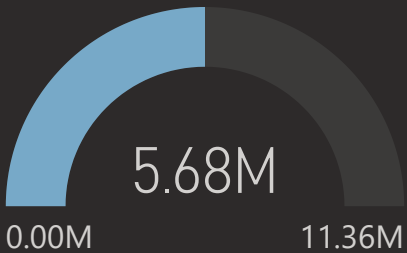
26.61



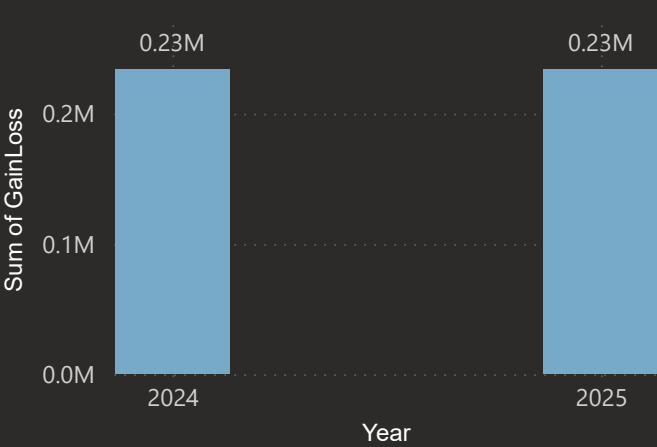
56

Sum of RiskScore

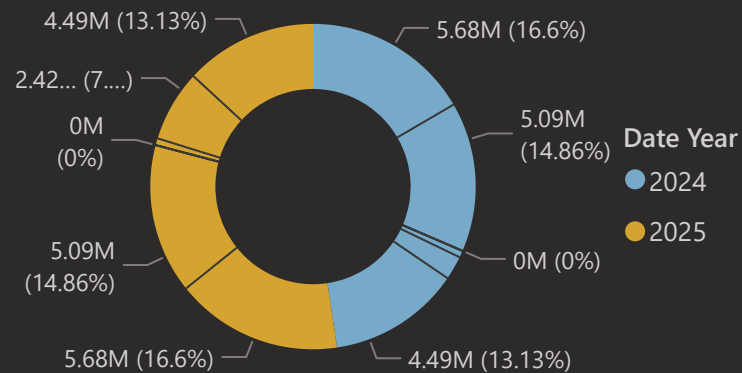
NetInvestment



Sum of GainLoss by Year



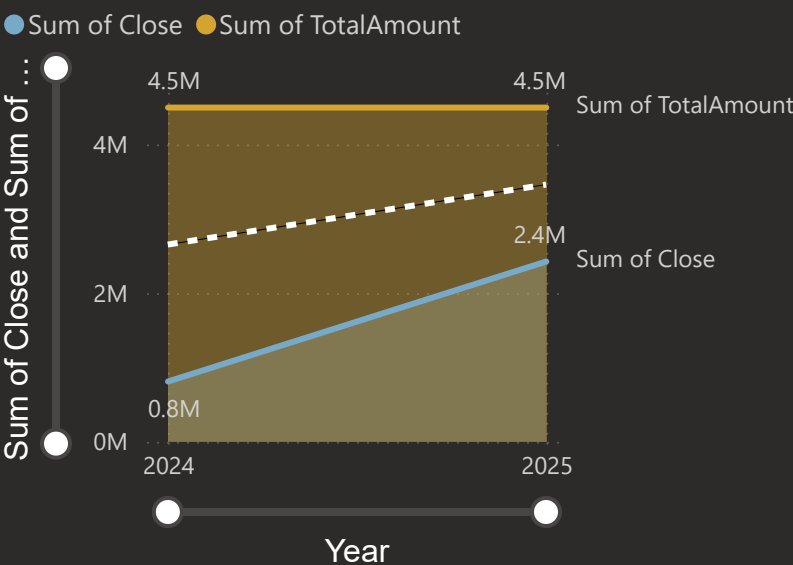
NetInvestment, TotalBuyAmount, TotalSellAmount, Sum of RiskScore, AvgBuyPrice, Sum of GainLoss, , Sum of...



Sector, Date

- ☒ Consumer
- ☒ Energy
- ☒ Finance
- ☒ Industrial
- ☒ Technology

Sum of Close and Sum of TotalAmount by Year



Show me top 3 gainers this year

Showing results for Price histories with price history day = 3 and price history date = this year

Ticker	Volatility_
AAPL	0.00
AMZN	0.00
HDFCBANK.NS	0.00
ICICIBANK.NS	0.00
Total	0.00

20-Sep-2025