

Super Store Sales Dashboard

Sales
2M

Profit
175K

Quantity
22K

Sales
4

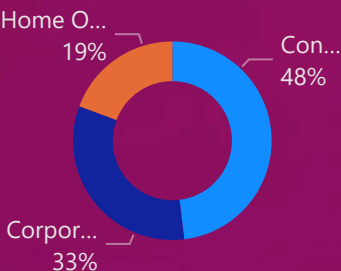
Central

East

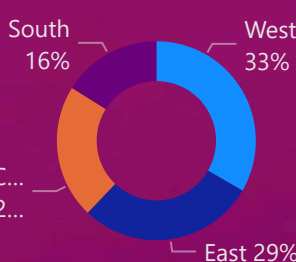
South

West

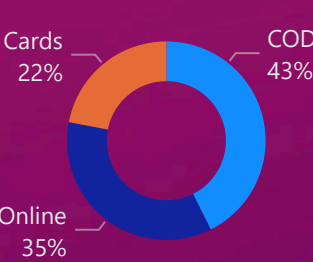
Sum of Sales by Segment



Sum of Sales by Region

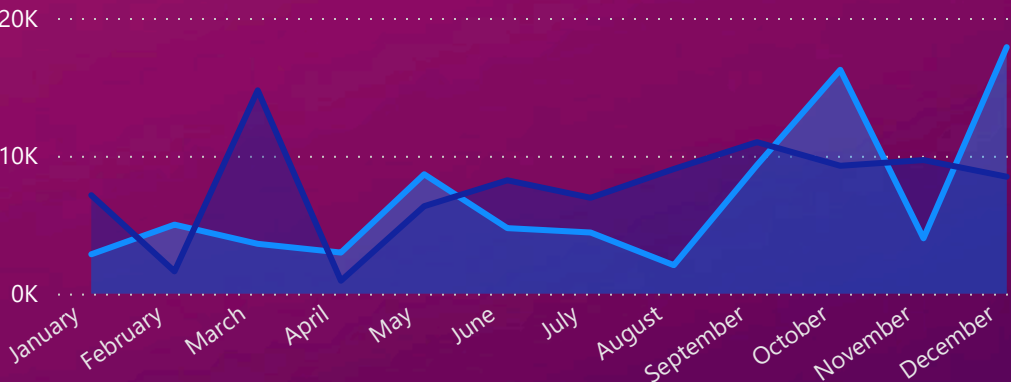


Sum of Sales by Payment Mode




Monthly Profit Of YOY


Year ● 2019 ● 2020



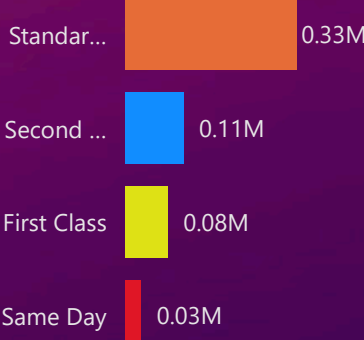
Sales By Category



Sales By Subcategory



Sales By Shipmode



Monthly Sales Of YOY

Year ● 2019 ● 2020

