

**PART 1**

**1996 PRESIDENTIAL ELECTIONS - FINAL RESULTS**

**PROVINCE: 01-CENTRAL**

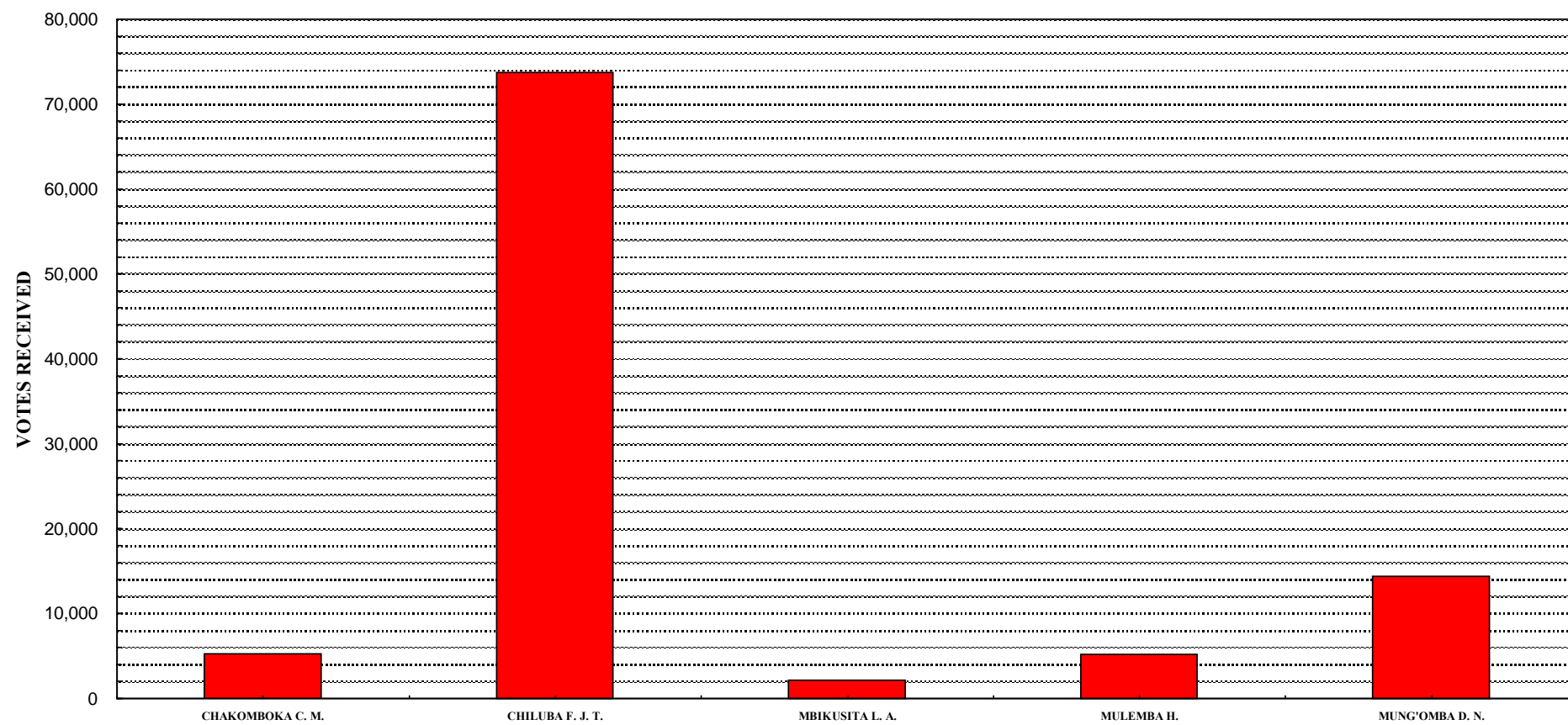
<i>CONSTITUENCY</i>	<i>CANDIDATE</i>	<i>VOTES RECEIVED</i>	<i>% AGAINST VOTES CAST</i>	<i>% AGAINST REGISTERED VOTERS</i>	<i>REJECTED BALLOT PAPERS</i>	<i>% REJECTED BALLOT PAPERS</i>	<i>TOTAL VOTES CAST</i>	<i>TOTAL REGISTERED VOTERS</i>	<i>CONSTITUENCY PERCENTAGE POLL</i>
001 CHISAMBA	CHAKOMBOKA Chama M. (MDP)	453	6.21	2.96					
	CHILUBA Frederick J. T. (MMD)	4,379	60.04	28.64					
	MBIKUSITA Lewanika A. (AZ)	181	2.48	1.18					
	MULEMBA Humphrey (NP)	463	6.35	3.03					
	MUNG'OMBA Dean N. (ZDC)	1,363	18.69	8.91					
		6,839	93.77	44.73	454	6.23	7,293	15,289	47.70
002 KATUBA	CHAKOMBOKA Chama M. (MDP)	166	2.85	1.55					
	CHILUBA Frederick J. T. (MMD)	4,047	69.50	37.78					
	MBIKUSITA Lewanika A. (AZ)	103	1.77	0.96					
	MULEMBA Humphrey (NP)	237	4.07	2.21					
	MUNG'OMBA Dean N. (ZDC)	1,040	17.86	9.71					
		5,593	96.05	52.22	230	3.95	5,823	10,711	54.36
003 KEEMBE	CHAKOMBOKA Chama M. (MDP)	483	5.03	2.43					
	CHILUBA Frederick J. T. (MMD)	6,197	64.53	31.15					
	MBIKUSITA Lewanika A. (AZ)	191	1.99	0.96					
	MULEMBA Humphrey (NP)	765	7.97	3.84					
	MUNG'OMBA Dean N. (ZDC)	1,166	12.14	5.86					
		8,802	91.65	44.24	802	8.35	9,604	19,897	48.27
004 BWACHA	CHAKOMBOKA Chama M. (MDP)	626	5.04	2.84					
	CHILUBA Frederick J. T. (MMD)	9,517	76.67	43.14					
	MBIKUSITA Lewanika A. (AZ)	172	1.39	0.78					
	MULEMBA Humphrey (NP)	378	3.05	1.71					
	MUNG'OMBA Dean N. (ZDC)	1,720	13.86	7.80					
		12,413	100.00	56.26	0	0.00	12,413	22,062	56.26

005 KABWE	CHAKOMBOKA Chama M. (MDP)	1,342	7.11	5.55					
	CHILUBA Frederick J. T. (MMD)	13,370	70.85	55.29					
	MBIKUSITA Lewanika A. (AZ)	382	2.02	1.58					
	MULEMBA Humphrey (NP)	337	1.79	1.39					
	MUNG'OMBA Dean N. (ZDC)	2,565	13.59	10.61					
		17,996	95.37	74.42	874	4.63	18,870	24,182	78.03
006 KAPIRI - MPOSHI	CHAKOMBOKA Chama M. (MDP)	340	4.19	2.05					
	CHILUBA Frederick J. T. (MMD)	5,920	72.96	35.78					
	MBIKUSITA Lewanika A. (AZ)	152	1.87	0.92					
	MULEMBA Humphrey (NP)	490	6.04	2.96					
	MUNG'OMBA Dean N. (ZDC)	769	9.48	4.65					
		7,671	94.54	46.36	443	5.46	8,114	16,547	49.04
007 MKUSHI - NORTH	CHAKOMBOKA Chama M. (MDP)	421	4.90	2.71					
	CHILUBA Frederick J. T. (MMD)	5,990	69.68	38.52					
	MBIKUSITA Lewanika A. (AZ)	148	1.72	0.95					
	MULEMBA Humphrey (NP)	358	4.16	2.30					
	MUNG'OMBA Dean N. (ZDC)	1,240	14.42	7.97					
		8,157	94.88	52.45	440	5.12	8,597	15,552	55.28
008 MKUSHI - SOUTH	CHAKOMBOKA Chama M. (MDP)	447	6.95	3.17					
	CHILUBA Frederick J. T. (MMD)	4,412	68.56	31.25					
	MBIKUSITA Lewanika A. (AZ)	143	2.22	1.01					
	MULEMBA Humphrey (NP)	313	4.86	2.22					
	MUNG'OMBA Dean N. (ZDC)	855	13.29	6.06					
		6,170	95.88	43.70	265	4.12	6,435	14,118	45.58
009 MWEMBESHI	CHAKOMBOKA Chama M. (MDP)	135	2.35	1.48					
	CHILUBA Frederick J. T. (MMD)	4,004	69.61	43.90					
	MBIKUSITA Lewanika A. (AZ)	112	1.95	1.23					
	MULEMBA Humphrey (NP)	195	3.39	2.14					
	MUNG'OMBA Dean N. (ZDC)	951	16.53	10.43					
		5,397	93.83	59.17	355	6.17	5,752	9,121	63.06

010 MUMBWA	CHAKOMBOKA Chama M. (MDP)	256	3.46	1.94					
	CHILUBA Frederick J. T. (MMD)	4,640	62.68	35.11					
	MBIKUSITA Lewanika A. (AZ)	263	3.55	1.99					
	MULEMBA Humphrey (NP)	880	11.89	6.66					
	MUNG'OMBA Dean N. (ZDC)	948	12.81	7.17					
		6,987	94.38	52.86	416	5.62	7,403	13,217	56.01
011 NANGOMA	CHAKOMBOKA Chama M. (MDP)	223	4.35	2.55					
	CHILUBA Frederick J. T. (MMD)	3,762	73.39	43.02					
	MBIKUSITA Lewanika A. (AZ)	161	3.14	1.84					
	MULEMBA Humphrey (NP)	408	7.96	4.67					
	MUNG'OMBA Dean N. (ZDC)	285	5.56	3.26					
		4,839	94.40	55.33	287	5.60	5,126	8,745	58.62
012 CHITAMBO	CHAKOMBOKA Chama M. (MDP)	162	5.69	3.68					
	CHILUBA Frederick J. T. (MMD)	2,037	71.52	46.26					
	MBIKUSITA Lewanika A. (AZ)	54	1.90	1.23					
	MULEMBA Humphrey (NP)	155	5.44	3.52					
	MUNG'OMBA Dean N. (ZDC)	280	9.83	6.36					
		2,688	94.38	61.05	160	5.62	2,848	4,403	64.68
013 MUCHINGA	CHAKOMBOKA Chama M. (MDP)	107	3.69	2.01					
	CHILUBA Frederick J. T. (MMD)	2,219	76.62	41.71					
	MBIKUSITA Lewanika A. (AZ)	33	1.14	0.62					
	MULEMBA Humphrey (NP)	68	2.35	1.28					
	MUNG'OMBA Dean N. (ZDC)	352	12.15	6.62					
		2,779	95.96	52.24	117	4.04	2,896	5,320	54.44
014 SERENJE	CHAKOMBOKA Chama M. (MDP)	130	2.75	1.68					
	CHILUBA Frederick J. T. (MMD)	3,224	68.32	41.58					
	MBIKUSITA Lewanika A. (AZ)	90	1.91	1.16					
	MULEMBA Humphrey (NP)	165	3.50	2.13					
	MUNG'OMBA Dean N. (ZDC)	836	17.72	10.78					
		4,445	94.19	57.33	274	5.81	4,719	7,753	60.87

PROVINCIAL TOTALS	CHAKOMBOKA C. M.	5,291	5.00	2.83					
	CHILUBA F. J. T.	73,718	69.62	39.44					
	MBIKUSITA L. A.	2,185	2.06	1.17					
	MULEMBA H.	5,212	4.92	2.79					
	MUNG'OMBA D. N.	14,370	13.57	7.69					
		100,776	95.17	53.91	5,117	4.83	105,893	186,917	56.65

PROVINCIAL TOTALS - GRAPH



# 1996 PRESIDENTIAL ELECTIONS - FINAL RESULTS

## PROVINCE: 02-COPPERBELT

CONSTITUENCY	CANDIDATE	VOTES RECEIVED	% AGAINST VOTES CAST	% AGAINST REGISTERED VOTERS	REJECTED BALLOT PAPERS	% REJECTED BALLOT PAPERS	TOTAL VOTES CAST	TOTAL REGISTERED VOTERS	CONSTITUENCY PERCENTAGE POLL
015 CHILILABOMBWE	CHAKOMBOKA Chama M. (MDP)	215	1.32	0.98					
	CHILUBA Frederick J. T. (MMD)	13,436	82.53	61.27					
	MBIKUSITA Lewanika A. (AZ)	195	1.20	0.89					
	MULEMBA Humphrey (NP)	595	3.65	2.71					
	MUNG'OMBA Dean N. (ZDC)	1,053	6.47	4.80					
		15,494	95.17	70.66	787	4.83	16,281	21,928	74.25
016 CHINGOLA	CHAKOMBOKA Chama M. (MDP)	360	1.63	1.52					
	CHILUBA Frederick J. T. (MMD)	17,190	78.06	72.51					
	MBIKUSITA Lewanika A. (AZ)	165	0.75	0.70					
	MULEMBA Humphrey (NP)	1,381	6.27	5.83					
	MUNG'OMBA Dean N. (ZDC)	1,806	8.20	7.62					
		20,902	94.91	88.17	1,120	5.09	22,022	23,706	92.90
017 NCHANGA	CHAKOMBOKA Chama M. (MDP)	165	0.89	0.53					
	CHILUBA Frederick J. T. (MMD)	16,547	89.02	53.49					
	MBIKUSITA Lewanika A. (AZ)	107	0.58	0.35					
	MULEMBA Humphrey (NP)	489	2.63	1.58					
	MUNG'OMBA Dean N. (ZDC)	755	4.06	2.44					
		18,063	97.17	58.39	526	2.83	18,589	30,933	60.09
018 KALULUSHI	CHAKOMBOKA Chama M. (MDP)	184	1.24	0.92					
	CHILUBA Frederick J. T. (MMD)	11,914	80.33	59.65					
	MBIKUSITA Lewanika A. (AZ)	182	1.23	0.91					
	MULEMBA Humphrey (NP)	863	5.82	4.32					
	MUNG'OMBA Dean N. (ZDC)	1,104	7.44	5.53					
		14,247	96.06	71.33	584	3.94	14,831	19,972	74.26

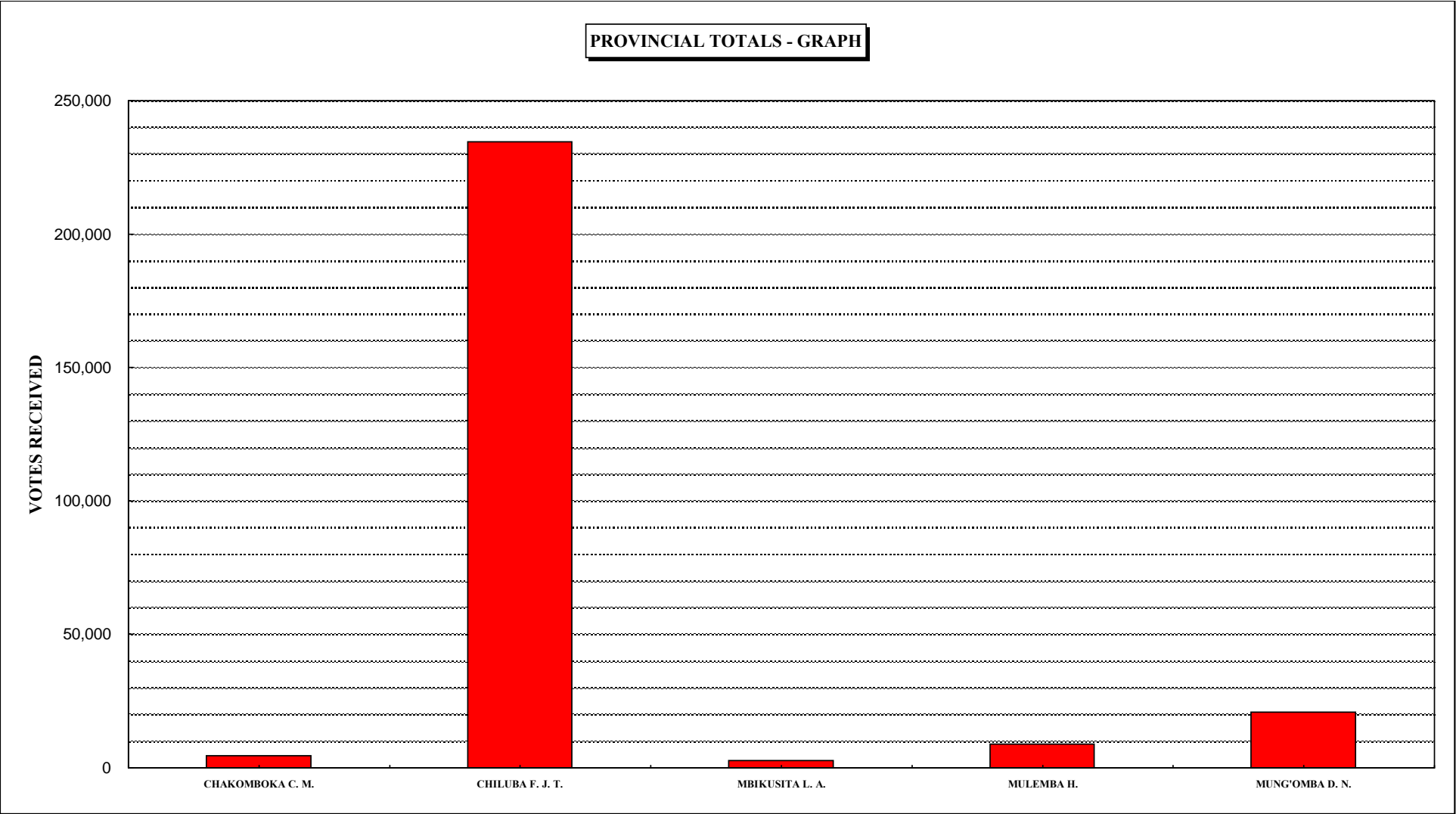
019 CHIMWEMWE	CHAKOMBOKA Chama M. (MDP)	381	2.42	1.80					
	CHILUBA Frederick J. T. (MMD)	12,650	80.29	59.70					
	MBIKUSITA Lewanika A. (AZ)	91	0.58	0.43					
	MULEMBA Humphrey (NP)	453	2.88	2.14					
	MUNG'OMBA Dean N. (ZDC)	1,019	6.47	4.81					
		14,594	92.63	68.88	1,161	7.37	15,755	21,188	74.36
020 KAMFinsa	CHAKOMBOKA Chama M. (MDP)	223	2.06	1.40					
	CHILUBA Frederick J. T. (MMD)	8,494	78.43	53.28					
	MBIKUSITA Lewanika A. (AZ)	101	0.93	0.63					
	MULEMBA Humphrey (NP)	350	3.23	2.20					
	MUNG'OMBA Dean N. (ZDC)	1,092	10.08	6.85					
		10,260	94.74	64.35	570	5.26	10,830	15,943	67.93
021 KWACHA	CHAKOMBOKA Chama M. (MDP)	273	1.54	1.11					
	CHILUBA Frederick J. T. (MMD)	14,127	79.88	57.66					
	MBIKUSITA Lewanika A. (AZ)	154	0.87	0.63					
	MULEMBA Humphrey (NP)	726	4.11	2.96					
	MUNG'OMBA Dean N. (ZDC)	1,378	7.79	5.62					
		16,658	94.19	67.99	1,027	5.81	17,685	24,501	72.18
022 NKANA	CHAKOMBOKA Chama M. (MDP)	95	0.69	0.52					
	CHILUBA Frederick J. T. (MMD)	11,926	86.23	65.84					
	MBIKUSITA Lewanika A. (AZ)	126	0.91	0.70					
	MULEMBA Humphrey (NP)	189	1.37	1.04					
	MUNG'OMBA Dean N. (ZDC)	1,126	8.14	6.22					
		13,462	97.34	74.32	368	2.66	13,830	18,113	76.35
023 WUSAKILE	CHAKOMBOKA Chama M. (MDP)	103	0.74	0.56					
	CHILUBA Frederick J. T. (MMD)	12,123	87.30	65.79					
	MBIKUSITA Lewanika A. (AZ)	104	0.75	0.56					
	MULEMBA Humphrey (NP)	184	1.33	1.00					
	MUNG'OMBA Dean N. (ZDC)	968	6.97	5.25					
		13,482	97.09	73.16	404	2.91	13,886	18,427	75.36

024 LUANSHYA	CHAKOMBOKA Chama M. (MDP)	268	1.79	1.19					
	CHILUBA Frederick J. T. (MMD)	12,428	82.84	55.34					
	MBIKUSITA Lewanika A. (AZ)	156	1.04	0.69					
	MULEMBA Humphrey (NP)	344	2.29	1.53					
	MUNG'OMBA Dean N. (ZDC)	1,063	7.09	4.73					
		14,259	95.05	63.49	743	4.95	15,002	22,459	66.80
025 ROAN	CHAKOMBOKA Chama M. (MDP)	131	1.01	0.89					
	CHILUBA Frederick J. T. (MMD)	11,771	90.41	80.20					
	MBIKUSITA Lewanika A. (AZ)	70	0.54	0.48					
	MULEMBA Humphrey (NP)	93	0.71	0.63					
	MUNG'OMBA Dean N. (ZDC)	672	5.16	4.58					
		12,737	97.83	86.78	283	2.17	13,020	14,677	88.71
026 KANKOYO	CHAKOMBOKA Chama M. (MDP)	97	1.05	0.77					
	CHILUBA Frederick J. T. (MMD)	8,054	87.00	63.87					
	MBIKUSITA Lewanika A. (AZ)	45	0.49	0.36					
	MULEMBA Humphrey (NP)	301	3.25	2.39					
	MUNG'OMBA Dean N. (ZDC)	454	4.90	3.60					
		8,951	96.69	70.98	306	3.31	9,257	12,610	73.41
027 KANTANSHI	CHAKOMBOKA Chama M. (MDP)	130	1.07	0.73					
	CHILUBA Frederick J. T. (MMD)	10,907	89.41	61.38					
	MBIKUSITA Lewanika A. (AZ)	90	0.74	0.51					
	MULEMBA Humphrey (NP)	131	1.07	0.74					
	MUNG'OMBA Dean N. (ZDC)	493	4.04	2.77					
		11,751	96.33	66.13	448	3.67	12,199	17,769	68.65
028 MUFULIRA	CHAKOMBOKA Chama M. (MDP)	281	2.40	1.74					
	CHILUBA Frederick J. T. (MMD)	9,136	77.88	56.54					
	MBIKUSITA Lewanika A. (AZ)	131	1.12	0.81					
	MULEMBA Humphrey (NP)	284	2.42	1.76					
	MUNG'OMBA Dean N. (ZDC)	931	7.94	5.76					
		10,763	91.75	66.61	968	8.25	11,731	16,158	72.60



029 KAFULAFUTA	CHAKOMBOKA Chama M. (MDP)	132	3.81	2.62					
	CHILUBA Frederick J. T. (MMD)	2,172	62.68	43.04					
	MBIKUSITA Lewanika A. (AZ)	74	2.14	1.47					
	MULEMBA Humphrey (NP)	194	5.60	3.84					
	MUNG'OMBA Dean N. (ZDC)	607	17.52	12.03					
		3,179	91.75	63.00	286	8.25	3,465	5,046	68.67
030 LUFWANYAMA	CHAKOMBOKA Chama M. (MDP)	165	2.21	1.25					
	CHILUBA Frederick J. T. (MMD)	5,739	77.03	43.59					
	MBIKUSITA Lewanika A. (AZ)	80	1.07	0.61					
	MULEMBA Humphrey (NP)	497	6.67	3.77					
	MUNG'OMBA Dean N. (ZDC)	531	7.13	4.03					
		7,012	94.12	53.26	438	5.88	7,450	13,166	56.59
031 MASAITI	CHAKOMBOKA Chama M. (MDP)	86	1.59	0.91					
	CHILUBA Frederick J. T. (MMD)	4,413	81.41	46.56					
	MBIKUSITA Lewanika A. (AZ)	55	1.01	0.58					
	MULEMBA Humphrey (NP)	168	3.10	1.77					
	MUNG'OMBA Dean N. (ZDC)	508	9.37	5.36					
		5,230	96.48	55.18	191	3.52	5,421	9,478	57.20
032 MPONGWE	CHAKOMBOKA Chama M. (MDP)	165	3.73	1.93					
	CHILUBA Frederick J. T. (MMD)	3,420	77.29	39.91					
	MBIKUSITA Lewanika A. (AZ)	53	1.20	0.62					
	MULEMBA Humphrey (NP)	205	4.63	2.39					
	MUNG'OMBA Dean N. (ZDC)	432	9.76	5.04					
		4,275	96.61	49.89	150	3.39	4,425	8,569	51.64
033 BWANA MKUBWA	CHAKOMBOKA Chama M. (MDP)	583	3.69	2.60					
	CHILUBA Frederick J. T. (MMD)	12,421	78.71	55.50					
	MBIKUSITA Lewanika A. (AZ)	241	1.53	1.08					
	MULEMBA Humphrey (NP)	406	2.57	1.81					
	MUNG'OMBA Dean N. (ZDC)	1,334	8.45	5.96					
		14,985	94.96	66.95	796	5.04	15,781	22,381	70.51

034 CHIFUBU	CHAKOMBOKA Chama M. (MDP)	206	1.66	1.26					
	CHILUBA Frederick J. T. (MMD)	9,633	77.49	59.01					
	MBIKUSITA Lewanika A. (AZ)	124	1.00	0.76					
	MULEMBA Humphrey (NP)	366	2.94	2.24					
	MUNG'OMBA Dean N. (ZDC)	1,018	8.19	6.24					
		11,347	91.28	69.51	1,084	8.72	12,431	16,325	76.15
035 KABUSHI	CHAKOMBOKA Chama M. (MDP)	131	0.85	0.58					
	CHILUBA Frederick J. T. (MMD)	12,712	82.41	56.73					
	MBIKUSITA Lewanika A. (AZ)	83	0.54	0.37					
	MULEMBA Humphrey (NP)	312	2.02	1.39					
	MUNG'OMBA Dean N. (ZDC)	888	5.76	3.96					
		14,126	91.58	63.04	1,299	8.42	15,425	22,408	68.84
036 NDOLA	CHAKOMBOKA Chama M. (MDP)	227	1.34	0.89					
	CHILUBA Frederick J. T. (MMD)	13,367	78.81	52.39					
	MBIKUSITA Lewanika A. (AZ)	209	1.23	0.82					
	MULEMBA Humphrey (NP)	416	2.45	1.63					
	MUNG'OMBA Dean N. (ZDC)	1,668	9.83	6.54					
		15,887	93.67	62.26	1,073	6.33	16,960	25,516	66.47
PROVINCIAL TOTALS	CHAKOMBOKA C. M.	4,601	1.61	1.15					
	CHILUBA F. J. T.	234,580	81.94	58.46					
	MBIKUSITA L. A.	2,636	0.92	0.66					
	MULEMBA H.	8,947	3.13	2.23					
	MUNG'OMBA D. N.	20,900	7.30	5.21					
		271,664	94.90	67.70	14,612	5.10	286,276	401,273	71.34



# 1996 PRESIDENTIAL ELECTIONS - FINAL RESULTS

## PROVINCE: 03-EASTERN

CONSTITUENCY	CANDIDATE	VOTES RECEIVED	% AGAINST VOTES CAST	% AGAINST REGISTERED VOTERS	REJECTED BALLOT PAPERS	% REJECTED BALLOT PAPERS	TOTAL VOTES CAST	TOTAL REGISTERED VOTERS	CONSTITUENCY PERCENTAGE POLL
037 CHADIZA	CHAKOMBOKA Chama M. (MDP)	213	5.72	1.44					
	CHILUBA Frederick J. T. (MMD)	2,488	66.86	16.82					
	MBIKUSITA Lewanika A. (AZ)	71	1.91	0.48					
	MULEMBA Humphrey (NP)	221	5.94	1.49					
	MUNG'OMBA Dean N. (ZDC)	515	13.84	3.48					
		3,508	94.28	23.72	213	5.72	3,721	14,789	25.16
038 VUBWI	CHAKOMBOKA Chama M. (MDP)	117	8.45	1.30					
	CHILUBA Frederick J. T. (MMD)	927	66.98	10.31					
	MBIKUSITA Lewanika A. (AZ)	48	3.47	0.53					
	MULEMBA Humphrey (NP)	94	6.79	1.05					
	MUNG'OMBA Dean N. (ZDC)	130	9.39	1.45					
		1,316	95.09	14.64	68	4.91	1,384	8,992	15.39
039 CHAMA NORTH	CHAKOMBOKA Chama M. (MDP)	138	3.19	1.34					
	CHILUBA Frederick J. T. (MMD)	2,710	62.57	26.25					
	MBIKUSITA Lewanika A. (AZ)	75	1.73	0.73					
	MULEMBA Humphrey (NP)	165	3.81	1.60					
	MUNG'OMBA Dean N. (ZDC)	985	22.74	9.54					
		4,073	94.04	39.46	258	5.96	4,331	10,322	41.96
040 CHAMA SOUTH	CHAKOMBOKA Chama M. (MDP)	134	2.72	1.43					
	CHILUBA Frederick J. T. (MMD)	3,898	79.07	41.72					
	MBIKUSITA Lewanika A. (AZ)	70	1.42	0.75					
	MULEMBA Humphrey (NP)	107	2.17	1.15					
	MUNG'OMBA Dean N. (ZDC)	508	10.30	5.44					
		4,717	95.68	50.48	213	4.32	4,930	9,344	52.76

<b>041 CHIPANGALI</b>	CHAKOMBOKA Chama M. (MDP)	302	5.02	1.66					
	CHILUBA Frederick J. T. (MMD)	3,221	53.58	17.67					
	MBIKUSITA Lewanika A. (AZ)	173	2.88	0.95					
	MULEMBA Humphrey (NP)	361	6.00	1.98					
	MUNG'OMBA Dean N. (ZDC)	1,664	27.68	9.13					
		5,721	95.16	31.39	291	4.84	6,012	18,224	32.99
<b>042 CHIPATA</b>	CHAKOMBOKA Chama M. (MDP)	214	1.87	1.37					
	CHILUBA Frederick J. T. (MMD)	7,720	67.50	49.39					
	MBIKUSITA Lewanika A. (AZ)	465	4.07	2.98					
	MULEMBA Humphrey (NP)	368	3.22	2.35					
	MUNG'OMBA Dean N. (ZDC)	2,169	18.96	13.88					
		10,936	95.62	69.97	501	4.38	11,437	15,630	73.17
<b>043 KASENENGWA</b>	CHAKOMBOKA Chama M. (MDP)	633	6.83	3.13					
	CHILUBA Frederick J. T. (MMD)	5,119	55.24	25.34					
	MBIKUSITA Lewanika A. (AZ)	421	4.54	2.08					
	MULEMBA Humphrey (NP)	833	8.99	4.12					
	MUNG'OMBA Dean N. (ZDC)	1,520	16.40	7.52					
		8,526	92.00	42.21	741	8.00	9,267	20,200	45.88
<b>044 LUANGENI</b>	CHAKOMBOKA Chama M. (MDP)	842	8.87	2.92					
	CHILUBA Frederick J. T. (MMD)	4,132	43.52	14.33					
	MBIKUSITA Lewanika A. (AZ)	324	3.41	1.12					
	MULEMBA Humphrey (NP)	750	7.90	2.60					
	MUNG'OMBA Dean N. (ZDC)	2,672	28.14	9.27					
		8,720	91.84	30.25	775	8.16	9,495	28,830	32.93
<b>045 MILANZI</b>	CHAKOMBOKA Chama M. (MDP)	357	8.45	2.54					
	CHILUBA Frederick J. T. (MMD)	2,132	50.47	15.19					
	MBIKUSITA Lewanika A. (AZ)	172	4.07	1.23					
	MULEMBA Humphrey (NP)	357	8.45	2.54					
	MUNG'OMBA Dean N. (ZDC)	909	21.52	6.48					
		3,927	92.97	27.98	297	7.03	4,224	14,036	30.09

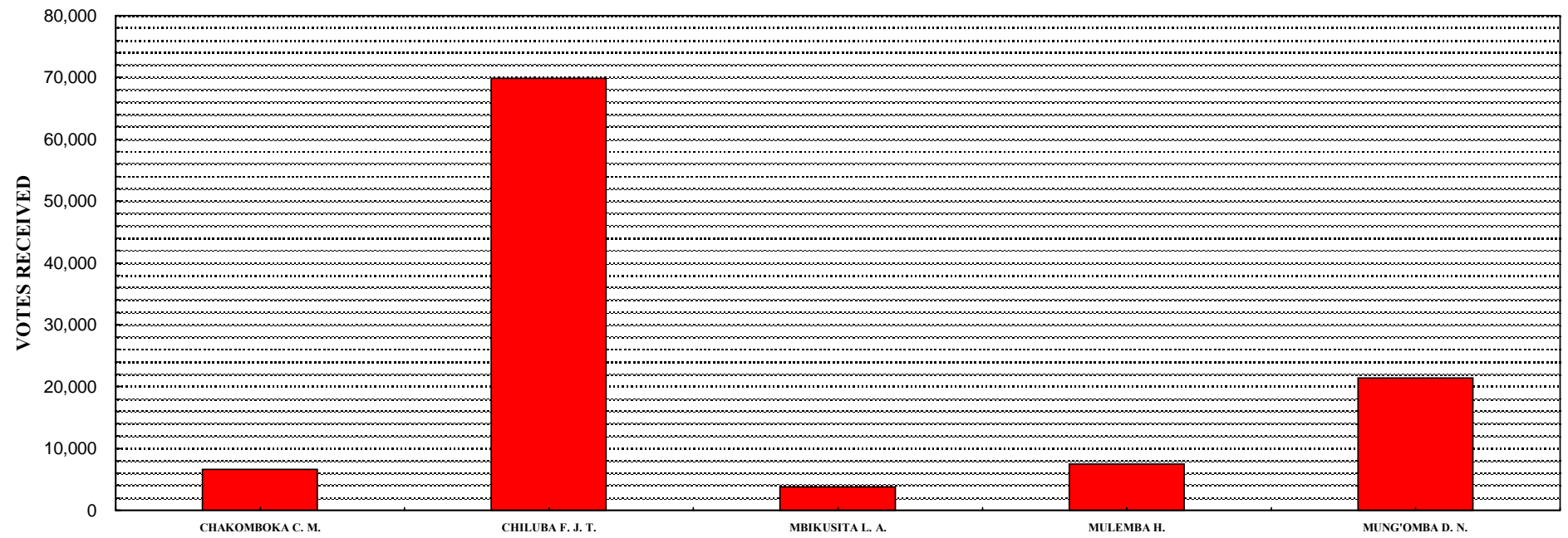
046 MKAIKA	CHAKOMBOKA Chama M. (MDP)	442	6.29	2.56					
	CHILUBA Frederick J. T. (MMD)	3,649	51.97	21.12					
	MBIKUSITA Lewanika A. (AZ)	448	6.38	2.59					
	MULEMBA Humphrey (NP)	251	3.57	1.45					
	MUNG'OMBA Dean N. (ZDC)	1,768	25.18	10.23					
		6,558	93.39	37.96	464	6.61	7,022	17,277	40.64
047 SINDA	CHAKOMBOKA Chama M. (MDP)	682	9.79	4.03					
	CHILUBA Frederick J. T. (MMD)	2,951	42.38	17.46					
	MBIKUSITA Lewanika A. (AZ)	353	5.07	2.09					
	MULEMBA Humphrey (NP)	504	7.24	2.98					
	MUNG'OMBA Dean N. (ZDC)	2,063	29.62	12.20					
		6,553	94.10	38.77	411	5.90	6,964	16,903	41.20
048 CHASEFU	CHAKOMBOKA Chama M. (MDP)	183	3.05	1.15					
	CHILUBA Frederick J. T. (MMD)	4,183	69.71	26.37					
	MBIKUSITA Lewanika A. (AZ)	97	1.62	0.61					
	MULEMBA Humphrey (NP)	189	3.15	1.19					
	MUNG'OMBA Dean N. (ZDC)	1,054	17.56	6.64					
		5,706	95.08	35.97	295	4.92	6,001	15,862	37.83
049 LUMEZI	CHAKOMBOKA Chama M. (MDP)	182	2.86	1.09					
	CHILUBA Frederick J. T. (MMD)	4,810	75.56	28.69					
	MBIKUSITA Lewanika A. (AZ)	135	2.12	0.81					
	MULEMBA Humphrey (NP)	402	6.31	2.40					
	MUNG'OMBA Dean N. (ZDC)	670	10.52	4.00					
		6,199	97.38	36.97	167	2.62	6,366	16,766	37.97
050 LUNDAZI	CHAKOMBOKA Chama M. (MDP)	209	2.97	0.81					
	CHILUBA Frederick J. T. (MMD)	5,030	71.40	19.56					
	MBIKUSITA Lewanika A. (AZ)	138	1.96	0.54					
	MULEMBA Humphrey (NP)	232	3.29	0.90					
	MUNG'OMBA Dean N. (ZDC)	1,173	16.65	4.56					
		6,782	96.27	26.38	263	3.73	7,045	25,712	27.40

051 MALAMBO	CHAKOMBOKA Chama M. (MDP)	242	7.01	2.32					
	CHILUBA Frederick J. T. (MMD)	2,338	67.77	22.39					
	MBIKUSITA Lewanika A. (AZ)	55	1.59	0.53					
	MULEMBA Humphrey (NP)	139	4.03	1.33					
	MUNG'OMBA Dean N. (ZDC)	484	14.03	4.63					
		3,258	94.43	31.19	192	5.57	3,450	10,444	33.03
052 NYIMBA	CHAKOMBOKA Chama M. (MDP)	448	10.11	2.97					
	CHILUBA Frederick J. T. (MMD)	2,534	57.20	16.81					
	MBIKUSITA Lewanika A. (AZ)	139	3.14	0.92					
	MULEMBA Humphrey (NP)	457	10.32	3.03					
	MUNG'OMBA Dean N. (ZDC)	569	12.84	3.77					
		4,147	93.61	27.50	283	6.39	4,430	15,078	29.38
053 KAPOCHE	CHAKOMBOKA Chama M. (MDP)	706	10.23	3.45					
	CHILUBA Frederick J. T. (MMD)	3,207	46.46	15.68					
	MBIKUSITA Lewanika A. (AZ)	307	4.45	1.50					
	MULEMBA Humphrey (NP)	980	14.20	4.79					
	MUNG'OMBA Dean N. (ZDC)	1,194	17.30	5.84					
		6,394	92.63	31.27	509	7.37	6,903	20,450	33.76
054 MSANZALA	CHAKOMBOKA Chama M. (MDP)	148	3.04	1.24					
	CHILUBA Frederick J. T. (MMD)	3,632	74.52	30.32					
	MBIKUSITA Lewanika A. (AZ)	77	1.58	0.64					
	MULEMBA Humphrey (NP)	256	5.25	2.14					
	MUNG'OMBA Dean N. (ZDC)	394	8.08	3.29					
		4,507	92.47	37.62	367	7.53	4,874	11,980	40.68
055 PETAUKE	CHAKOMBOKA Chama M. (MDP)	424	5.24	1.80					
	CHILUBA Frederick J. T. (MMD)	5,216	64.46	22.15					
	MBIKUSITA Lewanika A. (AZ)	220	2.72	0.93					
	MULEMBA Humphrey (NP)	811	10.02	3.44					
	MUNG'OMBA Dean N. (ZDC)	923	11.41	3.92					
		7,594	93.85	32.24	498	6.15	8,092	23,551	34.36

PROVINCIAL TOTALS	CHAKOMBOKA C. M.	6,616	5.71	2.10					
	CHILUBA F. J. T.	69,897	60.28	22.23					
	MBIKUSITA L. A.	3,788	3.27	1.20					
	MULEMBA H.	7,477	6.45	2.38					
	MUNG'OMBA D. N.	21,364	18.43	6.80					
		109,142	94.13	34.72	6,806	5.87	115,948	314,390	36.88



PROVINCIAL TOTALS - GRAPH



# 1996 PRESIDENTIAL ELECTIONS - FINAL RESULTS

## PROVINCE: 04-LUAPULA

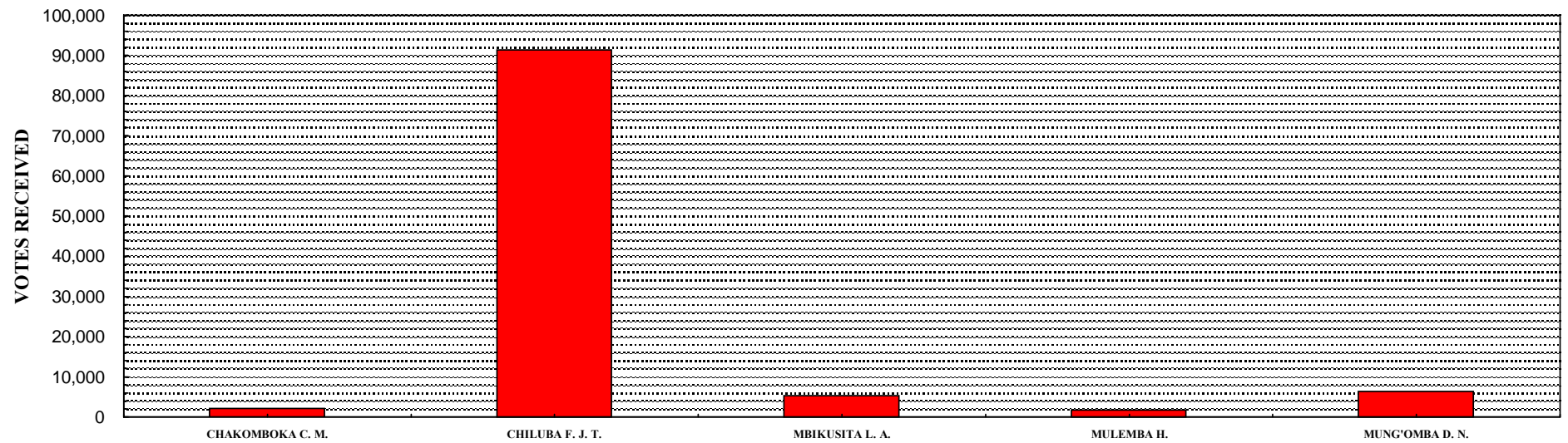
CONSTITUENCY	CANDIDATE	VOTES RECEIVED	% AGAINST VOTES CAST	% AGAINST REGISTERED VOTERS	REJECTED BALLOT PAPERS	% REJECTED BALLOT PAPERS	TOTAL VOTES CAST	TOTAL REGISTERED VOTERS	CONSTITUENCY PERCENTAGE POLL
056 KAWAMBWA	CHAKOMBOKA Chama M. (MDP)	63	1.03	0.70					
	CHILUBA Frederick J. T. (MMD)	5,032	82.65	55.90					
	MBIKUSITA Lewanika A. (AZ)	20	0.33	0.22					
	MULEMBA Humphrey (NP)	36	0.59	0.40					
	MUNG'OMBA Dean N. (ZDC)	718	11.79	7.98					
		5,869	96.40	65.20	219	3.60	6,088	9,002	67.63
057 MWANSABOMBWE	CHAKOMBOKA Chama M. (MDP)	140	2.20	1.28					
	CHILUBA Frederick J. T. (MMD)	5,186	81.50	47.60					
	MBIKUSITA Lewanika A. (AZ)	25	0.39	0.23					
	MULEMBA Humphrey (NP)	82	1.29	0.75					
	MUNG'OMBA Dean N. (ZDC)	657	10.33	6.03					
		6,090	95.71	55.89	273	4.29	6,363	10,896	58.40
058 PAMBASHE	CHAKOMBOKA Chama M. (MDP)	99	1.68	1.07					
	CHILUBA Frederick J. T. (MMD)	5,305	90.08	57.49					
	MBIKUSITA Lewanika A. (AZ)	22	0.37	0.24					
	MULEMBA Humphrey (NP)	36	0.61	0.39					
	MUNG'OMBA Dean N. (ZDC)	281	4.77	3.05					
		5,743	97.52	62.23	146	2.48	5,889	9,228	63.82
059 BAHATI	CHAKOMBOKA Chama M. (MDP)	159	1.90	1.29					
	CHILUBA Frederick J. T. (MMD)	6,775	80.87	54.99					
	MBIKUSITA Lewanika A. (AZ)	48	0.57	0.39					
	MULEMBA Humphrey (NP)	264	3.15	2.14					
	MUNG'OMBA Dean N. (ZDC)	798	9.52	6.48					
		8,044	96.01	65.29	334	3.99	8,378	12,320	68.00

060 CHEMBE	CHAKOMBOKA Chama M. (MDP)	252	4.27	2.48					
	CHILUBA Frederick J. T. (MMD)	4,998	84.77	49.27					
	MBIKUSITA Lewanika A. (AZ)	53	0.90	0.52					
	MULEMBA Humphrey (NP)	85	1.44	0.84					
	MUNG'OMBA Dean N. (ZDC)	212	3.60	2.09					
		5,600	94.98	55.20	296	5.02	5,896	10,145	58.12
061 MANSA	CHAKOMBOKA Chama M. (MDP)	188	1.53	1.02					
	CHILUBA Frederick J. T. (MMD)	10,433	84.67	56.64					
	MBIKUSITA Lewanika A. (AZ)	69	0.56	0.37					
	MULEMBA Humphrey (NP)	146	1.18	0.79					
	MUNG'OMBA Dean N. (ZDC)	975	7.91	5.29					
		11,811	95.85	64.12	511	4.15	12,322	18,420	66.89
062 CHIPILI	CHAKOMBOKA Chama M. (MDP)	0	0.00	0.00					
	CHILUBA Frederick J. T. (MMD)	3,371	83.73	44.73					
	MBIKUSITA Lewanika A. (AZ)	138	3.43	1.83					
	MULEMBA Humphrey (NP)	67	1.66	0.89					
	MUNG'OMBA Dean N. (ZDC)	293	7.28	3.89					
		3,869	96.10	51.34	157	3.90	4,026	7,536	53.42
063 MAMBILIMA	CHAKOMBOKA Chama M. (MDP)	114	2.04	1.12					
	CHILUBA Frederick J. T. (MMD)	4,968	89.02	48.72					
	MBIKUSITA Lewanika A. (AZ)	29	0.52	0.28					
	MULEMBA Humphrey (NP)	49	0.88	0.48					
	MUNG'OMBA Dean N. (ZDC)	421	7.54	4.13					
		5,581	100.00	54.73	0	0.00	5,581	10,197	54.73
064 MWENSE	CHAKOMBOKA Chama M. (MDP)	146	1.67	1.10					
	CHILUBA Frederick J. T. (MMD)	7,746	88.56	58.33					
	MBIKUSITA Lewanika A. (AZ)	107	1.22	0.81					
	MULEMBA Humphrey (NP)	147	1.68	1.11					
	MUNG'OMBA Dean N. (ZDC)	308	3.52	2.32					
		8,454	96.65	63.66	293	3.35	8,747	13,279	65.87

065 CHIENGE	CHAKOMBOKA Chama M. (MDP)	169	1.16	0.97					
	CHILUBA Frederick J. T. (MMD)	9,544	65.66	54.67					
	MBIKUSITA Lewanika A. (AZ)	4,480	30.82	25.66					
	MULEMBA Humphrey (NP)	80	0.55	0.46					
	MUNG'OMBA Dean N. (ZDC)	263	1.81	1.51					
		14,536	100.00	83.26	0	0.00	14,536	17,458	83.26
066 NCHELENGE	CHAKOMBOKA Chama M. (MDP)	272	2.76	1.67					
	CHILUBA Frederick J. T. (MMD)	8,599	87.38	52.78					
	MBIKUSITA Lewanika A. (AZ)	54	0.55	0.33					
	MULEMBA Humphrey (NP)	119	1.21	0.73					
	MUNG'OMBA Dean N. (ZDC)	370	3.76	2.27					
		9,414	95.66	57.78	427	4.34	9,841	16,292	60.40
067 BANGWEULU	CHAKOMBOKA Chama M. (MDP)	318	3.22	2.01					
	CHILUBA Frederick J. T. (MMD)	7,726	78.14	48.79					
	MBIKUSITA Lewanika A. (AZ)	102	1.03	0.64					
	MULEMBA Humphrey (NP)	432	4.37	2.73					
	MUNG'OMBA Dean N. (ZDC)	617	6.24	3.90					
		9,195	93.00	58.07	692	7.00	9,887	15,835	62.44
068 CHIFUNABULI	CHAKOMBOKA Chama M. (MDP)	180	1.75	1.19					
	CHILUBA Frederick J. T. (MMD)	8,999	87.33	59.55					
	MBIKUSITA Lewanika A. (AZ)	111	1.08	0.73					
	MULEMBA Humphrey (NP)	212	2.06	1.40					
	MUNG'OMBA Dean N. (ZDC)	451	4.38	2.98					
		9,953	96.58	65.87	352	3.42	10,305	15,111	68.20
069 LUAPULA	CHAKOMBOKA Chama M. (MDP)	53	1.75	1.07					
	CHILUBA Frederick J. T. (MMD)	2,732	90.17	55.01					
	MBIKUSITA Lewanika A. (AZ)	14	0.46	0.28					
	MULEMBA Humphrey (NP)	31	1.02	0.62					
	MUNG'OMBA Dean N. (ZDC)	33	1.09	0.66					
		2,863	94.49	57.65	167	5.51	3,030	4,966	61.01

PROVINCIAL TOTALS	CHAKOMBOKA C. M.	2,153	1.94	1.26					
	CHILUBA F. J. T.	91,414	82.44	53.56					
	MBIKUSITA L. A.	5,272	4.75	3.09					
	MULEMBA H.	1,786	1.61	1.05					
	MUNG'OMBA D. N.	6,397	5.77	3.75					
		107,022	96.51	62.70	3,867	3.49	110,889	170,685	64.97

PROVINCIAL TOTALS - GRAPH



# 1996 PRESIDENTIAL ELECTIONS - FINAL RESULTS

## PROVINCE: 05-LUSAKA

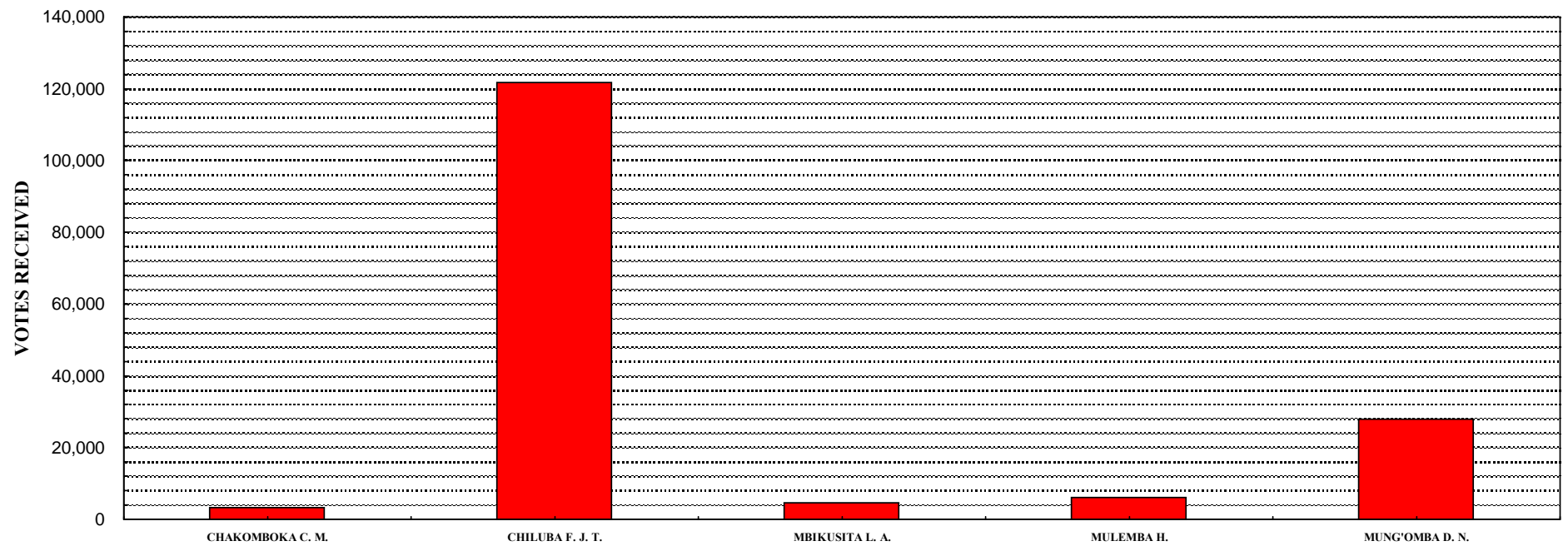
CONSTITUENCY	CANDIDATE	VOTES RECEIVED	% AGAINST VOTES CAST	% AGAINST REGISTERED VOTERS	REJECTED BALLOT PAPERS	% REJECTED BALLOT PAPERS	TOTAL VOTES CAST	TOTAL REGISTERED VOTERS	CONSTITUENCY PERCENTAGE POLL
070 KAFUE	CHAKOMBOKA Chama M. (MDP)	363	2.71	1.62					
	CHILUBA Frederick J. T. (MMD)	9,751	72.87	43.49					
	MBIKUSITA Lewanika A. (AZ)	322	2.41	1.44					
	MULEMBA Humphrey (NP)	554	4.14	2.47					
	MUNG'OMBA Dean N. (ZDC)	1,813	13.55	8.09					
		12,803	95.68	57.11	578	4.32	13,381	22,419	59.69
071 FEIRA	CHAKOMBOKA Chama M. (MDP)	76	2.50	1.24					
	CHILUBA Frederick J. T. (MMD)	1,934	63.70	31.43					
	MBIKUSITA Lewanika A. (AZ)	37	1.22	0.60					
	MULEMBA Humphrey (NP)	266	8.76	4.32					
	MUNG'OMBA Dean N. (ZDC)	544	17.92	8.84					
		2,857	94.10	46.43	179	5.90	3,036	6,153	49.34
072 CHILANGA	CHAKOMBOKA Chama M. (MDP)	195	2.89	1.49					
	CHILUBA Frederick J. T. (MMD)	4,269	63.27	32.54					
	MBIKUSITA Lewanika A. (AZ)	207	3.07	1.58					
	MULEMBA Humphrey (NP)	182	2.70	1.39					
	MUNG'OMBA Dean N. (ZDC)	1,894	28.07	14.44					
		6,747	100.00	51.43	0	0.00	6,747	13,118	51.43
073 CHONGWE	CHAKOMBOKA Chama M. (MDP)	653	6.05	3.20					
	CHILUBA Frederick J. T. (MMD)	6,156	57.04	30.14					
	MBIKUSITA Lewanika A. (AZ)	330	3.06	1.62					
	MULEMBA Humphrey (NP)	930	8.62	4.55					
	MUNG'OMBA Dean N. (ZDC)	1,921	17.80	9.40					
		9,990	92.56	48.90	803	7.44	10,793	20,428	52.83

074 RUFUNSA	CHAKOMBOKA Chama M. (MDP)	194	4.92	2.16					
	CHILUBA Frederick J. T. (MMD)	1,777	45.07	19.82					
	MBIKUSITA Lewanika A. (AZ)	64	1.62	0.71					
	MULEMBA Humphrey (NP)	1,311	33.25	14.63					
	MUNG'OMBA Dean N. (ZDC)	325	8.24	3.63					
		3,671	93.10	40.95	272	6.90	3,943	8,964	43.99
075 CHAWAMA	CHAKOMBOKA Chama M. (MDP)	314	2.07	1.17					
	CHILUBA Frederick J. T. (MMD)	10,867	71.50	40.48					
	MBIKUSITA Lewanika A. (AZ)	261	1.72	0.97					
	MULEMBA Humphrey (NP)	239	1.57	0.89					
	MUNG'OMBA Dean N. (ZDC)	2,380	15.66	8.87					
		14,061	92.51	52.38	1,138	7.49	15,199	26,846	56.62
076 KABWATA	CHAKOMBOKA Chama M. (MDP)	169	1.03	0.67					
	CHILUBA Frederick J. T. (MMD)	11,826	72.05	47.12					
	MBIKUSITA Lewanika A. (AZ)	277	1.69	1.10					
	MULEMBA Humphrey (NP)	185	1.13	0.74					
	MUNG'OMBA Dean N. (ZDC)	2,618	15.95	10.43					
		15,075	91.85	60.06	1,338	8.15	16,413	25,098	65.40
077 KANYAMA	CHAKOMBOKA Chama M. (MDP)	162	1.13	0.67					
	CHILUBA Frederick J. T. (MMD)	9,253	64.73	38.53					
	MBIKUSITA Lewanika A. (AZ)	1,352	9.46	5.63					
	MULEMBA Humphrey (NP)	280	1.96	1.17					
	MUNG'OMBA Dean N. (ZDC)	2,548	17.83	10.61					
		13,595	95.11	56.61	699	4.89	14,294	24,015	59.52
078 LUSAKA CENTRAL	CHAKOMBOKA Chama M. (MDP)	200	1.14	0.73					
	CHILUBA Frederick J. T. (MMD)	12,718	72.46	46.32					
	MBIKUSITA Lewanika A. (AZ)	552	3.14	2.01					
	MULEMBA Humphrey (NP)	257	1.46	0.94					
	MUNG'OMBA Dean N. (ZDC)	3,122	17.79	11.37					
		16,849	95.99	61.37	703	4.01	17,552	27,455	63.93



<b>079 MANDEVU</b>	CHAKOMBOKA Chama M. (MDP)	320	1.35	0.74					
	CHILUBA Frederick J. T. (MMD)	16,914	71.26	39.36					
	MBIKUSITA Lewanika A. (AZ)	331	1.39	0.77					
	MULEMBA Humphrey (NP)	532	2.24	1.24					
	MUNG'OMBA Dean N. (ZDC)	3,608	15.20	8.40					
		21,705	91.44	50.51	2,031	8.56	23,736	42,971	55.24
<b>080 MATERO</b>	CHAKOMBOKA Chama M. (MDP)	276	1.18	0.76					
	CHILUBA Frederick J. T. (MMD)	17,789	76.37	48.70					
	MBIKUSITA Lewanika A. (AZ)	289	1.24	0.79					
	MULEMBA Humphrey (NP)	501	2.15	1.37					
	MUNG'OMBA Dean N. (ZDC)	2,883	12.38	7.89					
		21,738	93.32	59.51	1,556	6.68	23,294	36,528	63.77
<b>081 MUNALI</b>	CHAKOMBOKA Chama M. (MDP)	345	1.35	0.80					
	CHILUBA Frederick J. T. (MMD)	18,480	72.08	43.05					
	MBIKUSITA Lewanika A. (AZ)	590	2.30	1.37					
	MULEMBA Humphrey (NP)	810	3.16	1.89					
	MUNG'OMBA Dean N. (ZDC)	4,259	16.61	9.92					
		24,484	95.50	57.04	1,155	4.50	25,639	42,924	59.73
<b>PROVINCIAL TOTALS</b>	CHAKOMBOKA C. M.	3,267	1.88	1.10					
	CHILUBA F. J. T.	121,734	69.95	41.00					
	MBIKUSITA L. A.	4,612	2.65	1.55					
	MULEMBA H.	6,047	3.47	2.04					
	MUNG'OMBA D. N.	27,915	16.04	9.40					
		163,575	93.99	55.09	10,452	6.01	174,027	296,919	58.61

PROVINCIAL TOTALS - GRAPH



# 1996 PRESIDENTIAL ELECTIONS - FINAL RESULTS

## PROVINCE: 06-NORTHERN

CONSTITUENCY	CANDIDATE	VOTES RECEIVED	% AGAINST VOTES CAST	% AGAINST REGISTERED VOTERS	REJECTED BALLOT PAPERS	% REJECTED BALLOT PAPERS	TOTAL VOTES CAST	TOTAL REGISTERED VOTERS	CONSTITUENCY PERCENTAGE POLL
082 CHILUBI	CHAKOMBOKA Chama M. (MDP)	271	2.71	1.42					
	CHILUBA Frederick J. T. (MMD)	8,070	80.69	42.32					
	MBIKUSITA Lewanika A. (AZ)	123	1.23	0.65					
	MULEMBA Humphrey (NP)	498	4.98	2.61					
	MUNG'OMBA Dean N. (ZDC)	1,039	10.39	5.45					
		10,001	100.00	52.45	0	0.00	10,001	19,069	52.45
083 CHINSALI	CHAKOMBOKA Chama M. (MDP)	383	4.61	3.16					
	CHILUBA Frederick J. T. (MMD)	7,211	86.86	59.54					
	MBIKUSITA Lewanika A. (AZ)	69	0.83	0.57					
	MULEMBA Humphrey (NP)	174	2.10	1.44					
	MUNG'OMBA Dean N. (ZDC)	465	5.60	3.84					
		8,302	100.00	68.54	0	0.00	8,302	12,112	68.54
084 SHIWANG'ANDU	CHAKOMBOKA Chama M. (MDP)	281	4.24	2.87					
	CHILUBA Frederick J. T. (MMD)	5,949	89.84	60.87					
	MBIKUSITA Lewanika A. (AZ)	63	0.95	0.64					
	MULEMBA Humphrey (NP)	100	1.51	1.02					
	MUNG'OMBA Dean N. (ZDC)	229	3.46	2.34					
		6,622	100.00	67.75	0	0.00	6,622	9,774	67.75
085 ISOKA EAST	CHAKOMBOKA Chama M. (MDP)	985	10.74	7.13					
	CHILUBA Frederick J. T. (MMD)	2,757	30.07	19.96					
	MBIKUSITA Lewanika A. (AZ)	103	1.12	0.75					
	MULEMBA Humphrey (NP)	300	3.27	2.17					
	MUNG'OMBA Dean N. (ZDC)	4,438	48.40	32.12					
		8,583	93.60	62.12	587	6.40	9,170	13,816	66.37

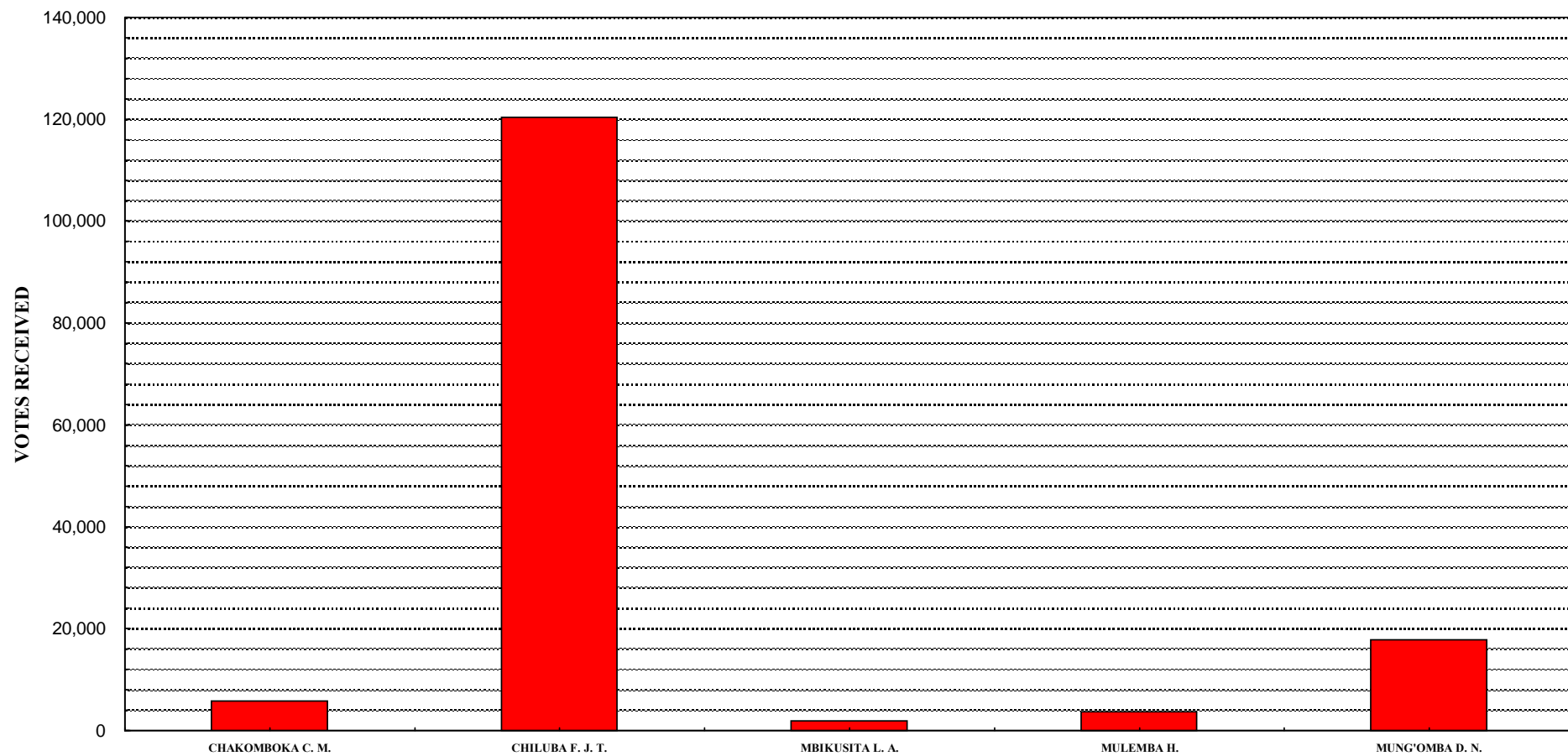
086 ISOKA WEST	CHAKOMBOKA Chama M. (MDP)	726	9.47	7.89					
	CHILUBA Frederick J. T. (MMD)	4,729	61.66	51.41					
	MBIKUSITA Lewanika A. (AZ)	98	1.28	1.07					
	MULEMBA Humphrey (NP)	360	4.69	3.91					
	MUNG'OMBA Dean N. (ZDC)	1,306	17.03	14.20					
		7,219	94.12	78.48	451	5.88	7,670	9,199	83.38
087 NAKONDE	CHAKOMBOKA Chama M. (MDP)	159	2.11	1.13					
	CHILUBA Frederick J. T. (MMD)	5,894	78.09	42.06					
	MBIKUSITA Lewanika A. (AZ)	107	1.42	0.76					
	MULEMBA Humphrey (NP)	260	3.44	1.86					
	MUNG'OMBA Dean N. (ZDC)	798	10.57	5.70					
		7,218	95.63	51.51	330	4.37	7,548	14,012	53.87
088 CHIMBAMILONGA	CHAKOMBOKA Chama M. (MDP)	76	1.96	1.25					
	CHILUBA Frederick J. T. (MMD)	3,017	77.98	49.68					
	MBIKUSITA Lewanika A. (AZ)	49	1.27	0.81					
	MULEMBA Humphrey (NP)	144	3.72	2.37					
	MUNG'OMBA Dean N. (ZDC)	484	12.51	7.97					
		3,770	97.44	62.08	99	2.56	3,869	6,073	63.71
089 KAPUTA	CHAKOMBOKA Chama M. (MDP)	155	3.17	2.04					
	CHILUBA Frederick J. T. (MMD)	4,142	84.60	54.54					
	MBIKUSITA Lewanika A. (AZ)	37	0.76	0.49					
	MULEMBA Humphrey (NP)	90	1.84	1.19					
	MUNG'OMBA Dean N. (ZDC)	333	6.80	4.39					
		4,757	97.16	62.64	139	2.84	4,896	7,594	64.47
090 KASAMA	CHAKOMBOKA Chama M. (MDP)	262	1.84	1.20					
	CHILUBA Frederick J. T. (MMD)	12,714	89.46	58.01					
	MBIKUSITA Lewanika A. (AZ)	90	0.63	0.41					
	MULEMBA Humphrey (NP)	147	1.03	0.67					
	MUNG'OMBA Dean N. (ZDC)	999	7.03	4.56					
		14,212	100.00	64.85	0	0.00	14,212	21,916	64.85

091 LUKASHYA	CHAKOMBOKA Chama M. (MDP)	681	6.20	3.94					
	CHILUBA Frederick J. T. (MMD)	8,953	81.53	51.85					
	MBIKUSITA Lewanika A. (AZ)	82	0.75	0.47					
	MULEMBA Humphrey (NP)	290	2.64	1.68					
	MUNG'OMBA Dean N. (ZDC)	444	4.04	2.57					
		10,450	95.16	60.52	531	4.84	10,981	17,268	63.59
092 MALOLE	CHAKOMBOKA Chama M. (MDP)	336	3.21	1.95					
	CHILUBA Frederick J. T. (MMD)	8,688	82.99	50.38					
	MBIKUSITA Lewanika A. (AZ)	112	1.07	0.65					
	MULEMBA Humphrey (NP)	306	2.92	1.77					
	MUNG'OMBA Dean N. (ZDC)	455	4.35	2.64					
		9,897	94.54	57.39	572	5.46	10,469	17,246	60.70
093 LUBASENSHI	CHAKOMBOKA Chama M. (MDP)	63	1.14	0.81					
	CHILUBA Frederick J. T. (MMD)	4,419	79.66	56.61					
	MBIKUSITA Lewanika A. (AZ)	490	8.83	6.28					
	MULEMBA Humphrey (NP)	22	0.40	0.28					
	MUNG'OMBA Dean N. (ZDC)	86	1.55	1.10					
		5,080	91.58	65.08	467	8.42	5,547	7,806	71.06
094 LUPOSOSHI	CHAKOMBOKA Chama M. (MDP)	107	1.46	0.98					
	CHILUBA Frederick J. T. (MMD)	6,298	85.94	57.97					
	MBIKUSITA Lewanika A. (AZ)	53	0.72	0.49					
	MULEMBA Humphrey (NP)	132	1.80	1.22					
	MUNG'OMBA Dean N. (ZDC)	250	3.41	2.30					
		6,840	93.34	62.96	488	6.66	7,328	10,864	67.45
095 MBALA	CHAKOMBOKA Chama M. (MDP)	208	1.87	1.36					
	CHILUBA Frederick J. T. (MMD)	7,829	70.38	51.30					
	MBIKUSITA Lewanika A. (AZ)	109	0.98	0.71					
	MULEMBA Humphrey (NP)	212	1.91	1.39					
	MUNG'OMBA Dean N. (ZDC)	2,244	20.17	14.71					
		10,602	95.31	69.48	522	4.69	11,124	15,260	72.90

096 MPULUNGU	CHAKOMBOKA Chama M. (MDP)	109	1.80	1.12					
	CHILUBA Frederick J. T. (MMD)	4,277	70.81	44.07					
	MBIKUSITA Lewanika A. (AZ)	48	0.79	0.49					
	MULEMBA Humphrey (NP)	61	1.01	0.63					
	MUNG'OMBA Dean N. (ZDC)	1,545	25.58	15.92					
		6,040	100.00	62.23	0	0.00	6,040	9,706	62.23
097 SENG HILL	CHAKOMBOKA Chama M. (MDP)	146	2.18	1.51					
	CHILUBA Frederick J. T. (MMD)	5,193	77.43	53.89					
	MBIKUSITA Lewanika A. (AZ)	67	1.00	0.70					
	MULEMBA Humphrey (NP)	124	1.85	1.29					
	MUNG'OMBA Dean N. (ZDC)	752	11.21	7.80					
		6,282	93.66	65.19	425	6.34	6,707	9,637	69.60
098 KANCHIBIYA	CHAKOMBOKA Chama M. (MDP)	238	4.20	2.74					
	CHILUBA Frederick J. T. (MMD)	4,588	80.89	52.74					
	MBIKUSITA Lewanika A. (AZ)	41	0.72	0.47					
	MULEMBA Humphrey (NP)	93	1.64	1.07					
	MUNG'OMBA Dean N. (ZDC)	414	7.30	4.76					
		5,374	94.75	61.77	298	5.25	5,672	8,700	65.20
099 MFUWE	CHAKOMBOKA Chama M. (MDP)	239	7.75	4.91					
	CHILUBA Frederick J. T. (MMD)	2,130	69.04	43.79					
	MBIKUSITA Lewanika A. (AZ)	25	0.81	0.51					
	MULEMBA Humphrey (NP)	49	1.59	1.01					
	MUNG'OMBA Dean N. (ZDC)	368	11.93	7.57					
		2,811	91.12	57.79	274	8.88	3,085	4,864	63.43
100 MPIKA	CHAKOMBOKA Chama M. (MDP)	75	1.14	0.85					
	CHILUBA Frederick J. T. (MMD)	5,649	85.64	64.31					
	MBIKUSITA Lewanika A. (AZ)	45	0.68	0.51					
	MULEMBA Humphrey (NP)	112	1.70	1.28					
	MUNG'OMBA Dean N. (ZDC)	461	6.99	5.25					
		6,342	96.15	72.20	254	3.85	6,596	8,784	75.09

<b>101 LUNTE</b>	CHAKOMBOKA Chama M. (MDP)	259	4.70	2.67					
	CHILUBA Frederick J. T. (MMD)	4,627	83.93	47.65					
	MBIKUSITA Lewanika A. (AZ)	18	0.33	0.19					
	MULEMBA Humphrey (NP)	104	1.89	1.07					
	MUNG'OMBA Dean N. (ZDC)	208	3.77	2.14					
		5,216	94.61	53.71	297	5.39	5,513	9,711	56.77
<b>102 MPOROKOSO</b>	CHAKOMBOKA Chama M. (MDP)	72	1.70	1.05					
	CHILUBA Frederick J. T. (MMD)	3,258	77.13	47.43					
	MBIKUSITA Lewanika A. (AZ)	22	0.52	0.32					
	MULEMBA Humphrey (NP)	108	2.56	1.57					
	MUNG'OMBA Dean N. (ZDC)	522	12.36	7.60					
		3,982	94.27	57.97	242	5.73	4,224	6,869	61.49
<b>PROVINCIAL TOTALS</b>	CHAKOMBOKA C. M.	5,831	3.75	2.43					
	CHILUBA F. J. T.	120,392	77.38	50.10					
	MBIKUSITA L. A.	1,851	1.19	0.77					
	MULEMBA H.	3,686	2.37	1.53					
	MUNG'OMBA D. N.	17,840	11.47	7.42					
		149,600	96.16	62.26	5,976	3.84	155,576	240,280	64.75

PROVINCIAL TOTALS - GRAPH





# 1996 PRESIDENTIAL ELECTIONS - FINAL RESULTS

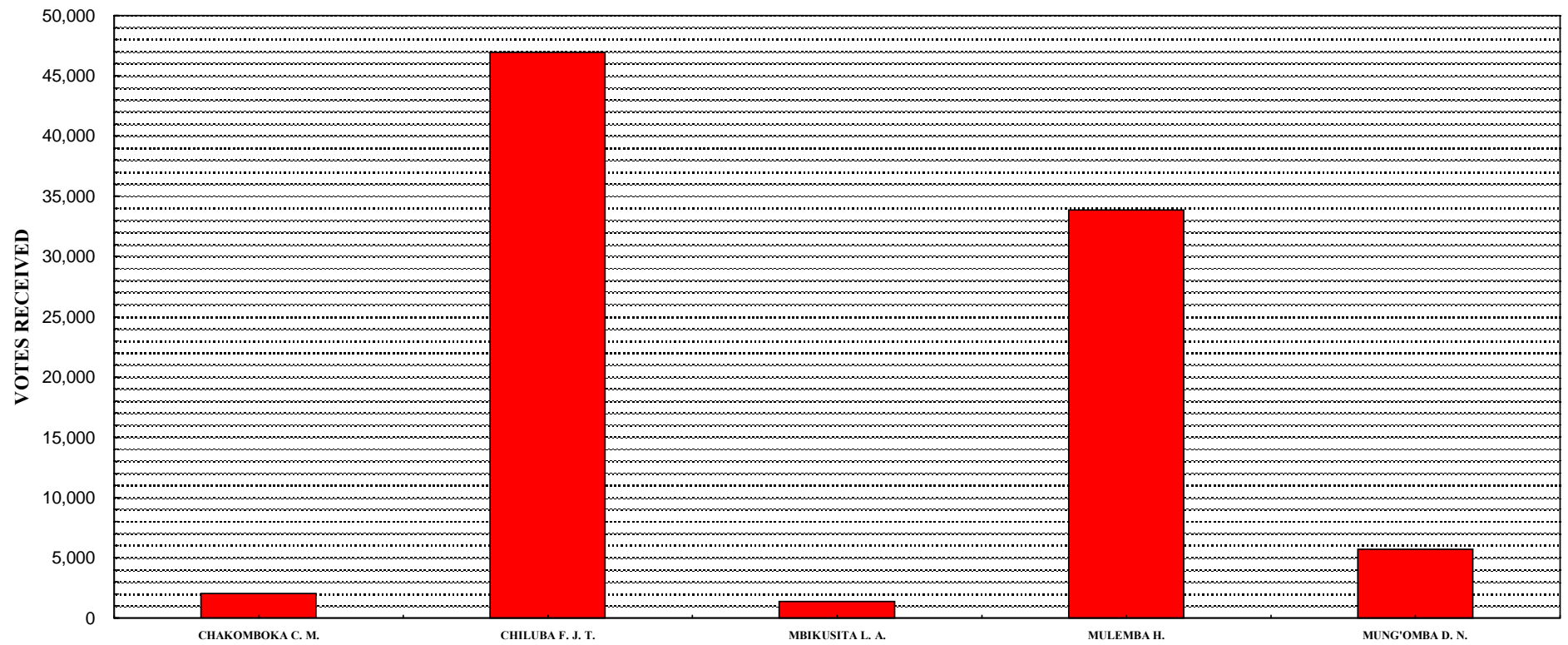
## PROVINCE: 07-NORTH-WESTERN

CONSTITUENCY	CANDIDATE	VOTES RECEIVED	% AGAINST VOTES CAST	% AGAINST REGISTERED VOTERS	REJECTED BALLOT PAPERS	% REJECTED BALLOT PAPERS	TOTAL VOTES CAST	TOTAL REGISTERED VOTERS	CONSTITUENCY PERCENTAGE POLL
103 CHAVUMA	CHAKOMBOKA Chama M. (MDP)	82	1.57	1.02					
	CHILUBA Frederick J. T. (MMD)	3,761	71.88	46.75					
	MBIKUSITA Lewanika A. (AZ)	69	1.32	0.86					
	MULEMBA Humphrey (NP)	155	2.96	1.93					
	MUNG'OMBA Dean N. (ZDC)	1,022	19.53	12.70					
		5,089	97.27	63.26	143	2.73	5,232	8,045	65.03
104 KABOMPO EAST	CHAKOMBOKA Chama M. (MDP)	156	2.38	1.94					
	CHILUBA Frederick J. T. (MMD)	3,792	57.76	47.28					
	MBIKUSITA Lewanika A. (AZ)	69	1.05	0.86					
	MULEMBA Humphrey (NP)	2,130	32.44	26.56					
	MUNG'OMBA Dean N. (ZDC)	155	2.36	1.93					
		6,302	95.99	78.57	263	4.01	6,565	8,021	81.85
105 KABOMPO WEST	CHAKOMBOKA Chama M. (MDP)	275	4.02	2.65					
	CHILUBA Frederick J. T. (MMD)	3,521	51.48	33.92					
	MBIKUSITA Lewanika A. (AZ)	252	3.68	2.43					
	MULEMBA Humphrey (NP)	1,633	23.87	15.73					
	MUNG'OMBA Dean N. (ZDC)	809	11.83	7.79					
		6,490	94.88	62.52	350	5.12	6,840	10,381	65.89
106 KASEMPA	CHAKOMBOKA Chama M. (MDP)	109	1.69	0.91					
	CHILUBA Frederick J. T. (MMD)	2,316	35.88	19.34					
	MBIKUSITA Lewanika A. (AZ)	42	0.65	0.35					
	MULEMBA Humphrey (NP)	3,649	56.54	30.47					
	MUNG'OMBA Dean N. (ZDC)	122	1.89	1.02					
		6,238	96.65	52.10	216	3.35	6,454	11,974	53.90

107 MUFUMBWE	CHAKOMBOKA Chama M. (MDP)	175	2.59	1.62					
	CHILUBA Frederick J. T. (MMD)	3,260	48.24	30.16					
	MBIKUSITA Lewanika A. (AZ)	265	3.92	2.45					
	MULEMBA Humphrey (NP)	2,774	41.05	25.66					
	MUNG'OMBA Dean N. (ZDC)	284	4.20	2.63					
		6,758	100.00	62.52	0	0.00	6,758	10,810	62.52
108 MWINILUNGA EAST	CHAKOMBOKA Chama M. (MDP)	267	2.54	1.63					
	CHILUBA Frederick J. T. (MMD)	5,647	53.81	34.47					
	MBIKUSITA Lewanika A. (AZ)	111	1.06	0.68					
	MULEMBA Humphrey (NP)	3,058	29.14	18.67					
	MUNG'OMBA Dean N. (ZDC)	921	8.78	5.62					
		10,004	95.32	61.06	491	4.68	10,495	16,383	64.06
109 MWINILUNGA WEST	CHAKOMBOKA Chama M. (MDP)	239	2.26	1.79					
	CHILUBA Frederick J. T. (MMD)	7,334	69.34	54.86					
	MBIKUSITA Lewanika A. (AZ)	81	0.77	0.61					
	MULEMBA Humphrey (NP)	2,242	21.20	16.77					
	MUNG'OMBA Dean N. (ZDC)	291	2.75	2.18					
		10,187	96.31	76.20	390	3.69	10,577	13,368	79.12
110 SOLWEZI CENTRAL	CHAKOMBOKA Chama M. (MDP)	99	0.89	0.59					
	CHILUBA Frederick J. T. (MMD)	3,388	30.30	20.31					
	MBIKUSITA Lewanika A. (AZ)	126	1.13	0.76					
	MULEMBA Humphrey (NP)	6,457	57.75	38.71					
	MUNG'OMBA Dean N. (ZDC)	692	6.19	4.15					
		10,762	96.25	64.51	419	3.75	11,181	16,682	67.02
111 SOLWEZI EAST	CHAKOMBOKA Chama M. (MDP)	175	3.37	1.94					
	CHILUBA Frederick J. T. (MMD)	1,977	38.11	21.86					
	MBIKUSITA Lewanika A. (AZ)	46	0.89	0.51					
	MULEMBA Humphrey (NP)	2,468	47.58	27.29					
	MUNG'OMBA Dean N. (ZDC)	162	3.12	1.79					
		4,828	93.08	53.39	359	6.92	5,187	9,043	57.36

<b>112 SOLWEZI WEST</b>	<b>CHAKOMBOKA Chama M. (MDP)</b>	<b>211</b>	<b>2.32</b>	<b>1.51</b>					
	<b>CHILUBA Frederick J. T. (MMD)</b>	<b>2,127</b>	<b>23.38</b>	<b>15.19</b>					
	<b>MBIKUSITA Lewanika A. (AZ)</b>	<b>111</b>	<b>1.22</b>	<b>0.79</b>					
	<b>MULEMBA Humphrey (NP)</b>	<b>5,585</b>	<b>61.40</b>	<b>39.89</b>					
	<b>MUNG'OMBA Dean N. (ZDC)</b>	<b>519</b>	<b>5.71</b>	<b>3.71</b>					
		<b>8,553</b>	<b>94.03</b>	<b>61.09</b>	<b>543</b>	<b>5.97</b>	<b>9,096</b>	<b>14,001</b>	<b>64.97</b>
<b>113 ZAMBEZI EAST</b>	<b>CHAKOMBOKA Chama M. (MDP)</b>	<b>138</b>	<b>1.21</b>	<b>0.97</b>					
	<b>CHILUBA Frederick J. T. (MMD)</b>	<b>7,659</b>	<b>67.15</b>	<b>54.02</b>					
	<b>MBIKUSITA Lewanika A. (AZ)</b>	<b>76</b>	<b>0.67</b>	<b>0.54</b>					
	<b>MULEMBA Humphrey (NP)</b>	<b>3,061</b>	<b>26.84</b>	<b>21.59</b>					
	<b>MUNG'OMBA Dean N. (ZDC)</b>	<b>151</b>	<b>1.32</b>	<b>1.06</b>					
		<b>11,085</b>	<b>97.19</b>	<b>78.18</b>	<b>320</b>	<b>2.81</b>	<b>11,405</b>	<b>14,179</b>	<b>80.44</b>
<b>114 ZAMBEZI WEST</b>	<b>CHAKOMBOKA Chama M. (MDP)</b>	<b>123</b>	<b>3.30</b>	<b>2.01</b>					
	<b>CHILUBA Frederick J. T. (MMD)</b>	<b>2,151</b>	<b>57.79</b>	<b>35.07</b>					
	<b>MBIKUSITA Lewanika A. (AZ)</b>	<b>114</b>	<b>3.06</b>	<b>1.86</b>					
	<b>MULEMBA Humphrey (NP)</b>	<b>671</b>	<b>18.03</b>	<b>10.94</b>					
	<b>MUNG'OMBA Dean N. (ZDC)</b>	<b>557</b>	<b>14.97</b>	<b>9.08</b>					
		<b>3,616</b>	<b>97.15</b>	<b>58.96</b>	<b>106</b>	<b>2.85</b>	<b>3,722</b>	<b>6,133</b>	<b>60.69</b>
<b>PROVINCIAL TOTALS</b>	<b>CHAKOMBOKA C. M.</b>	<b>2,049</b>	<b>2.19</b>	<b>1.47</b>					
	<b>CHILUBA F. J. T.</b>	<b>46,933</b>	<b>50.19</b>	<b>33.76</b>					
	<b>MBIKUSITA L. A.</b>	<b>1,362</b>	<b>1.46</b>	<b>0.98</b>					
	<b>MULEMBA H.</b>	<b>33,883</b>	<b>36.23</b>	<b>24.37</b>					
	<b>MUNG'OMBA D. N.</b>	<b>5,685</b>	<b>6.08</b>	<b>4.09</b>					
		<b>89,912</b>	<b>96.15</b>	<b>64.68</b>	<b>3,600</b>	<b>3.85</b>	<b>93,512</b>	<b>139,020</b>	<b>67.27</b>

PROVINCIAL TOTALS - GRAPH



# 1996 PRESIDENTIAL ELECTIONS - FINAL RESULTS

## PROVINCE: 08-SOUTHERN

CONSTITUENCY	CANDIDATE	VOTES RECEIVED	% AGAINST VOTES CAST	% AGAINST REGISTERED VOTERS	REJECTED BALLOT PAPERS	% REJECTED BALLOT PAPERS	TOTAL VOTES CAST	TOTAL REGISTERED VOTERS	CONSTITUENCY PERCENTAGE POLL
115 CHOMA	CHAKOMBOKA Chama M. (MDP)	343	2.88	1.73					
	CHILUBA Frederick J. T. (MMD)	6,452	54.20	32.52					
	MBIKUSITA Lewanika A. (AZ)	317	2.66	1.60					
	MULEMBA Humphrey (NP)	385	3.23	1.94					
	MUNG'OMBA Dean N. (ZDC)	3,704	31.12	18.67					
		11,201	94.09	56.46	703	5.91	11,904	19,840	60.00
116 MBABALA	CHAKOMBOKA Chama M. (MDP)	411	4.24	2.68					
	CHILUBA Frederick J. T. (MMD)	6,066	62.56	39.53					
	MBIKUSITA Lewanika A. (AZ)	187	1.93	1.22					
	MULEMBA Humphrey (NP)	368	3.80	2.40					
	MUNG'OMBA Dean N. (ZDC)	2,088	21.53	13.61					
		9,120	94.06	59.44	576	5.94	9,696	15,344	63.19
117 PEMBA	CHAKOMBOKA Chama M. (MDP)	449	3.79	2.54					
	CHILUBA Frederick J. T. (MMD)	6,643	56.12	37.60					
	MBIKUSITA Lewanika A. (AZ)	1,788	15.10	10.12					
	MULEMBA Humphrey (NP)	488	4.12	2.76					
	MUNG'OMBA Dean N. (ZDC)	1,855	15.67	10.50					
		11,223	94.80	63.53	615	5.20	11,838	17,666	67.01
118 GWEMBE	CHAKOMBOKA Chama M. (MDP)	393	5.67	3.57					
	CHILUBA Frederick J. T. (MMD)	4,415	63.75	40.15					
	MBIKUSITA Lewanika A. (AZ)	243	3.51	2.21					
	MULEMBA Humphrey (NP)	317	4.58	2.88					
	MUNG'OMBA Dean N. (ZDC)	954	13.77	8.68					
		6,322	91.28	57.50	604	8.72	6,926	10,995	62.99

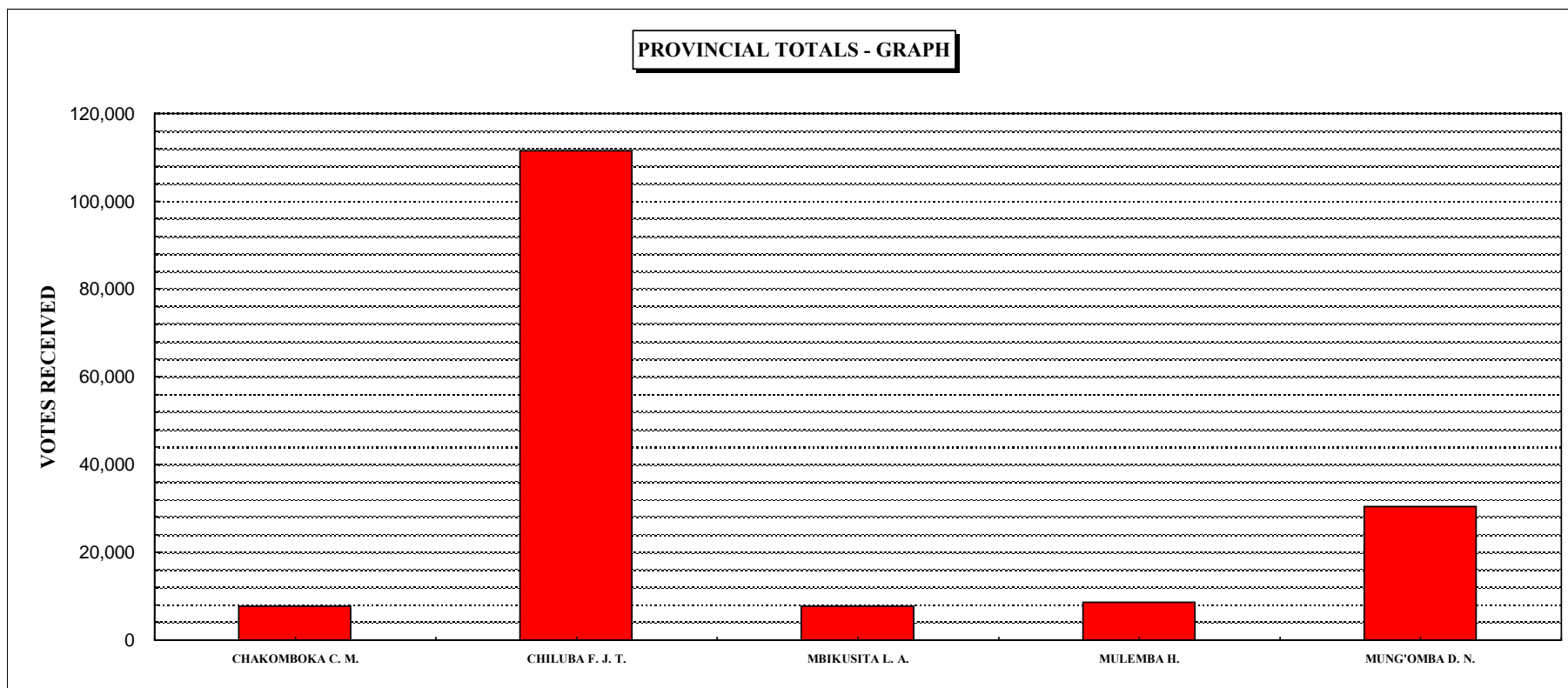
119 DUNDUMWEZI	CHAKOMBOKA Chama M. (MDP)	212	4.30	2.02					
	CHILUBA Frederick J. T. (MMD)	3,228	65.48	30.69					
	MBIKUSITA Lewanika A. (AZ)	125	2.54	1.19					
	MULEMBA Humphrey (NP)	232	4.71	2.21					
	MUNG'OMBA Dean N. (ZDC)	937	19.01	8.91					
		4,734	96.02	45.01	196	3.98	4,930	10,518	46.87
120 KALOMO	CHAKOMBOKA Chama M. (MDP)	651	7.03	3.82					
	CHILUBA Frederick J. T. (MMD)	5,219	56.37	30.63					
	MBIKUSITA Lewanika A. (AZ)	320	3.46	1.88					
	MULEMBA Humphrey (NP)	704	7.60	4.13					
	MUNG'OMBA Dean N. (ZDC)	1,921	20.75	11.27					
		8,815	95.21	51.73	443	4.79	9,258	17,041	54.33
121 KATOMBOLA	CHAKOMBOKA Chama M. (MDP)	376	4.50	2.49					
	CHILUBA Frederick J. T. (MMD)	6,140	73.44	40.71					
	MBIKUSITA Lewanika A. (AZ)	0	0.00	0.00					
	MULEMBA Humphrey (NP)	466	5.57	3.09					
	MUNG'OMBA Dean N. (ZDC)	756	9.04	5.01					
		7,738	92.55	51.31	623	7.45	8,361	15,082	55.44
122 MAPATIZYA	CHAKOMBOKA Chama M. (MDP)	225	3.24	1.71					
	CHILUBA Frederick J. T. (MMD)	4,529	65.20	34.41					
	MBIKUSITA Lewanika A. (AZ)	135	1.94	1.03					
	MULEMBA Humphrey (NP)	464	6.68	3.53					
	MUNG'OMBA Dean N. (ZDC)	1,593	22.93	12.10					
		6,946	100.00	52.77	0	0.00	6,946	13,163	52.77
123 LIVINGSTONE	CHAKOMBOKA Chama M. (MDP)	264	1.42	0.89					
	CHILUBA Frederick J. T. (MMD)	11,742	63.34	39.79					
	MBIKUSITA Lewanika A. (AZ)	1,479	7.98	5.01					
	MULEMBA Humphrey (NP)	470	2.54	1.59					
	MUNG'OMBA Dean N. (ZDC)	3,640	19.63	12.33					
		17,595	94.91	59.62	944	5.09	18,539	29,511	62.82

124 CHIKANKATA	CHAKOMBOKA Chama M. (MDP)	549	5.64	3.71					
	CHILUBA Frederick J. T. (MMD)	6,271	64.42	42.36					
	MBIKUSITA Lewanika A. (AZ)	283	2.91	1.91					
	MULEMBA Humphrey (NP)	727	7.47	4.91					
	MUNG'OMBA Dean N. (ZDC)	1,249	12.83	8.44					
		9,079	93.26	61.33	656	6.74	9,735	14,804	65.76
125 MAGOYE	CHAKOMBOKA Chama M. (MDP)	482	5.51	3.49					
	CHILUBA Frederick J. T. (MMD)	6,065	69.29	43.92					
	MBIKUSITA Lewanika A. (AZ)	268	3.06	1.94					
	MULEMBA Humphrey (NP)	312	3.56	2.26					
	MUNG'OMBA Dean N. (ZDC)	1,040	11.88	7.53					
		8,167	93.31	59.14	586	6.69	8,753	13,809	63.39
126 MAZABUKA	CHAKOMBOKA Chama M. (MDP)	758	5.98	3.33					
	CHILUBA Frederick J. T. (MMD)	8,133	64.14	35.68					
	MBIKUSITA Lewanika A. (AZ)	845	6.66	3.71					
	MULEMBA Humphrey (NP)	535	4.22	2.35					
	MUNG'OMBA Dean N. (ZDC)	1,511	11.92	6.63					
		11,782	92.91	51.69	899	7.09	12,681	22,794	55.63
127 BWEENGWA	CHAKOMBOKA Chama M. (MDP)	327	5.24	2.73					
	CHILUBA Frederick J. T. (MMD)	4,070	65.19	33.98					
	MBIKUSITA Lewanika A. (AZ)	205	3.28	1.71					
	MULEMBA Humphrey (NP)	256	4.10	2.14					
	MUNG'OMBA Dean N. (ZDC)	1,041	16.67	8.69					
		5,899	94.49	49.25	344	5.51	6,243	11,978	52.12
128 MONZE	CHAKOMBOKA Chama M. (MDP)	373	2.76	1.75					
	CHILUBA Frederick J. T. (MMD)	9,883	73.12	46.25					
	MBIKUSITA Lewanika A. (AZ)	391	2.89	1.83					
	MULEMBA Humphrey (NP)	795	5.88	3.72					
	MUNG'OMBA Dean N. (ZDC)	1,323	9.79	6.19					
		12,765	94.44	59.73	751	5.56	13,516	21,370	63.25

129 MOOMBA	CHAKOMBOKA Chama M. (MDP)	172	3.89	2.45					
	CHILUBA Frederick J. T. (MMD)	3,105	70.17	44.31					
	MBIKUSITA Lewanika A. (AZ)	85	1.92	1.21					
	MULEMBA Humphrey (NP)	248	5.60	3.54					
	MUNG'OMBA Dean N. (ZDC)	481	10.87	6.86					
		4,091	92.45	58.38	334	7.55	4,425	7,007	63.15
130 ITEZHI - TEZHI	CHAKOMBOKA Chama M. (MDP)	66	1.37	0.67					
	CHILUBA Frederick J. T. (MMD)	3,079	64.08	31.21					
	MBIKUSITA Lewanika A. (AZ)	110	2.29	1.12					
	MULEMBA Humphrey (NP)	377	7.85	3.82					
	MUNG'OMBA Dean N. (ZDC)	934	19.44	9.47					
		4,566	95.03	46.29	239	4.97	4,805	9,864	48.71
131 NAMWALA	CHAKOMBOKA Chama M. (MDP)	211	3.10	1.28					
	CHILUBA Frederick J. T. (MMD)	4,620	67.78	28.09					
	MBIKUSITA Lewanika A. (AZ)	141	2.07	0.86					
	MULEMBA Humphrey (NP)	361	5.30	2.20					
	MUNG'OMBA Dean N. (ZDC)	1,483	21.76	9.02					
		6,816	100.00	41.44	0	0.00	6,816	16,446	41.44
132 SIAVONGA	CHAKOMBOKA Chama M. (MDP)	898	9.24	5.69					
	CHILUBA Frederick J. T. (MMD)	5,775	59.43	36.59					
	MBIKUSITA Lewanika A. (AZ)	404	4.16	2.56					
	MULEMBA Humphrey (NP)	458	4.71	2.90					
	MUNG'OMBA Dean N. (ZDC)	2,183	22.46	13.83					
		9,718	100.00	61.57	0	0.00	9,718	15,783	61.57
133 SINAZONGWE	CHAKOMBOKA Chama M. (MDP)	587	5.68	2.97					
	CHILUBA Frederick J. T. (MMD)	6,125	59.32	30.94					
	MBIKUSITA Lewanika A. (AZ)	454	4.40	2.29					
	MULEMBA Humphrey (NP)	675	6.54	3.41					
	MUNG'OMBA Dean N. (ZDC)	1,773	17.17	8.96					
		9,614	93.10	48.57	712	6.90	10,326	19,795	52.16



PROVINCIAL TOTALS	CHAKOMBOKA C. M.	7,747	4.42	2.56					
	CHILUBA F. J. T.	111,560	63.60	36.84					
	MBIKUSITA L. A.	7,780	4.44	2.57					
	MULEMBA H.	8,638	4.92	2.85					
	MUNG'OMBA D. N.	30,466	17.37	10.06					
		166,191	94.74	54.88	9,225	5.26	175,416	302,810	57.93



# 1996 PRESIDENTIAL ELECTIONS - FINAL RESULTS

## PROVINCE: 09-WESTERN

<i>CONSTITUENCY</i>	<i>CANDIDATE</i>	<i>VOTES RECEIVED</i>	<i>% AGAINST VOTES CAST</i>	<i>% AGAINST REGISTERED VOTERS</i>	<i>REJECTED BALLOT PAPERS</i>	<i>% REJECTED BALLOT PAPERS</i>	<i>TOTAL VOTES CAST</i>	<i>TOTAL REGISTERED VOTERS</i>	<i>CONSTITUENCY PERCENTAGE POLL</i>
134 KALABO	CHAKOMBOKA Chama M. (MDP)	166	1.78	0.87					
	CHILUBA Frederick J. T. (MMD)	5,096	54.77	26.68					
	MBIKUSITA Lewanika A. (AZ)	2,383	25.61	12.48					
	MULEMBA Humphrey (NP)	534	5.74	2.80					
	MUNG'OMBA Dean N. (ZDC)	617	6.63	3.23					
		8,796	94.53	46.06	509	5.47	9,305	19,098	48.72
135 LIUWA	CHAKOMBOKA Chama M. (MDP)	53	1.33	0.68					
	CHILUBA Frederick J. T. (MMD)	1,948	48.99	25.04					
	MBIKUSITA Lewanika A. (AZ)	1,437	36.14	18.47					
	MULEMBA Humphrey (NP)	110	2.77	1.41					
	MUNG'OMBA Dean N. (ZDC)	296	7.44	3.81					
		3,844	96.68	49.42	132	3.32	3,976	7,779	51.11
136 SIKONGO	CHAKOMBOKA Chama M. (MDP)	243	3.77	1.67					
	CHILUBA Frederick J. T. (MMD)	3,324	51.58	22.78					
	MBIKUSITA Lewanika A. (AZ)	1,753	27.20	12.01					
	MULEMBA Humphrey (NP)	340	5.28	2.33					
	MUNG'OMBA Dean N. (ZDC)	291	4.52	1.99					
		5,951	92.35	40.79	493	7.65	6,444	14,591	44.16
137 KAOMA	CHAKOMBOKA Chama M. (MDP)	185	2.43	1.01					
	CHILUBA Frederick J. T. (MMD)	4,227	55.49	23.05					
	MBIKUSITA Lewanika A. (AZ)	903	11.86	4.92					
	MULEMBA Humphrey (NP)	812	10.66	4.43					
	MUNG'OMBA Dean N. (ZDC)	948	12.45	5.17					
		7,075	92.88	38.59	542	7.12	7,617	18,336	41.54

138 LUAMPA	CHAKOMBOKA Chama M. (MDP)	88	1.80	0.79					
	CHILUBA Frederick J. T. (MMD)	3,341	68.21	30.18					
	MBIKUSITA Lewanika A. (AZ)	219	4.47	1.98					
	MULEMBA Humphrey (NP)	358	7.31	3.23					
	MUNG'OMBA Dean N. (ZDC)	534	10.90	4.82					
		4,540	92.69	41.01	358	7.31	4,898	11,070	44.25
139 MANGANGO	CHAKOMBOKA Chama M. (MDP)	131	3.30	1.41					
	CHILUBA Frederick J. T. (MMD)	2,369	59.76	25.41					
	MBIKUSITA Lewanika A. (AZ)	205	5.17	2.20					
	MULEMBA Humphrey (NP)	464	11.71	4.98					
	MUNG'OMBA Dean N. (ZDC)	534	13.47	5.73					
		3,703	93.42	39.72	261	6.58	3,964	9,322	42.52
140 LUKULU EAST	CHAKOMBOKA Chama M. (MDP)	1,467	17.05	10.82					
	CHILUBA Frederick J. T. (MMD)	3,030	35.21	22.35					
	MBIKUSITA Lewanika A. (AZ)	1,157	13.45	8.53					
	MULEMBA Humphrey (NP)	1,082	12.57	7.98					
	MUNG'OMBA Dean N. (ZDC)	876	10.18	6.46					
		7,612	88.46	56.14	993	11.54	8,605	13,560	63.46
141 LUKULU WEST	CHAKOMBOKA Chama M. (MDP)	106	3.08	1.82					
	CHILUBA Frederick J. T. (MMD)	1,471	42.70	25.30					
	MBIKUSITA Lewanika A. (AZ)	463	13.44	7.96					
	MULEMBA Humphrey (NP)	428	12.42	7.36					
	MUNG'OMBA Dean N. (ZDC)	837	24.30	14.40					
		3,305	95.94	56.85	140	4.06	3,445	5,814	59.25
142 LUENA	CHAKOMBOKA Chama M. (MDP)	423	5.72	3.29					
	CHILUBA Frederick J. T. (MMD)	1,254	16.95	9.75					
	MBIKUSITA Lewanika A. (AZ)	3,183	43.01	24.76					
	MULEMBA Humphrey (NP)	902	12.19	7.02					
	MUNG'OMBA Dean N. (ZDC)	1,286	17.38	10.00					
		7,048	95.24	54.82	352	4.76	7,400	12,857	57.56

143 MONGU	CHAKOMBOKA Chama M. (MDP)	161	1.28	0.66					
	CHILUBA Frederick J. T. (MMD)	2,921	23.15	11.99					
	MBIKUSITA Lewanika A. (AZ)	6,667	52.85	27.36					
	MULEMBA Humphrey (NP)	652	5.17	2.68					
	MUNG'OMBA Dean N. (ZDC)	1,491	11.82	6.12					
		11,892	94.26	48.80	724	5.74	12,616	24,367	51.77
144 NALIKWANDA	CHAKOMBOKA Chama M. (MDP)	204	3.10	1.57					
	CHILUBA Frederick J. T. (MMD)	2,473	37.56	19.00					
	MBIKUSITA Lewanika A. (AZ)	1,241	18.85	9.54					
	MULEMBA Humphrey (NP)	271	4.12	2.08					
	MUNG'OMBA Dean N. (ZDC)	1,998	30.35	15.35					
		6,187	93.97	47.54	397	6.03	6,584	13,014	50.59
145 NALOLO	CHAKOMBOKA Chama M. (MDP)	127	2.05	0.98					
	CHILUBA Frederick J. T. (MMD)	1,609	26.02	12.44					
	MBIKUSITA Lewanika A. (AZ)	2,077	33.59	16.06					
	MULEMBA Humphrey (NP)	287	4.64	2.22					
	MUNG'OMBA Dean N. (ZDC)	1,908	30.85	14.75					
		6,008	97.15	46.45	176	2.85	6,184	12,935	47.81
146 SENANGA	CHAKOMBOKA Chama M. (MDP)	135	1.90	0.91					
	CHILUBA Frederick J. T. (MMD)	2,880	40.47	19.40					
	MBIKUSITA Lewanika A. (AZ)	2,094	29.42	14.11					
	MULEMBA Humphrey (NP)	952	13.38	6.41					
	MUNG'OMBA Dean N. (ZDC)	695	9.77	4.68					
		6,756	94.93	45.51	361	5.07	7,117	14,845	47.94
147 SINJEMBELA	CHAKOMBOKA Chama M. (MDP)	160	2.50	1.13					
	CHILUBA Frederick J. T. (MMD)	1,811	28.29	12.83					
	MBIKUSITA Lewanika A. (AZ)	2,530	39.53	17.92					
	MULEMBA Humphrey (NP)	302	4.72	2.14					
	MUNG'OMBA Dean N. (ZDC)	1,068	16.68	7.56					
		5,871	91.72	41.58	530	8.28	6,401	14,119	45.34

<b>148 MULOBEZI</b>	<b>CHAKOMBOKA Chama M. (MDP)</b>	<b>76</b>	<b>2.46</b>	<b>1.01</b>					
	<b>CHILUBA Frederick J. T. (MMD)</b>	<b>2,048</b>	<b>66.19</b>	<b>27.32</b>					
	<b>MBIKUSITA Lewanika A. (AZ)</b>	<b>345</b>	<b>11.15</b>	<b>4.60</b>					
	<b>MULEMBA Humphrey (NP)</b>	<b>71</b>	<b>2.29</b>	<b>0.95</b>					
	<b>MUNG'OMBA Dean N. (ZDC)</b>	<b>387</b>	<b>12.51</b>	<b>5.16</b>					
		<b>2,927</b>	<b>94.60</b>	<b>39.04</b>	<b>167</b>	<b>5.40</b>	<b>3,094</b>	<b>7,497</b>	<b>41.27</b>
<b>149 MWANDI</b>	<b>CHAKOMBOKA Chama M. (MDP)</b>	<b>48</b>	<b>1.29</b>	<b>0.73</b>					
	<b>CHILUBA Frederick J. T. (MMD)</b>	<b>1,808</b>	<b>48.48</b>	<b>27.50</b>					
	<b>MBIKUSITA Lewanika A. (AZ)</b>	<b>380</b>	<b>10.19</b>	<b>5.78</b>					
	<b>MULEMBA Humphrey (NP)</b>	<b>70</b>	<b>1.88</b>	<b>1.06</b>					
	<b>MUNG'OMBA Dean N. (ZDC)</b>	<b>1,268</b>	<b>34.00</b>	<b>19.29</b>					
		<b>3,574</b>	<b>95.84</b>	<b>54.37</b>	<b>155</b>	<b>4.16</b>	<b>3,729</b>	<b>6,574</b>	<b>56.72</b>
<b>150 SESHEKE</b>	<b>CHAKOMBOKA Chama M. (MDP)</b>	<b>143</b>	<b>2.39</b>	<b>1.54</b>					
	<b>CHILUBA Frederick J. T. (MMD)</b>	<b>1,932</b>	<b>32.23</b>	<b>20.75</b>					
	<b>MBIKUSITA Lewanika A. (AZ)</b>	<b>2,727</b>	<b>45.50</b>	<b>29.29</b>					
	<b>MULEMBA Humphrey (NP)</b>	<b>564</b>	<b>9.41</b>	<b>6.06</b>					
	<b>MUNG'OMBA Dean N. (ZDC)</b>	<b>468</b>	<b>7.81</b>	<b>5.03</b>					
		<b>5,691</b>	<b>94.94</b>	<b>61.13</b>	<b>303</b>	<b>5.06</b>	<b>5,994</b>	<b>9,310</b>	<b>64.38</b>
<b>PROVINCIAL TOTALS</b>	<b>CHAKOMBOKA C. M.</b>	<b>3,916</b>	<b>3.64</b>	<b>1.82</b>					
	<b>CHILUBA F. J. T.</b>	<b>43,542</b>	<b>40.50</b>	<b>20.24</b>					
	<b>MBIKUSITA L. A.</b>	<b>29,764</b>	<b>27.68</b>	<b>13.84</b>					
	<b>MULEMBA H.</b>	<b>8,199</b>	<b>7.63</b>	<b>3.81</b>					
	<b>MUNG'OMBA D. N.</b>	<b>15,502</b>	<b>14.42</b>	<b>7.21</b>					
		<b>100,923</b>	<b>93.87</b>	<b>46.92</b>	<b>6,593</b>	<b>6.13</b>	<b>107,516</b>	<b>215,088</b>	<b>49.99</b>

PROVINCIAL TOTALS - GRAPH

