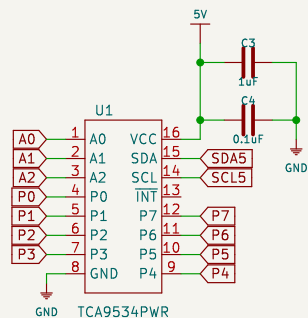
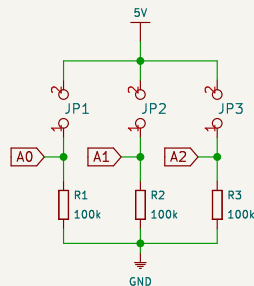


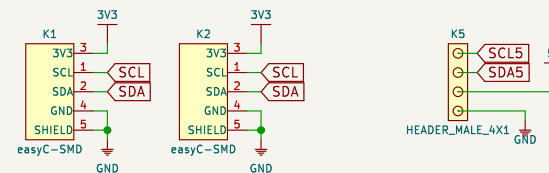
## I2C IO EXPANDER



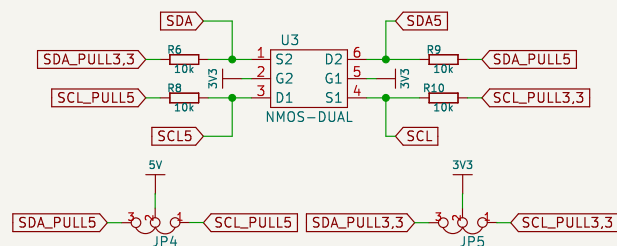
## I2C ADDRESS SELECTION



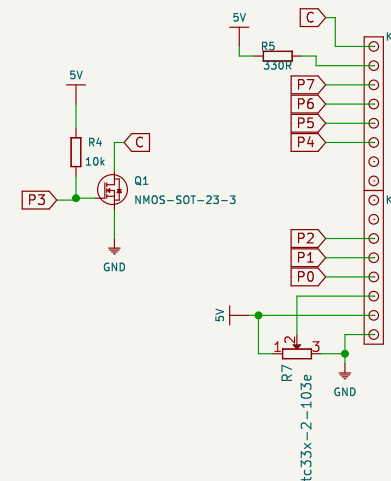
## easyC CONNECTOR & I2C HEADER



## I2C LEVEL TRANSLATOR

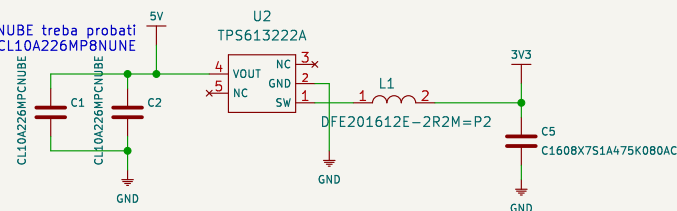


## LCD HEADER & BACKLIGHT MOSFET SWITCH

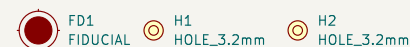


## BOOST CONVERTER 3V3->5V

ZAMJENA za CL10A226MPCNUBE treba probati CL10A226MP8NUNE



Stavljeni su 0805 footprinti za sva 3 kondenzatora jer su 0603 footprinti mali za te kondenzatore koji su veći od generic 0603C



Need help? [support.soldered.com](https://support.soldered.com) Store: [soldered.com](https://soldered.com) Custom PCBs: [pcb.soldered.com](https://pcb.soldered.com) Learn: [blog.soldered.com](https://blog.soldered.com)

# easyC LCD driver



Version: V1.1.1.

Date: 2021-06-09

Sheet: 1/1

[www.solde.red/333003](https://www.solde.red/333003)