

Update (2017-12-DEC)

Font End URL: <http://landlordrepairs.uk/preview/>

MY FB

1-Book local builders trusted by landlords just like you !

2- On the - Category I will send u the list of Builders categories

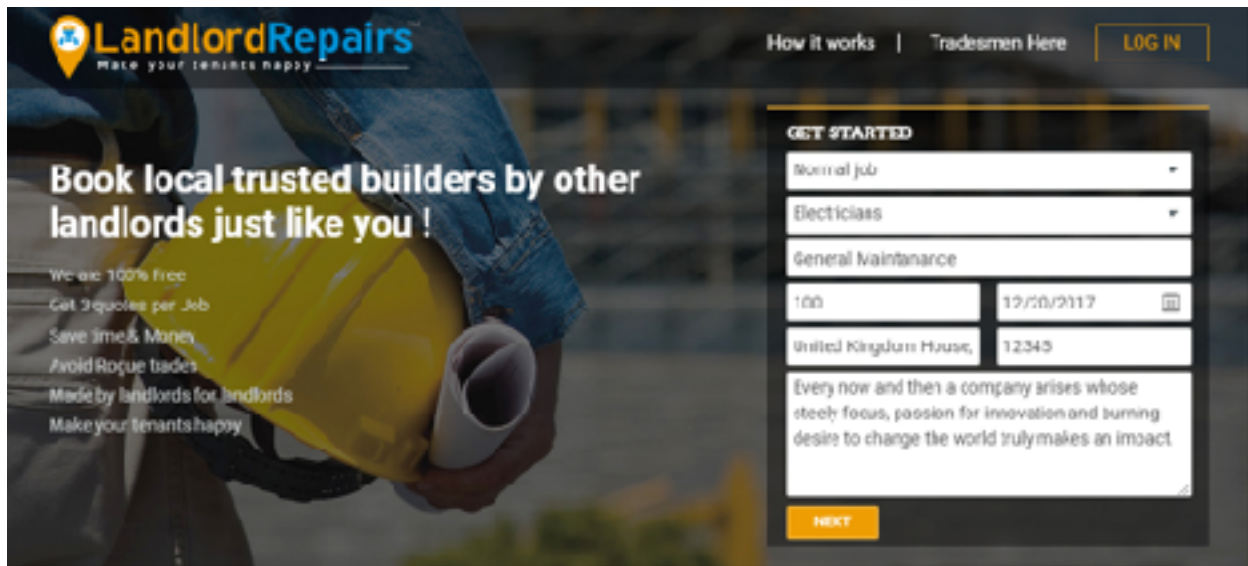
3-ON the United Kingdom - is possible to have cities or town ?

4— On the Zip Code — Can we change to — Post Code.

5- I do not see the , image icon ??

Infoware(2017-12-DEC)

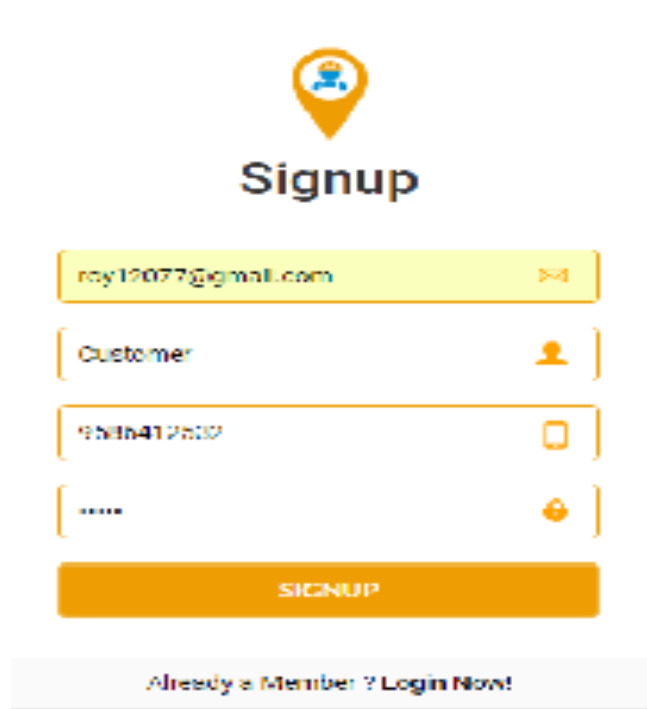
Customer Signup:



The screenshot shows the LandlordRepairs website interface. The header includes the logo, navigation links for 'How it works', 'Tradesmen Here', and a 'LOG IN' button. The main content area features a large banner with the text 'Book local trusted builders by other landlords just like you !' and a list of benefits: 'We are 100% free', 'Get 3 quotes per Job', 'Save time & Money', 'Avoid Rogue trades', 'Made by landlords for landlords', and 'Make your tenants happy'. On the right, there is a 'GET STARTED' form with fields for 'Normal job', 'Electricians', 'General Maintenance', '100', '12/10/2017', 'United Kingdom House', and '12345'. A 'NEXT' button is at the bottom of the form.

From home page any user can post any job by provide all details of job post form.

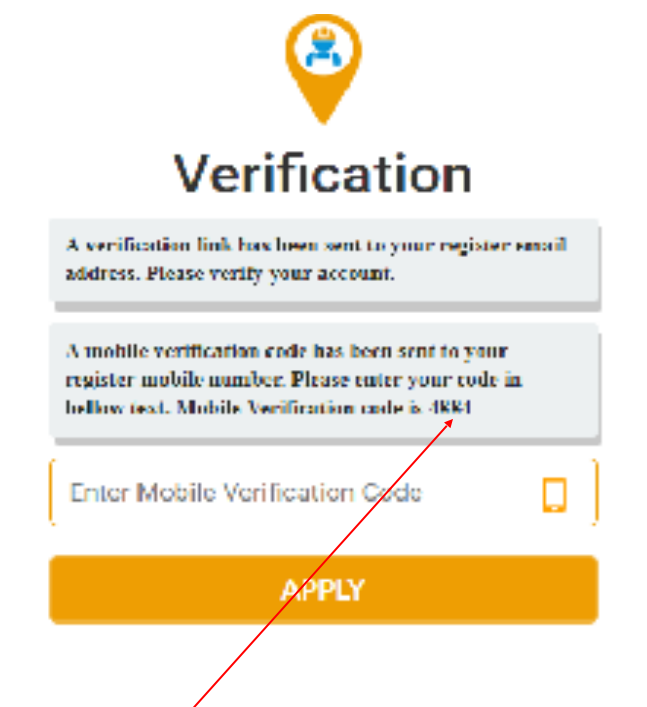
After fill up all job information click on next then this user go to the registration page for registration as a customer. If this user complete his/her registration then he/she will be the owner of the posted job and job status will be active. If the user does not complete his/her registration then the job status will be draft.



The Signup form features a yellow location pin icon with a person silhouette at the top. Below it is the title "Signup". The form contains four input fields: an email field with "roy12077@gmail.com" and an envelope icon, a role dropdown menu set to "Customer" with a person icon, a mobile number field with "95886412500" and a mobile phone icon, and a password field with "*****" and a lock icon. A large orange "SIGNUP" button is positioned below the fields. At the bottom, a light gray bar contains the text "Already a Member ? Login Now!" with "Login Now!" as a link.

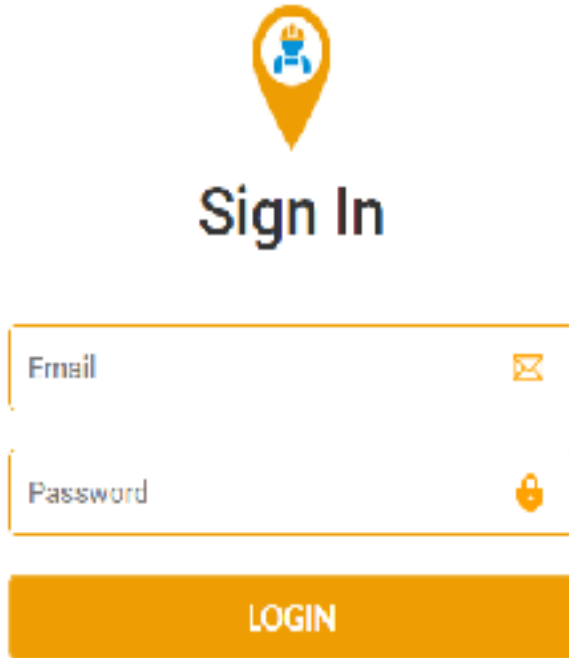
After fill up the registration form click on “SIGNUP” button then a verification mail has been sent to the register email address and a mobile verification code has been send to the register mobile number.

This register user need to verify his email address and verify his mobile number then the user can login in this site.



The Verification form features a yellow location pin icon with a person silhouette at the top. Below it is the title "Verification". The form contains two informational messages in gray boxes: "A verification link has been sent to your register email address. Please verify your account." and "A mobile verification code has been sent to your register mobile number. Please enter your code in below text. Mobile Verification code is :8884". Below these is an input field labeled "Enter Mobile Verification Code" with a mobile phone icon. A large orange "APPLY" button is at the bottom. A red arrow points from the bottom left towards the "APPLY" button.

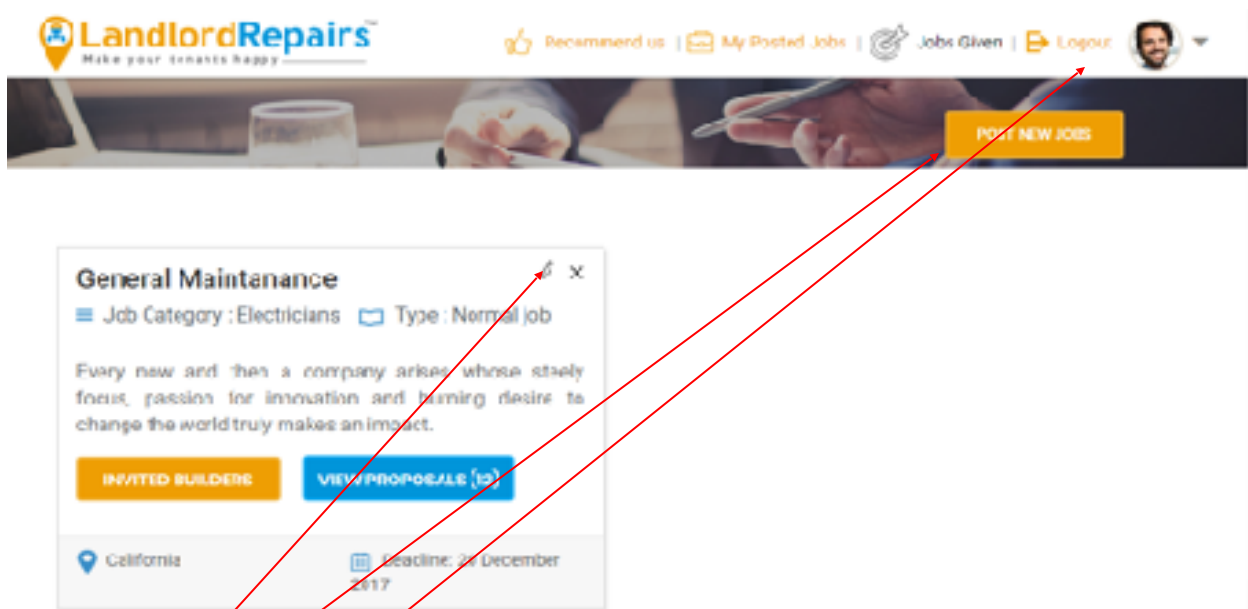
Enter the verification code into the bellow text and click on apply for mobile verification.



The image shows a 'Sign In' form. At the top is a yellow location pin icon with a blue person icon inside. Below it is the text 'Sign In' in a large, bold, black font. The form consists of two input fields: 'Email' with a yellow envelope icon on the right, and 'Password' with a yellow lock icon on the right. Below these fields is a large yellow button with the text 'LOGIN' in white, bold, uppercase letters.

Click on Login button for login in this site. Only the active user can login in this site.

After login as a customer the he can see his posted job from my post page.



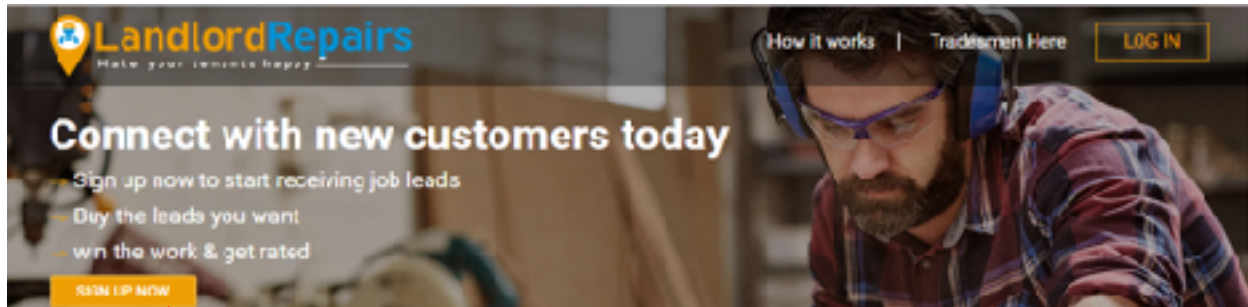
Click on “Post New Jobs” the popup will be opened from where user can post a new job.

Click on Edit icon for edit job.

Click on Logout for logout from this site.

Tradesmen Signup:

Click on “Tradesmen Here” from home page.



Click on signup button from tradesmen page for sign up as a Tradesmen.

Set-up your account

Title	Name	Role within the Business	Email Address
Mr. ▼	tradesmen	Partner ▼	tester123456789@gmail.com

Company details

Company Name	Primary Trade	Business Type
Kingdoms pro Ltd	Carpenters & Joiners ▼	Business Type 2 ▼

Contact Information

Mobile	Post Code	Address
1234567890	123	United Kingdom Drive, Austin, TX, Unit

Account Password

Password

NEXT >

Provide all information clicks on next button for identity verification.

Verify your Identity

A verification link has been sent to your register email address. Please verify your account.

A mobile verification code has been sent to your register mobile number. Please enter your code in below text. Verification Code 3364

Please verification Code

NEXT >

From identity verification page you can your mobile number. Enter the verification code into the bellow text and click on next for payment page.

1 Set-up your account

2 Verify your identity

3 Payment

Payment

Payment will be integrated for upcoming milestone.