

# Cucumber Report

19 Dec 2023, 16:16:04

Start : Dec 19, 4:13:32.985 pm

End : Dec 19, 4:16:03.506 pm

Duration : 2 m 30.521 s

Features

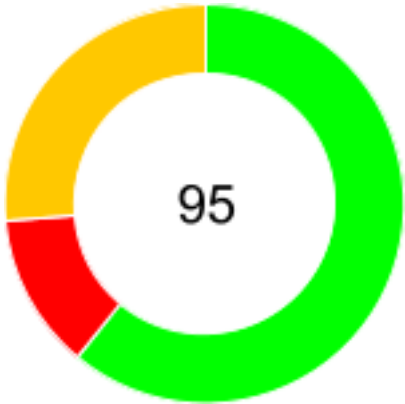
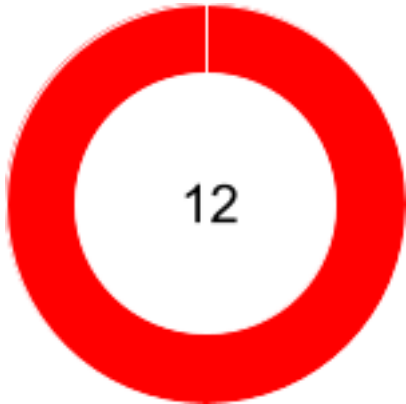
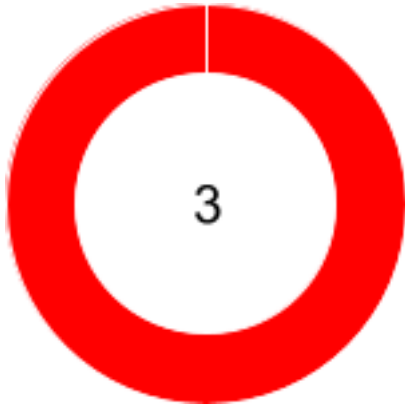
Scenarios

Steps

PASSED - 0  
FAILED - 3  
SKIPPED - 0

PASSED - 0  
FAILED - 12  
SKIPPED - 0

PASSED - 58  
FAILED - 12  
SKIPPED - 25

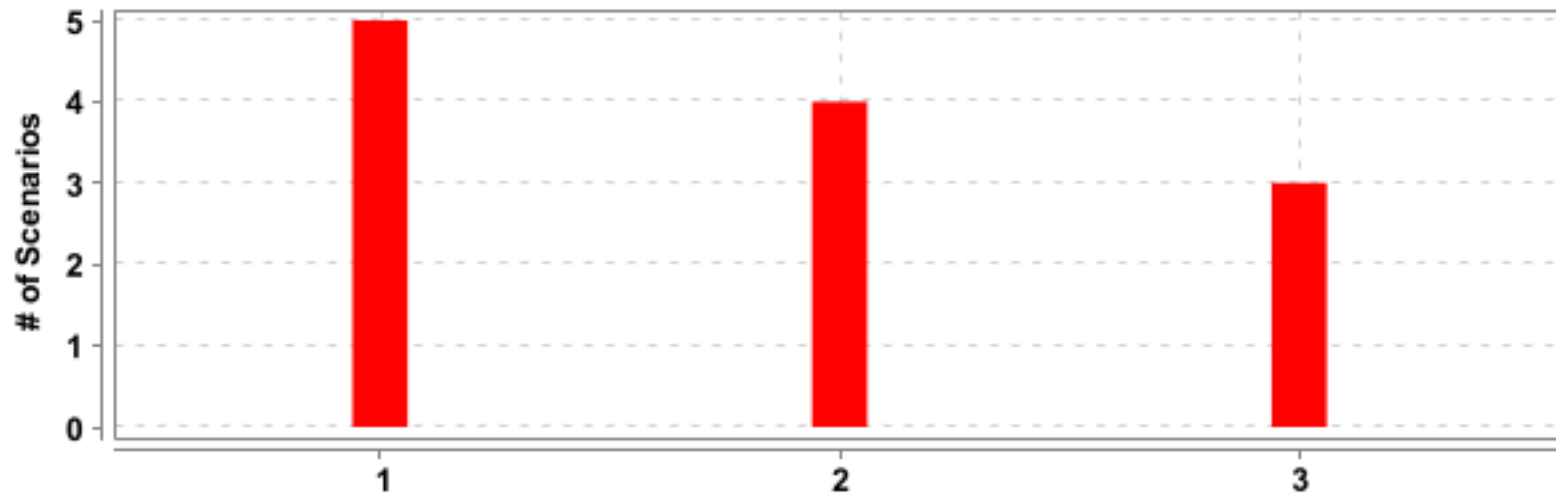


Feature		Scenario				Step			
Name	Duration	T	P	F	S	T	P	F	S
<u>Computer Page</u>	1 m 23.738 s	5	0	5	0	45	22	5	18
<u>Login Feature</u>	55.909 s	4	0	4	0	23	18	4	1
<u>Register Feature</u>	10.805 s	3	0	3	0	27	18	3	6

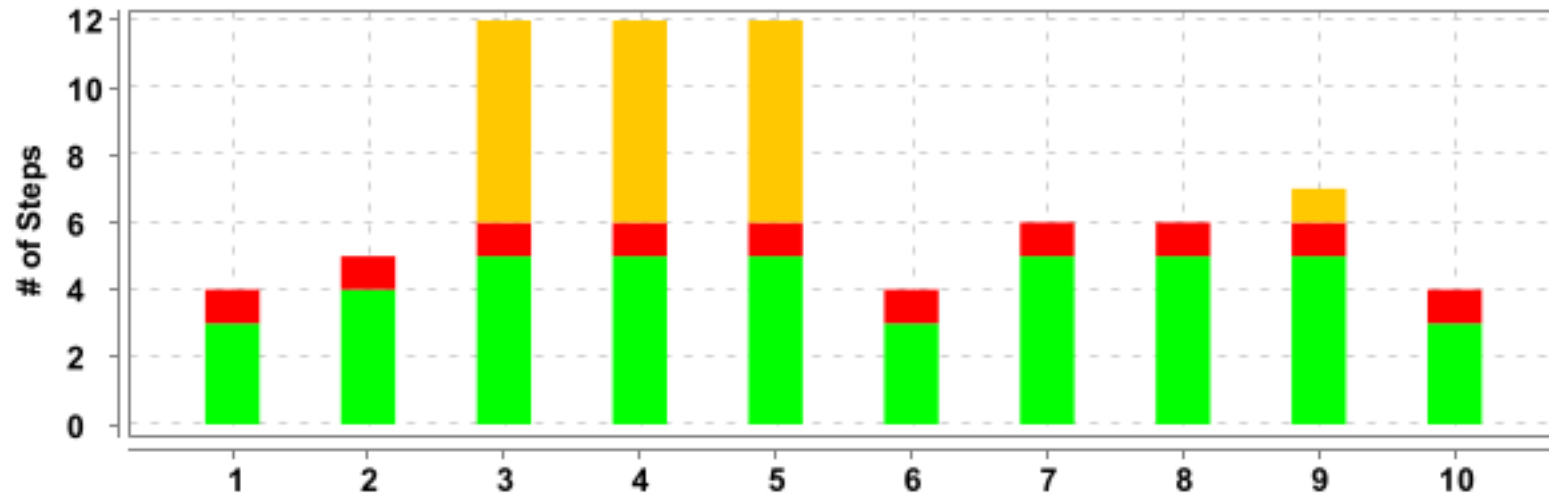
#	Feature Name	Scenario Name
1	<u>Computer Page</u>	<u>verifyUserShouldNavigateToComputerPageSuccessfully</u>
2		<u>verifyUserShouldNavigateToDesktopsPageSuccessfully</u>
3		<u>verifyThatUserShouldBuildYouOwnComputerAndAddThemToCartSuccessfully</u>
4		<u>verifyThatUserShouldBuildYouOwnComputerAndAddThemToCartSuccessfully</u>
5		<u>verifyThatUserShouldBuildYouOwnComputerAndAddThemToCartSuccessfully</u>
6	<u>Login Feature</u>	<u>userShouldNavigateToLoginPageSuccessfully.</u>
7		<u>Verify the error message with invalid credentials</u>
8		<u>verifyThatUserShouldLogInSuccessfullyWithValidCredentials.</u>
9		<u>VerifyThatUserShouldLogoutSuccessfully</u>
10	<u>Register Feature</u>	<u>verifyUserShouldNavigateToRegisterPageSuccessfully</u>

#	Feature Name	Scenario Name
11	<u>Register Feature</u>	<u>verifyThatFirstNameLastNameEmailPasswordAndConfirmPasswordFields-AreMandatory</u>
12		<u>verifyThatUserShouldCreateAccountSuccessfully</u>

<b>TAG</b>	<b>Scenario</b>				<b>Feature</b>			
<b>Name</b>	<b><i>T</i></b>	<b><i>P</i></b>	<b><i>F</i></b>	<b><i>S</i></b>	<b><i>T</i></b>	<b><i>P</i></b>	<b><i>F</i></b>	<b><i>S</i></b>
@author_NP	12	0	12	0	3	0	3	0
@smoke	6	0	6	0	3	0	3	0
@regression	12	0	12	0	3	0	3	0
@sanity	3	0	3	0	3	0	3	0



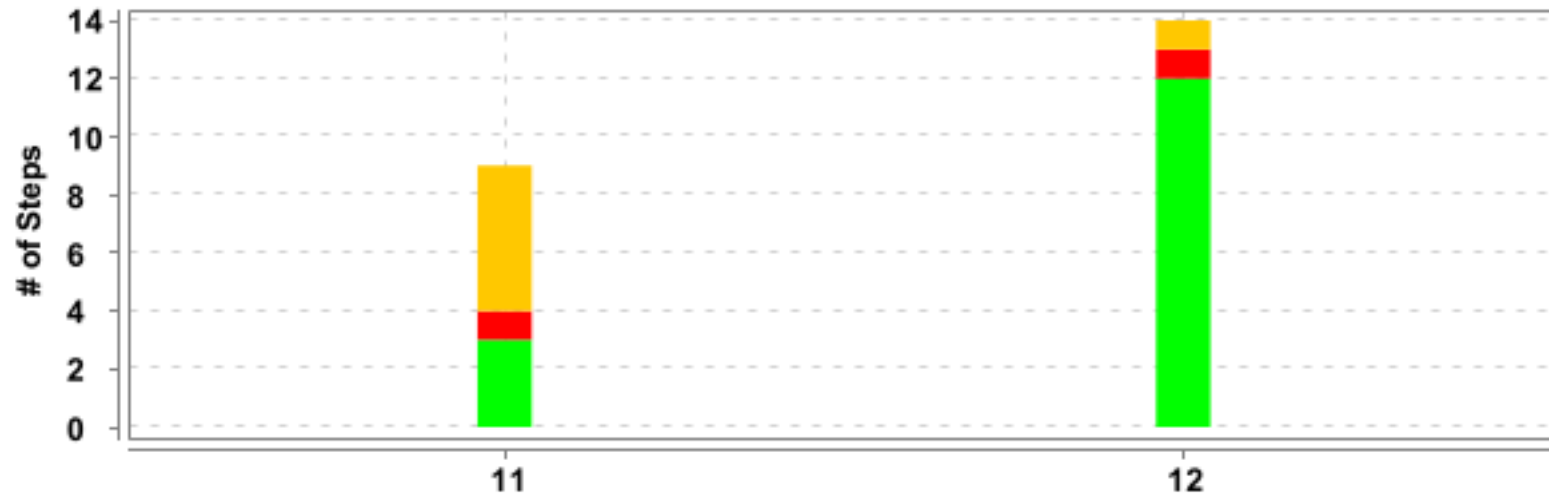
#	Feature Name	T	P	F	S	Duration
1	<u>Computer Page</u>	5	0	5	0	1 m 23.738 s
2	<u>Login Feature</u>	4	0	4	0	55.909 s
3	<u>Register Feature</u>	3	0	3	0	10.805 s



#	Feature Name	Scenario Name	T	P	F	S	Duration
1	<u>Computer Page</u>	<u>verifyUserShouldNavigateToComputerPageSuccessfully</u>	4	3	1	0	6.256 s
2		<u>verifyUserShouldNavigateToDesktopsPageSuccessfully</u>	5	4	1	0	4.337 s
3		<u>verifyThatUserShouldBuildYouOwnComputerAndAddThem-ToCartSuccessfully</u>	12	5	1	6	24.517 s
4		<u>verifyThatUserShouldBuildYouOwnComputerAndAddThem-ToCartSuccessfully</u>	12	5	1	6	23.881 s
5		<u>verifyThatUserShouldBuildYouOwnComputerAndAddThem-ToCartSuccessfully</u>	12	5	1	6	24.661 s
6	<u>Login Feature</u>	<u>userShouldNavigateToLoginPageSuccessFully.</u>	4	3	1	0	23.731 s
7		<u>Verify the error message with invalid credentials</u>	6	5	1	0	3.710 s
8		<u>verifyThatUserShouldLogInSuccessfullyWithValidCredentia-Is.</u>	6	5	1	0	4.209 s
9		<u>VerifyThatUserShouldLogOutSuccessFully</u>	7	5	1	1	24.237 s


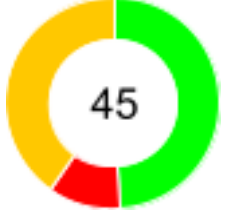
#	Feature Name	Scenario Name	T	P	F	S	Duration
10	<u>Register Feature</u>	<u>verifyUserShouldNavigateToRegisterPageSuccessfully</u>	4	3	1	0	3.514 s



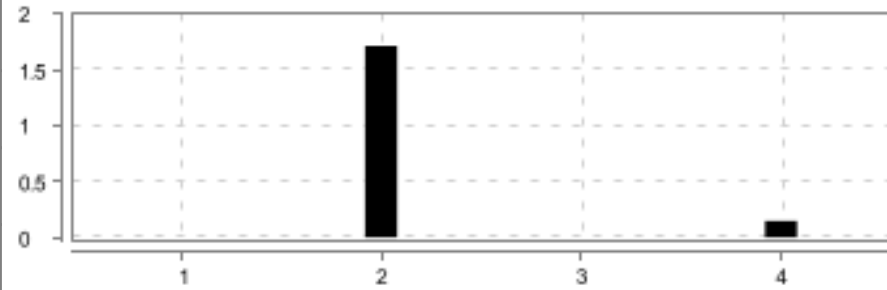



#	Feature Name	Scenario Name	T	P	F	S	Duration
11	<u>Register Feature</u>	<u>verifyThatFirstNameLastNameEmailPasswordAndConfirmPasswordFieldsAreMandatory</u>	9	3	1	5	3.058 s
12		<u>verifyThatUserShouldCreateAccountSuccessfully</u>	14	12	1	1	4.215 s

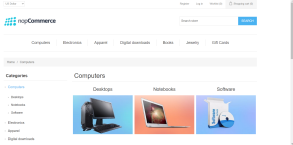
## Computer Page

<b>FAILED</b>	DURATION - 1 m 23.738 s	Scenarios Total - 5 Pass - 0 Fail - 5 Skip - 0		Steps Total - 45 Pass - 22 Fail - 5 Skip - 18	
/ 4:13:32.985 pm // 4:14:56.723 pm /					

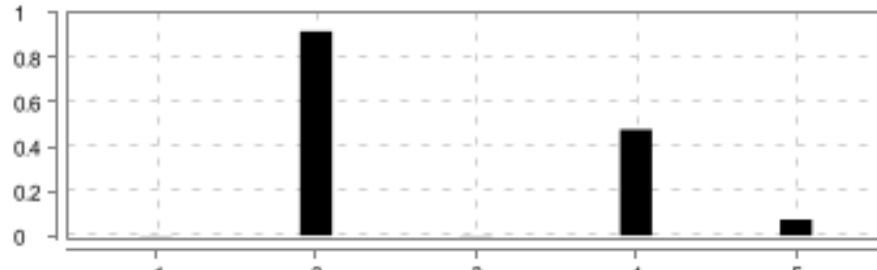

## verifyUserShouldNavigateToComputerPageSuccessfully

<div>FAILED</div> <div>DURATION - 6.256 s</div>		<div></div>	<div>Steps</div> <div>Total - 4</div> <div>Pass - 3</div> <div>Fail - 1</div> <div>Skip - 0</div>	<div></div>
<div>/ 4:13:32.989 pm // 4:13:39.245 pm /</div>				
<div>Computer Page</div>				
<div>@author_NP @smoke @regression @sanity</div>				

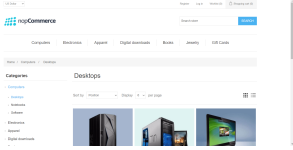
#	Step / Hook Details	Status	Duration
1	Given I am on homepage	PASSED	0.001 s
2	When I click on Computer tab	PASSED	1.716 s
3	Then Navigate to Computer Page	PASSED	0.000 s
4	And Verify "Computer" text is displayed in computer tab java.lang.AssertionError: Text is not displayed expected [Computer] but found [Computers] at org.testng.Assert.fail(Assert.java:111) at org.testng.Assert.failNotEquals(Assert.java:1578) at org.testng.Assert.assertEqualsImpl(Assert.java:150) at org.testng.Assert.assertEquals(Assert.java:132) at org.testng.Assert.assertEquals(Assert.java:656) at com.nopcommerce.demo.steps.ComputerPageSteps.verifyTextIsDisplayedInComputerTab(ComputerPageSteps.java:69) at ?.Verify "Computer" text is displayed in computer tab(file:///C:/Users/patel/IdeaProjects/com-nopcommerce-cucumber-sw06/src/test/resources/features/computerpage.feature:10) * Not displayable characters are replaced by '?'.	FAILED	0.146 s
	AFTER - com.nopcommerce.demo.steps.Hooks.tearDown(io.cucumber.java.Scenario)	PASSED	0.630 s
	verifyUserShouldNavigateToComputerPageSuccessfully		

#	Step / Hook Details	Status	Duration
			

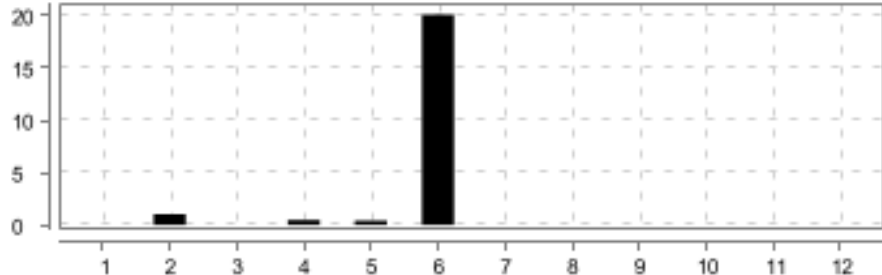
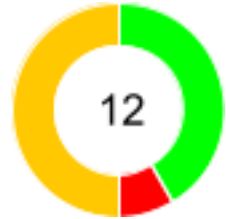
### verifyUserShouldNavigateToDesktopsPageSuccessfully

<div>FAILED</div> <div>DURATION - 4.337 s</div>		<div></div>	<div>Steps</div> <div>Total - 5</div> <div>Pass - 4</div> <div>Fail - 1</div> <div>Skip - 0</div>	<div></div>
/ 4:13:39.283 pm // 4:13:43.620 pm /				
Computer Page				
@author_NP @smoke @regression				

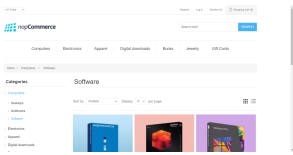
#	Step / Hook Details	Status	Duration
1	Given I am on homepage	PASSED	0.001 s
2	When I click on Computer tab	PASSED	0.918 s
3	Then Navigate to Computer Page	PASSED	0.001 s
4	And I click on Desktop link	PASSED	0.476 s
5	And Verify "Desktop" text is displayed in desktop tab	FAILED	0.072 s
	<pre>java.lang.AssertionError: Text not displayed expected [Desktop] but found [Desktops]     at org.testng.Assert.fail(Assert.java:111)     at org.testng.Assert.failNotEquals(Assert.java:1578)     at org.testng.Assert.assertEqualsImpl(Assert.java:150)     at org.testng.Assert.assertEquals(Assert.java:132)     at org.testng.Assert.assertEquals(Assert.java:656)     at com.nopcommerce.demo.steps.ComputerPageSteps.verifyTextIsDisplayedInDesktopTab(ComputerPageSteps.java:74)     at ?.Verify "Desktop" text is displayed in desktop tab(file:///C:/Users/patel/IdeaProjects/com-nopcommerce-cucumber-sw06/src/test/resources/features/computerpage.feature:18)     * Not displayable characters are replaced by '?'. </pre>		
	AFTER - com.nopcommerce.demo.steps.Hooks.tearDown(io.cucumber.java.Scenario)	PASSED	0.475 s
	verifyUserShouldNavigateToDesktopsPageSuccessfully		

#	Step / Hook Details	Status	Duration
			

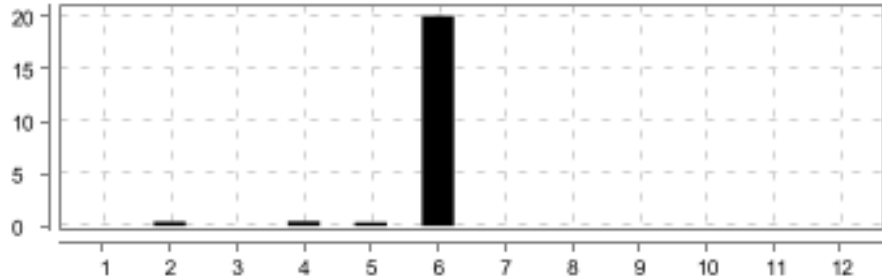
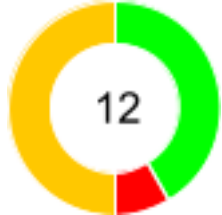
## verifyThatUserShouldBuildYouOwnComputerAndAddThemToCartSuccessfully

<div>FAILED</div> <div>DURATION - 24.517 s</div>		<div></div>	<div>Steps</div> <div>Total - 12</div> <div>Pass - 5</div> <div>Fail - 1</div> <div>Skip - 6</div>	<div></div>
<div>/ 4:13:43.640 pm // 4:14:08.157 pm /</div>				
<div>Computer Page</div>				
<div>@author_NP @regression</div>				

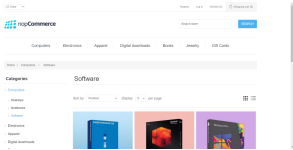
#	Step / Hook Details	Status	Duration
1	Given I am on homepage	PASSED	0.000 s
2	When I click on Computer tab	PASSED	1.042 s
3	Then Navigate to Computer Page	PASSED	0.000 s
4	And I click on Desktop link	PASSED	0.472 s
5	And Click on product name "Build your own computer"	PASSED	0.405 s
6	And Select processor "2.2 GHz Intel Pentium Dual-Core E2200"	FAILED	20.087 s
	<pre>org.openqa.selenium.NoSuchElementException: no such element: Unable to locate element: {"method":"css selector","selector":"#product_attribute_1"} (Session info: chrome=120.0.6099.110) For documentation on this error, please visit: https://www.selenium.dev/documentation/webdriver/troubleshooting/errors#no-such-element-exception Build info: version: '4.16.0', revision: '15400459dd' System info: os.name: 'Windows 11', os.arch: 'amd64', os.version: '10.0', java.version: '17.0.8' Driver info: org.openqa.selenium.chrome.ChromeDriver Command: [2f7e6f39af3fffaae1015664c4afa8a2, findElement {using=id, value=product_attribute_1}] Capabilities {acceptInsecureCerts: false, browserName: chrome, browserVersion: 120.0.6099.110, chrome: {chromedriverVersion: 120.0.6099.109 (3419140ab66..., userDataDir: C:\Users\patel\AppData\Loca..., fedcm:accounts: true, goog:chromeOptions: {debuggerAddress: localhost:63015}, networkConnectionEnabled: false, pageLoadStrategy: normal, platformName: windows, proxy: Proxy(), se:cdp: ws://localhost:63015/devtoo..., se:cdpVersion: 120.0.6099.110, setWindowRect: true, strictFileInteractability: false, timeouts: {implicit: 0, pageLoad: 300000, script: 30000}, unhandledPromptBehavior: dismiss and notify, webauthn:extension:credBlob: true, webauthn:extension:largeBlob: true, webauthn:extension:minPinLength: true, webauthn:extension:prf: true, webauthn:virtualAuthenticators: true} Session ID: 2f7e6f39af3fffaae1015664c4afa8a2     at java.base/jdk.internal.reflect.NativeConstructorAccessorImpl.newInstance0(Native Method)     at java.base/jdk.internal.reflect.NativeConstructorAccessorImpl.newInstance(NativeConstructorAccessorImpl.java:77)     at java.base/jdk.internal.reflect.DelegatingConstructorAccessorImpl.newInstance(DelegatingConstructorAccessorImpl.java:45)</pre>		

#	Step / Hook Details	Status	Duration
	<pre> at java.base/java.lang.reflect.Constructor.newInstanceWithCaller(Constructor.java:499) at java.base/java.lang.reflect.Constructor.newInstance(Constructor.java:480) at org.openqa.selenium.remote.codec.w3c.W3CHttpResponseCodec.createException(W3CHttpResponseCodec.java:200) at org.openqa.selenium.remote.codec.w3c.W3CHttpResponseCodec.decode(W3CHttpResponseCodec.java:133) at org.openqa.selenium.remote.codec.w3c.W3CHttpResponseCodec.decode(W3CHttpResponseCodec.java:52) at org.openqa.selenium.remote.HttpCommandExecutor.execute(HttpCommandExecutor.java:191) at org.openqa.selenium.remote.service.DriverCommandExecutor.invokeExecute(DriverCommandExecutor.java:200) at org.openqa.selenium.remote.service.DriverCommandExecutor.execute(DriverCommandExecutor.java:175) at org.openqa.selenium.remote.RemoteWebDriver.execute(RemoteWebDriver.java:523) at org.openqa.selenium.remote.ElementLocation\$ElementFinder\$2.findElement(ElementLocation.java:165) at org.openqa.selenium.remote.ElementLocation.findElement(ElementLocation.java:66) at org.openqa.selenium.remote.RemoteWebDriver.findElement(RemoteWebDriver.java:360) at org.openqa.selenium.remote.RemoteWebDriver.findElement(RemoteWebDriver.java:354) at org.openqa.selenium.support.pagefactory.DefaultElementLocator.findElement(DefaultElementLocator.java:68) at org.openqa.selenium.support.pagefactory.internal.LocatingElementHandler.invoke(LocatingElementHandler.java:38) at jdk.proxy2/jdk.proxy2.\$Proxy29.getTagName(Unknown Source) at org.openqa.selenium.support.ui.Select.&lt;init&gt;(Select.java:43) at com.nopcommerce.demo.utility.Utility.selectByVisibleTextFromDropDown(Utility.java:147) at com.nopcommerce.demo.pages.BuildYourOwnComputerPage.selectProcessor(BuildYourOwnComputerPage.java:57) at com.nopcommerce.demo.steps.ComputerPageSteps.selectProcessor(ComputerPageSteps.java:33) at ?.Select processor "2.2 GHz Intel Pentium Dual-Core E2200"(file:///C:/Users/patel/IdeaProjects/com-nopcommerce-cucumber-sw06/src/test/resources/features/computerpage.feature:27) * Not displayable characters are replaced by '?'. </pre>		
7	And Select RAM "2 GB"	SKIPPED	0.000 s
8	And Select HDD "320 GB"	SKIPPED	0.000 s
9	And Select OS "Vista Home [+\$50.00]"	SKIPPED	0.000 s
10	And Select Software "Microsoft Office [+\$50.00]"	SKIPPED	0.000 s
11	And Click on "ADD TO CART" Button	SKIPPED	0.000 s
12	And Verify "The product has been added to your shopping cart" message is displayed	SKIPPED	0.000 s
	AFTER - com.nopcommerce.demo.steps.Hooks.tearDown(io.cucumber.java.Scenario)	PASSED	0.430 s
	verifyThatUserShouldBuildYouOwnComputerAndAddThemToCartSuccessfully		
			

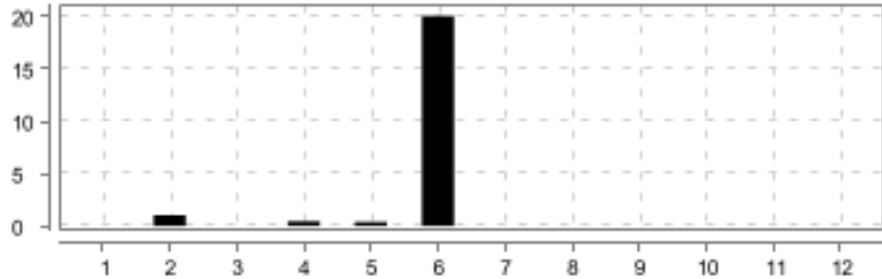
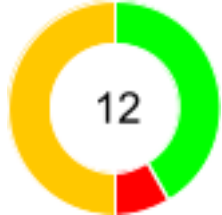
**verifyThatUserShouldBuildYouOwnComputerAndAddThemToCartSuccessfully**

<div>FAILED</div> <div>DURATION - 23.881 s</div>		<div></div>	<div>Steps</div> <div>Total - 12</div> <div>Pass - 5</div> <div>Fail - 1</div> <div>Skip - 6</div>	<div></div>
<div>/ 4:14:08.172 pm // 4:14:32.053 pm /</div>				
<div>Computer Page</div>				
<div>@author_NP @regression</div>				

#	Step / Hook Details	Status	Duration
1	Given I am on homepage	PASSED	0.000 s
2	When I click on Computer tab	PASSED	0.416 s
3	Then Navigate to Computer Page	PASSED	0.001 s
4	And I click on Desktop link	PASSED	0.431 s
5	And Click on product name "Build your own computer"	PASSED	0.358 s
6	And Select processor "2.5 GHz Intel Pentium Dual-Core E2200 [+\$15.00]"	FAILED	20.070 s
	<p>org.openqa.selenium.NoSuchElementException: no such element: Unable to locate element: {"method":"css selector","selector":"#product_attribute_1"} (Session info: chrome=120.0.6099.110) For documentation on this error, please visit: <a href="https://www.selenium.dev/documentation/webdriver/troubleshooting/errors#no-such-element-exception">https://www.selenium.dev/documentation/webdriver/troubleshooting/errors#no-such-element-exception</a> Build info: version: '4.16.0', revision: '15400459dd*' System info: os.name: 'Windows 11', os.arch: 'amd64', os.version: '10.0', java.version: '17.0.8' Driver info: org.openqa.selenium.chrome.ChromeDriver Command: [5d3da2ee86c3b59aae3e0db1b8ab5e93, findElement {using=id, value=product_attribute_1}] Capabilities {acceptInsecureCerts: false, browserName: chrome, browserVersion: 120.0.6099.110, chrome: {chromedriverVersion: 120.0.6099.109 (3419140ab66..., userDataDir: C:\Users\patel\AppData\Loca...}, fedcm:accounts: true, goog:chromeOptions: {debuggerAddress: localhost:63057}, networkConnectionEnabled: false, pageLoadStrategy: normal, platformName: windows, proxy: Proxy(), se:cdp: ws://localhost:63057/devtoo..., se:cdpVersion: 120.0.6099.110, setWindowRect: true, strictFileInteractability: false, timeouts: {implicit: 0, pageLoad: 300000, script: 30000}, unhandledPromptBehavior: dismiss and notify, webauthn:extension:credBlob: true, webauthn:extension:largeBlob: true, webauthn:extension:minPinLength: true, webauthn:extension:prf: true, webauthn:virtualAuthenticators: true} Session ID: 5d3da2ee86c3b59aae3e0db1b8ab5e93</p> <p>at java.base/jdk.internal.reflect.NativeConstructorAccessorImpl.newInstance0(Native Method)  at java.base/jdk.internal.reflect.NativeConstructorAccessorImpl.newInstance(NativeConstructorAccessorImpl.java:77)  at java.base/jdk.internal.reflect.DelegatingConstructorAccessorImpl.newInstance(DelegatingConstructorAccessorImpl.java:45)  at java.base/java.lang.reflect.Constructor.newInstanceWithCaller(Constructor.java:499)  at java.base/java.lang.reflect.Constructor.newInstance(Constructor.java:480)  at org.openqa.selenium.remote.codec.w3c.W3CHttpResponseCodec.createException(W3CHttpResponseCodec.java:200)  at org.openqa.selenium.remote.codec.w3c.W3CHttpResponseCodec.decode(W3CHttpResponseCodec.java:133)  at org.openqa.selenium.remote.codec.w3c.W3CHttpResponseCodec.decode(W3CHttpResponseCodec.java:52)  at org.openqa.selenium.remote.HttpCommandExecutor.execute(HttpCommandExecutor.java:191)  at org.openqa.selenium.remote.service.DriverCommandExecutor.invokeExecute(DriverCommandExecutor.java:200)  at org.openqa.selenium.remote.service.DriverCommandExecutor.execute(DriverCommandExecutor.java:175)  at org.openqa.selenium.remote.RemoteWebDriver.execute(RemoteWebDriver.java:523)</p>		

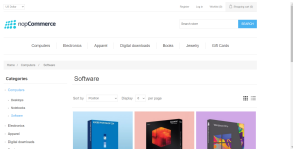
#	Step / Hook Details	Status	Duration
	<pre> at org.openqa.selenium.remote.ElementLocation\$ElementFinder\$2.findElement(ElementLocation.java:165) at org.openqa.selenium.remote.ElementLocation.findElement(ElementLocation.java:66) at org.openqa.selenium.remote.RemoteWebDriver.findElement(RemoteWebDriver.java:360) at org.openqa.selenium.remote.RemoteWebDriver.findElement(RemoteWebDriver.java:354) at org.openqa.selenium.support.pagefactory.DefaultElementLocator.findElement(DefaultElementLocator.java:68) at org.openqa.selenium.support.pagefactory.internal.LocatingElementHandler.invoke(LocatingElementHandler.java:38) at jdk.proxy2/jdk.proxy2.\$Proxy29.getTagName(Unknown Source) at org.openqa.selenium.support.ui.Select.&lt;init&gt;(Select.java:43) at com.nopcommerce.demo.utility.Utility.selectByVisibleTextFromDropDown(Utility.java:147) at com.nopcommerce.demo.pages.BuildYourOwnComputerPage.selectProcessor(BuildYourOwnComputerPage.java:57) at com.nopcommerce.demo.steps.ComputerPageSteps.selectProcessor(ComputerPageSteps.java:33) at ?.Select processor "2.5 GHz Intel Pentium Dual-Core E2200 [+\$15.00]"(file:///C:/Users/patel/IdeaProjects/com-nopcommerce-cucumber-sw06/src/test/resources/features/computerpage.feature:27) * Not displayable characters are replaced by '?'. </pre>		
7	And Select RAM "4GB [+\$20.00]"	SKIPPED	0.001 s
8	And Select HDD "400 GB [+\$100.00]"	SKIPPED	0.000 s
9	And Select OS "Vista Premium [+\$60.00]"	SKIPPED	0.000 s
10	And Select Software "Acrobat Reader [+\$10.00]"	SKIPPED	0.000 s
11	And Click on "ADD TO CART" Button	SKIPPED	0.001 s
12	And Verify "The product has been added to your shopping cart" message is displayed	SKIPPED	0.000 s
	AFTER - com.nopcommerce.demo.steps.Hooks.tearDown(io.cucumber.java.Scenario)	PASSED	0.390 s
	verifyThatUserShouldBuildYouOwnComputerAndAddThemToCartSuccessfully		
			

**verifyThatUserShouldBuildYouOwnComputerAndAddThemToCartSuccessfully**


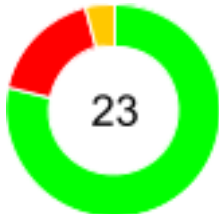
<div>FAILED</div> <div>DURATION - 24.661 s</div>		<div></div>	<div>Steps</div> <div>Total - 12</div> <div>Pass - 5</div> <div>Fail - 1</div> <div>Skip - 6</div>	<div></div>
<div>/ 4:14:32.062 pm // 4:14:56.723 pm /</div>				
<div>Computer Page</div>				
<div>@author_NP @regression</div>				

#	Step / Hook Details	Status	Duration
1	Given I am on homepage	PASSED	0.001 s
2	When I click on Computer tab	PASSED	1.034 s
3	Then Navigate to Computer Page	PASSED	0.001 s
4	And I click on Desktop link	PASSED	0.437 s
5	And Click on product name "Build your own computer"	PASSED	0.381 s
6	And Select processor "2.5 GHz Intel Pentium Dual-Core E2200 [+\$15.00]"	FAILED	20.059 s
	<p>org.openqa.selenium.NoSuchElementException: no such element: Unable to locate element: {"method":"css selector","selector":"#product_attribute_1"} (Session info: chrome=120.0.6099.110) For documentation on this error, please visit: <a href="https://www.selenium.dev/documentation/webdriver/troubleshooting/errors#no-such-element-exception">https://www.selenium.dev/documentation/webdriver/troubleshooting/errors#no-such-element-exception</a> Build info: version: '4.16.0', revision: '15400459dd*' System info: os.name: 'Windows 11', os.arch: 'amd64', os.version: '10.0', java.version: '17.0.8' Driver info: org.openqa.selenium.chrome.ChromeDriver Command: [2c4fd5281312a241509ce8bb840a25d9, findElement {using=id, value=product_attribute_1}] Capabilities {acceptInsecureCerts: false, browserName: chrome, browserVersion: 120.0.6099.110, chrome: {chromedriverVersion: 120.0.6099.109 (3419140ab66..., userDataDir: C:\Users\patel\AppData\Loca...}, fedcm:accounts: true, goog:chromeOptions: {debuggerAddress: localhost:63100}, networkConnectionEnabled: false, pageLoadStrategy: normal, platformName: windows, proxy: Proxy(), se:cdp: ws://localhost:63100/devtoo..., se:cdpVersion: 120.0.6099.110, setWindowRect: true, strictFileInteractability: false, timeouts: {implicit: 0, pageLoad: 300000, script: 30000}, unhandledPromptBehavior: dismiss and notify, webauthn:extension:credBlob: true, webauthn:extension:largeBlob: true, webauthn:extension:minPinLength: true, webauthn:extension:prf: true, webauthn:virtualAuthenticators: true} Session ID: 2c4fd5281312a241509ce8bb840a25d9</p> <p>at java.base/jdk.internal.reflect.NativeConstructorAccessorImpl.newInstance0(Native Method)  at java.base/jdk.internal.reflect.NativeConstructorAccessorImpl.newInstance(NativeConstructorAccessorImpl.java:77)  at java.base/jdk.internal.reflect.DelegatingConstructorAccessorImpl.newInstance(DelegatingConstructorAccessorImpl.java:45)  at java.base/java.lang.reflect.Constructor.newInstanceWithCaller(Constructor.java:499)  at java.base/java.lang.reflect.Constructor.newInstance(Constructor.java:480)  at org.openqa.selenium.remote.codec.w3c.W3CHttpResponseCodec.createException(W3CHttpResponseCodec.java:200)  at org.openqa.selenium.remote.codec.w3c.W3CHttpResponseCodec.decode(W3CHttpResponseCodec.java:133)  at org.openqa.selenium.remote.codec.w3c.W3CHttpResponseCodec.decode(W3CHttpResponseCodec.java:52)  at org.openqa.selenium.remote.HttpCommandExecutor.execute(HttpCommandExecutor.java:191)  at org.openqa.selenium.remote.service.DriverCommandExecutor.invokeExecute(DriverCommandExecutor.java:200)  at org.openqa.selenium.remote.service.DriverCommandExecutor.execute(DriverCommandExecutor.java:175)  at org.openqa.selenium.remote.RemoteWebDriver.execute(RemoteWebDriver.java:523)</p>		



#	Step / Hook Details	Status	Duration
	<pre> at org.openqa.selenium.remote.ElementLocation\$ElementFinder\$2.findElement(ElementLocation.java:165) at org.openqa.selenium.remote.ElementLocation.findElement(ElementLocation.java:66) at org.openqa.selenium.remote.RemoteWebDriver.findElement(RemoteWebDriver.java:360) at org.openqa.selenium.remote.RemoteWebDriver.findElement(RemoteWebDriver.java:354) at org.openqa.selenium.support.pagefactory.DefaultElementLocator.findElement(DefaultElementLocator.java:68) at org.openqa.selenium.support.pagefactory.internal.LocatingElementHandler.invoke(LocatingElementHandler.java:38) at jdk.proxy2/jdk.proxy2.\$Proxy29.getTagName(Unknown Source) at org.openqa.selenium.support.ui.Select.&lt;init&gt;(Select.java:43) at com.nopcommerce.demo.utility.Utility.selectByVisibleTextFromDropDown(Utility.java:147) at com.nopcommerce.demo.pages.BuildYourOwnComputerPage.selectProcessor(BuildYourOwnComputerPage.java:57) at com.nopcommerce.demo.steps.ComputerPageSteps.selectProcessor(ComputerPageSteps.java:33) at ?.Select processor "2.5 GHz Intel Pentium Dual-Core E2200 [+\$15.00]"(file:///C:/Users/patel/IdeaProjects/com-nopcommerce-cucumber-sw06/src/test/resources/features/computerpage.feature:27) * Not displayable characters are replaced by '?'. </pre>		
7	And Select RAM "8GB [+\$60.00]"	SKIPPED	0.001 s
8	And Select HDD "320 GB"	SKIPPED	0.000 s
9	And Select OS "Vista Home [+\$50.00]"	SKIPPED	0.000 s
10	And Select Software "Total Commander [+\$5.00]"	SKIPPED	0.000 s
11	And Click on "ADD TO CART" Button	SKIPPED	0.000 s
12	And Verify "The product has been added to your shopping cart" message is displayed	SKIPPED	0.001 s
	AFTER - com.nopcommerce.demo.steps.Hooks.tearDown(io.cucumber.java.Scenario)	PASSED	0.363 s
	verifyThatUserShouldBuildYouOwnComputerAndAddThemToCartSuccessfully		
			

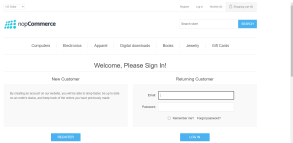
## Login Feature

FAILED		DURATION - 55.909 s		Scenarios Total - 4 Pass - 0 Fail - 4 Skip - 0		Steps Total - 23 Pass - 18 Fail - 4 Skip - 1	
/ 4:14:56.738 pm // 4:15:52.647 pm /							

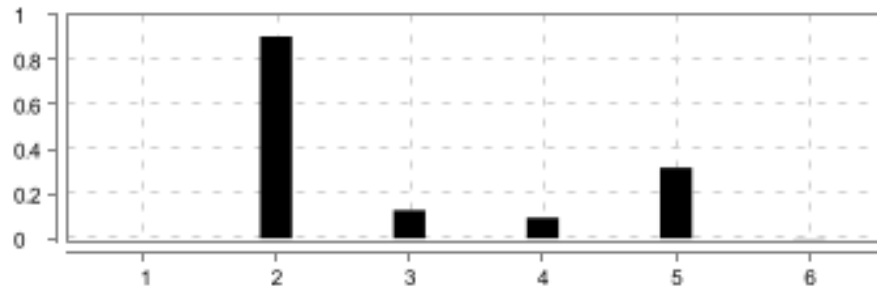

**userShouldNavigateToLoginPageSuccessfully.**

<div>FAILED</div> <div>DURATION - 23.731 s</div>		<table border="1"><thead><tr><th>Step</th><th>Count</th></tr></thead><tbody><tr><td>1</td><td>0</td></tr><tr><td>2</td><td>1</td></tr><tr><td>3</td><td>0</td></tr><tr><td>4</td><td>20</td></tr></tbody></table>	Step	Count	1	0	2	1	3	0	4	20	<div>Steps</div> <div>Total - 4</div> <div>Pass - 3</div> <div>Fail - 1</div> <div>Skip - 0</div>	
Step	Count													
1	0													
2	1													
3	0													
4	20													
/ 4:14:56.738 pm // 4:15:20.469 pm /														
Login Feature														
@author_NP @smoke @regression @sanity														

#	Step / Hook Details	Status	Duration
1	Given I am on homepage	PASSED	0.000 s
2	When I click on login link	PASSED	0.992 s
3	Then Navigate to LoginPage	PASSED	0.001 s
4	And verify that "Welcome, Please Sign In!" message is display  org.openqa.selenium.NoSuchElementException: no such element: Unable to locate element: {"method":"xpath","selector":"//div[@class='message-error validation-summary-errors']"} (Session info: chrome=120.0.6099.110) For documentation on this error, please visit: <a href="https://www.selenium.dev/documentation/webdriver/troubleshooting/errors#no-such-element-exception">https://www.selenium.dev/documentation/webdriver/troubleshooting/errors#no-such-element-exception</a> Build info: version: '4.16.0', revision: '15400459dd*' System info: os.name: 'Windows 11', os.arch: 'amd64', os.version: '10.0', java.version: '17.0.8' Driver info: org.openqa.selenium.chrome.ChromeDriver Command: [42b972e2e9dc91a39c75ca03e96e1411, findElement {using=xpath, value=//div[@class='message-error validation-summary-errors']}] Capabilities {acceptInsecureCerts: false, browserName: chrome, browserVersion: 120.0.6099.110, chrome: {chromedriverVersion: 120.0.6099.109 (3419140ab66..., userDataDir: C:\Users\patel\AppData\Loca..., fedcm:accounts: true, goog:chromeOptions: {debuggerAddress: localhost:63148}, networkConnectionEnabled: false, pageLoadStrategy: normal, platformName: windows, proxy: Proxy(), se:cdp: ws://localhost:63148/devtoo..., se:cdpVersion: 120.0.6099.110, setWindowRect: true, strictFileInteractability: false, timeouts: {implicit: 0, pageLoad: 300000, script: 30000}, unhandledPromptBehavior: dismiss and notify, webauthn:extension:credBlob: true, webauthn:extension:largeBlob: true, webauthn:extension:minPinLength: true, webauthn:extension:prf: true, webauthn:virtualAuthenticators: true} Session ID: 42b972e2e9dc91a39c75ca03e96e1411 at java.base/jdk.internal.reflect.NativeConstructorAccessorImpl.newInstance0(Native Method) at java.base/jdk.internal.reflect.NativeConstructorAccessorImpl.newInstance(NativeConstructorAccessorImpl.java:77) at java.base/jdk.internal.reflect.DelegatingConstructorAccessorImpl.newInstance(DelegatingConstructorAccessorImpl.java:45) at java.base/java.lang.reflect.Constructor.newInstanceWithCaller(Constructor.java:499) at java.base/java.lang.reflect.Constructor.newInstance(Constructor.java:480) at org.openqa.selenium.remote.codec.w3c.W3CHttpResponseCodec.createException(W3CHttpResponseCodec.java:200) at org.openqa.selenium.remote.codec.w3c.W3CHttpResponseCodec.decode(W3CHttpResponseCodec.java:133) at org.openqa.selenium.remote.codec.w3c.W3CHttpResponseCodec.decode(W3CHttpResponseCodec.java:52) at org.openqa.selenium.remote.HttpCommandExecutor.execute(HttpCommandExecutor.java:191) at org.openqa.selenium.remote.service.DriverCommandExecutor.invokeExecute(DriverCommandExecutor.java:200) at org.openqa.selenium.remote.service.DriverCommandExecutor.execute(DriverCommandExecutor.java:175) at org.openqa.selenium.remote.RemoteWebDriver.execute(RemoteWebDriver.java:523)	FAILED	20.078 s

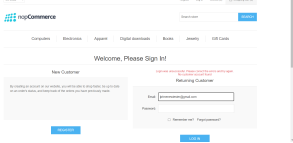
#	Step / Hook Details	Status	Duration
	<pre> at org.openqa.selenium.remote.ElementLocation\$ElementFinder\$2.findElement(ElementLocation.java:165) at org.openqa.selenium.remote.ElementLocation.findElement(ElementLocation.java:59) at org.openqa.selenium.remote.RemoteWebDriver.findElement(RemoteWebDriver.java:360) at org.openqa.selenium.remote.RemoteWebDriver.findElement(RemoteWebDriver.java:354) at org.openqa.selenium.support.pagefactory.DefaultElementLocator.findElement(DefaultElementLocator.java:68) at org.openqa.selenium.support.pagefactory.internal.LocatingElementHandler.invoke(LocatingElementHandler.java:38) at jdk.proxy2/jdk.proxy2.\$Proxy29.getText(Unknown Source) at com.nopcommerce.demo.utility.Utility.getTextFromElement(Utility.java:63) at com.nopcommerce.demo.pages.LoginPage.getErrorMessage(LoginPage.java:66) at com.nopcommerce.demo.steps.LoginSteps.verifyThatMessagesDisplay(LoginSteps.java:27) at ?.verify that "Welcome, Please Sign In!" message is display(file:///C:/Users/patel/IdeaProjects/com-nopcommerce-cucumber-sw06/src/test/resources/features/login.feature:10) * Not displayable characters are replaced by '?'. </pre>		
	AFTER - com.nopcommerce.demo.steps.Hooks.tearDown(io.cucumber.java.Scenario)	PASSED	0.364 s
	userShouldNavigateToLoginPageSuccessfully.		
			

### Verify the error message with invalid credentials

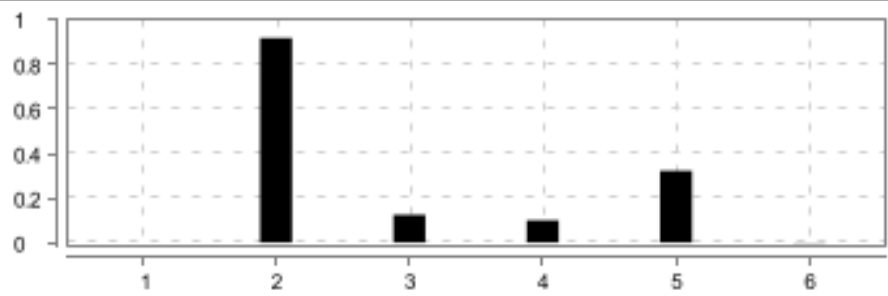

<div>FAILED</div> <div>DURATION - 3.710 s</div>		<div></div>	<div>Steps</div> <div>Total - 6</div> <div>Pass - 5</div> <div>Fail - 1</div> <div>Skip - 0</div>	<div></div>
/ 4:15:20.477 pm // 4:15:24.187 pm /				
Login Feature				
@author_NP @smoke @regression				

#	Step / Hook Details	Status	Duration
1	Given I am on homepage	PASSED	0.000 s
2	When I click on login link	PASSED	0.904 s
3	And I enter email "primenewtester@gmail.com"	PASSED	0.126 s
4	And I enter password "prime1"	PASSED	0.092 s
5	And I click on login button	PASSED	0.317 s

#	Step / Hook Details	Status	Duration
6	<p>Then I should see the error message</p> <p>io.cucumber.core.exception.CucumberException: Step [I should see the error message] is defined with 1 parameters at 'com.nopcommerce.demo.steps.LoginSteps.iShouldSeeTheErrorMessage(java.lang.String)'. However, the gherkin step has 0 arguments. Step text: I should see the error message</p> <p>at io.cucumber.core.runner.PickleStepDefinitionMatch.arityMismatch(PickleStepDefinitionMatch.java:83)  at io.cucumber.core.runner.PickleStepDefinitionMatch.runStep(PickleStepDefinitionMatch.java:42)  at io.cucumber.core.runner.ExecutionMode\$1.execute(ExecutionMode.java:10)  at io.cucumber.core.runner.TestStep.executeStep(TestStep.java:84)  at io.cucumber.core.runner.TestStep.run(TestStep.java:56)  at io.cucumber.core.runner.PickleStepTestStep.run(PickleStepTestStep.java:51)  at io.cucumber.core.runner.TestCase.run(TestCase.java:84)  at io.cucumber.core.runner.Runner.runPickle(Runner.java:75)  at io.cucumber.testng.TestNGCucumberRunner.lambda\$runScenario\$1(TestNGCucumberRunner.java:132)  at io.cucumber.core.runtime.CucumberExecutionContext.lambda\$runTestCase\$5(CucumberExecutionContext.java:137)  at io.cucumber.core.runtime.RethrowingThrowableCollector.executeAndThrow(RethrowingThrowableCollector.java:23)  at io.cucumber.core.runtime.CucumberExecutionContext.runTestCase(CucumberExecutionContext.java:137)  at io.cucumber.testng.TestNGCucumberRunner.runScenario(TestNGCucumberRunner.java:129)  at io.cucumber.testng.AbstractTestNGCucumberTests.runScenario(AbstractTestNGCucumberTests.java:35)  at java.base/jdk.internal.reflect.NativeMethodAccessorImpl.invoke0(Native Method)  at java.base/jdk.internal.reflect.NativeMethodAccessorImpl.invoke(NativeMethodAccessorImpl.java:77)  at java.base/jdk.internal.reflect.DelegatingMethodAccessorImpl.invoke(DelegatingMethodAccessorImpl.java:43)  at java.base/java.lang.reflect.Method.invoke(Method.java:568)  at org.testng.internal.invokers.MethodInvocationHelper.invokeMethod(MethodInvocationHelper.java:139)  at org.testng.internal.invokers.TestInvoker.invokeMethod(TestInvoker.java:664)  at org.testng.internal.invokers.TestInvoker.invokeTestMethod(TestInvoker.java:227)  at org.testng.internal.invokers.MethodRunner.runInSequence(MethodRunner.java:50)  at org.testng.internal.invokers.TestInvoker\$MethodInvocationAgent.invoke(TestInvoker.java:957)  at org.testng.internal.invokers.TestInvoker.invokeTestMethods(TestInvoker.java:200)  at org.testng.internal.invokers.TestMethodWorker.invokeTestMethods(TestMethodWorker.java:148)  at org.testng.internal.invokers.TestMethodWorker.run(TestMethodWorker.java:128)  at java.base/java.util.ArrayList.forEach(ArrayList.java:1511)  at org.testng.TestRunner.privateRun(TestRunner.java:848)  at org.testng.TestRunner.run(TestRunner.java:621)  at org.testng.SuiteRunner.runTest(SuiteRunner.java:443)  at org.testng.SuiteRunner.runSequentially(SuiteRunner.java:437)  at org.testng.SuiteRunner.privateRun(SuiteRunner.java:397)  at org.testng.SuiteRunner.run(SuiteRunner.java:336)  at org.testng.SuiteRunnerWorker.runSuite(SuiteRunnerWorker.java:52)  at org.testng.SuiteRunnerWorker.run(SuiteRunnerWorker.java:95)  at org.testng.TestNG.runSuitesSequentially(TestNG.java:1280)  at org.testng.TestNG.runSuitesLocally(TestNG.java:1200)</p>	FAILED	0.001 s


#	Step / Hook Details	Status	Duration
	<pre> at org.testng.TestNG.runSuites(TestNG.java:1114) at org.testng.TestNG.run(TestNG.java:1082) at com.intellij.rt.testng.IDEARemoteTestNG.run(IDEARemoteTestNG.java:66) at com.intellij.rt.testng.RemoteTestNGStarter.main(RemoteTestNGStarter.java:105) </pre>		
	AFTER - com.nopcommerce.demo.steps.Hooks.tearDown(io.cucumber.java.Scenario)	PASSED	0.415 s
	Verify the error message with invalid credentials		
			

### verifyThatUserShouldLoginSuccessfullyWithValidCredentials.

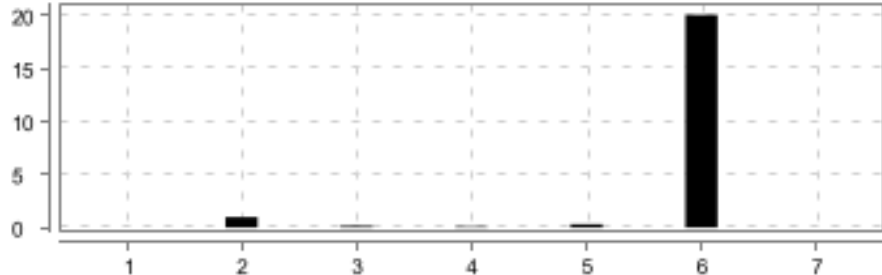

FAILED		DURATION - 4.209 s			<div>Steps</div> <div>Total - 6</div> <div>Pass - 5</div> <div>Fail - 1</div> <div>Skip - 0</div>	
/ 4:15:24.194 pm // 4:15:28.403 pm /						
Login Feature						
@author_NP @regression						

#	Step / Hook Details	Status	Duration
1	Given I am on homepage	PASSED	0.000 s
2	When I click on login link	PASSED	0.920 s
3	And I enter email "primedata tester@gmail.com"	PASSED	0.124 s
4	And I enter password "prime123"	PASSED	0.100 s
5	And I click on login button	PASSED	0.322 s
6	Then Verify that LogOut link is display	FAILED	0.002 s
	<pre> io.cucumber.core.exception.CucumberException: Step [Verify that LogOut link is display] is defined with 1 parameters at 'com.nopcommerce.demo.steps.LoginSteps.verifyThatLogOutLinksDisplay(java.lang.String)'. However, the gherkin step has 0 arguments. Step text: Verify that LogOut link is display at io.cucumber.core.runner.PickleStepDefinitionMatch.arityMismatch(PickleStepDefinitionMatch.java:83) at io.cucumber.core.runner.PickleStepDefinitionMatch.runStep(PickleStepDefinitionMatch.java:42) at io.cucumber.core.runner.ExecutionMode\$1.execute(ExecutionMode.java:10) at io.cucumber.core.runner.TestStep.executeStep(TestStep.java:84) </pre>		

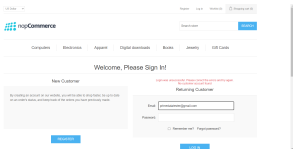
#	Step / Hook Details	Status	Duration
	at io.cucumber.core.runner.TestStep.run(TestStep.java:56) at io.cucumber.core.runner.PickleStepTestStep.run(PickleStepTestStep.java:51) at io.cucumber.core.runner.TestCase.run(TestCase.java:84) at io.cucumber.core.runner.Runner.runPickle(Runner.java:75) at io.cucumber.testng.TestNGCucumberRunner.lambda\$runScenario\$1(TestNGCucumberRunner.java:132) at io.cucumber.core.runtime.CucumberExecutionContext.lambda\$runTestCase\$5(CucumberExecutionContext.java:137) at io.cucumber.core.runtime.RethrowingThrowableCollector.executeAndThrow(RethrowingThrowableCollector.java:23) at io.cucumber.core.runtime.CucumberExecutionContext.runTestCase(CucumberExecutionContext.java:137) at io.cucumber.testng.TestNGCucumberRunner.runScenario(TestNGCucumberRunner.java:129) at io.cucumber.testng.AbstractTestNGCucumberTests.runScenario(AbstractTestNGCucumberTests.java:35) at java.base/jdk.internal.reflect.NativeMethodAccessorImpl.invoke0(Native Method) at java.base/jdk.internal.reflect.NativeMethodAccessorImpl.invoke(NativeMethodAccessorImpl.java:77) at java.base/jdk.internal.reflect.DelegatingMethodAccessorImpl.invoke(DelegatingMethodAccessorImpl.java:43) at java.base/java.lang.reflect.Method.invoke(Method.java:568) at org.testng.internal.invokers.MethodInvocationHelper.invokeMethod(MethodInvocationHelper.java:139) at org.testng.internal.invokers.TestInvoker.invokeMethod(TestInvoker.java:664) at org.testng.internal.invokers.TestInvoker.invokeTestMethod(TestInvoker.java:227) at org.testng.internal.invokers.MethodRunner.runInSequence(MethodRunner.java:50) at org.testng.internal.invokers.TestInvoker\$MethodInvocationAgent.invoke(TestInvoker.java:957) at org.testng.internal.invokers.TestInvoker.invokeTestMethods(TestInvoker.java:200) at org.testng.internal.invokers.TestMethodWorker.invokeTestMethods(TestMethodWorker.java:148) at org.testng.internal.invokers.TestMethodWorker.run(TestMethodWorker.java:128) at java.base/java.util.ArrayList.forEach(ArrayList.java:1511) at org.testng.TestRunner.privateRun(TestRunner.java:848) at org.testng.TestRunner.run(TestRunner.java:621) at org.testng.SuiteRunner.runTest(SuiteRunner.java:443) at org.testng.SuiteRunner.runSequentially(SuiteRunner.java:437) at org.testng.SuiteRunner.privateRun(SuiteRunner.java:397) at org.testng.SuiteRunner.run(SuiteRunner.java:336) at org.testng.SuiteRunnerWorker.runSuite(SuiteRunnerWorker.java:52) at org.testng.SuiteRunnerWorker.run(SuiteRunnerWorker.java:95) at org.testng.TestNG.runSuitesSequentially(TestNG.java:1280) at org.testng.TestNG.runSuitesLocally(TestNG.java:1200) at org.testng.TestNG.runSuites(TestNG.java:1114) at org.testng.TestNG.run(TestNG.java:1082) at com.intellij.rt.testng.IDEARemoteTestNG.run(IDEARemoteTestNG.java:66) at com.intellij.rt.testng.RemoteTestNGStarter.main(RemoteTestNGStarter.java:105)		
	AFTER - com.nopcommerce.demo.steps.Hooks.tearDown(io.cucumber.java.Scenario)	PASSED	0.381 s
	verifyThatUserShouldLogInSuccessfullyWithValidCredentials.		

#	Step / Hook Details	Status	Duration
			


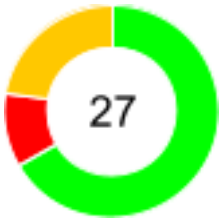
## VerifyThatUserShouldLogOutSuccessfully

FAILED	DURATION - 24.237 s		<div>Steps</div> <div>Total - 7</div> <div>Pass - 5</div> <div>Fail - 1</div> <div>Skip - 1</div>	
/ 4:15:28.410 pm // 4:15:52.647 pm /				
Login Feature				
@author_NP @regression				

#	Step / Hook Details	Status	Duration
1	Given I am on homepage	PASSED	0.000 s
2	When I click on login link	PASSED	0.980 s
3	And I enter email "primedatatester@gmail.com"	PASSED	0.140 s
4	And I enter password "prime123"	PASSED	0.108 s
5	And I click on login button	PASSED	0.309 s
6	And Click on LogOut Link  <pre>org.openqa.selenium.NoSuchElementException: no such element: Unable to locate element: {"method":"xpath","selector":"//a[normalize-space()='Log out']"} (Session info: chrome=120.0.6099.110) For documentation on this error, please visit: https://www.selenium.dev/documentation/webdriver/troubleshooting/errors#no-such-element-exception Build info: version: '4.16.0', revision: '15400459dd*' System info: os.name: 'Windows 11', os.arch: 'amd64', os.version: '10.0', java.version: '17.0.8' Driver info: org.openqa.selenium.chrome.ChromeDriver Command: [0f72057ba9b404ae8dc9a939b3fb8dc9, findElement {using=xpath, value="//a[normalize-space()='Log out']"} Capabilities {acceptInsecureCerts: false, browserName: chrome, browserVersion: 120.0.6099.110, chrome: {chromedriverVersion: 120.0.6099.109 (3419140ab66..., userDataDir: C:\Users\patel\AppData\Loca...}, fedcm:accounts: true, goog:chromeOptions: {debuggerAddress: localhost:63256}, networkConnectionEnabled: false, pageLoadStrategy: normal, platformName: windows, proxy: Proxy(), se:cdp: ws://localhost:63256/devtoo..., se:cdpVersion: 120.0.6099.110, setWindowRect: true, strictFileInteractability: false, timeouts: {implicit: 0, pageLoad: 300000, script: 30000}, unhandledPromptBehavior: dismiss and notify, webauthn:extension:credBlob: true, webauthn:extension:largeBlob: true, webauthn:extension:minPinLength: true, webauthn:extension:prf: true, webauthn:virtualAuthenticators: true} Session ID: 0f72057ba9b404ae8dc9a939b3fb8dc9           at java.base/jdk.internal.reflect.NativeConstructorAccessorImpl.newInstance0(Native Method)           at java.base/jdk.internal.reflect.NativeConstructorAccessorImpl.newInstance(NativeConstructorAccessorImpl.java:77)           at java.base/jdk.internal.reflect.DelegatingConstructorAccessorImpl.newInstance(DelegatingConstructorAccessorImpl.java:45)         </pre>	FAILED	20.073 s

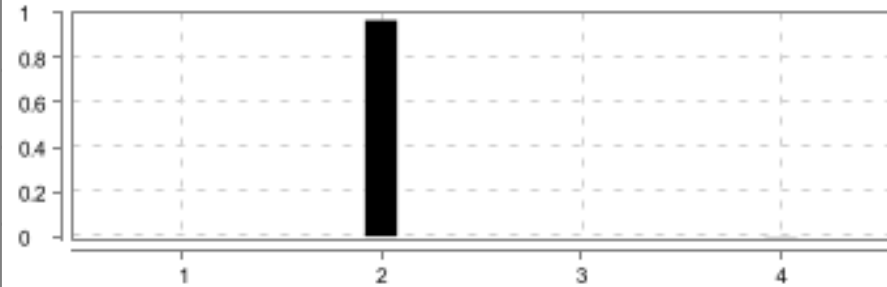

#	Step / Hook Details	Status	Duration
	<pre> at java.base/java.lang.reflect.Constructor.newInstanceWithCaller(Constructor.java:499) at java.base/java.lang.reflect.Constructor.newInstance(Constructor.java:480) at org.openqa.selenium.remote.codec.w3c.W3CHttpResponseCodec.createException(W3CHttpResponseCodec.java:200) at org.openqa.selenium.remote.codec.w3c.W3CHttpResponseCodec.decode(W3CHttpResponseCodec.java:133) at org.openqa.selenium.remote.codec.w3c.W3CHttpResponseCodec.decode(W3CHttpResponseCodec.java:52) at org.openqa.selenium.remote.HttpCommandExecutor.execute(HttpCommandExecutor.java:191) at org.openqa.selenium.remote.service.DriverCommandExecutor.invokeExecute(DriverCommandExecutor.java:200) at org.openqa.selenium.remote.service.DriverCommandExecutor.execute(DriverCommandExecutor.java:175) at org.openqa.selenium.remote.RemoteWebDriver.execute(RemoteWebDriver.java:523) at org.openqa.selenium.remote.ElementLocation\$ElementFinder\$2.findElement(ElementLocation.java:165) at org.openqa.selenium.remote.ElementLocation.findElement(ElementLocation.java:59) at org.openqa.selenium.remote.RemoteWebDriver.findElement(RemoteWebDriver.java:360) at org.openqa.selenium.remote.RemoteWebDriver.findElement(RemoteWebDriver.java:354) at org.openqa.selenium.support.pagefactory.DefaultElementLocator.findElement(DefaultElementLocator.java:68) at org.openqa.selenium.support.pagefactory.internal.LocatingElementHandler.invoke(LocatingElementHandler.java:38) at jdk.proxy2/jdk.proxy2.\$Proxy29.getText(Unknown Source) at com.nopcommerce.demo.pages.HomePage.clickOnLogOutLink(HomePage.java:70) at com.nopcommerce.demo.steps.LoginSteps.clickOnLogOutLink(LoginSteps.java:58) at ?.Click on LogOut Link(file:///C:/Users/patel/IdeaProjects/com-nopcommerce-cucumber-sw06/src/test/resources/features/login.feature:37) </pre> <p>* Not displayable characters are replaced by '?'. </p>		
7	Then Verify that LogIn Link Display	SKIPPED	0.000 s
	AFTER - com.nopcommerce.demo.steps.Hooks.tearDown(io.cucumber.java.Scenario)	PASSED	0.338 s
	VerifyThatUserShouldLogOutSuccessfully		
			

## Register Feature

FAILED	DURATION - 10.805 s	Scenarios		Steps	
/ 4:15:52.701 pm // 4:16:03.506 pm /		Total - 3		Total - 27	
		Pass - 0		Pass - 18	
		Fail - 3		Fail - 3	
		Skip - 0		Skip - 6	

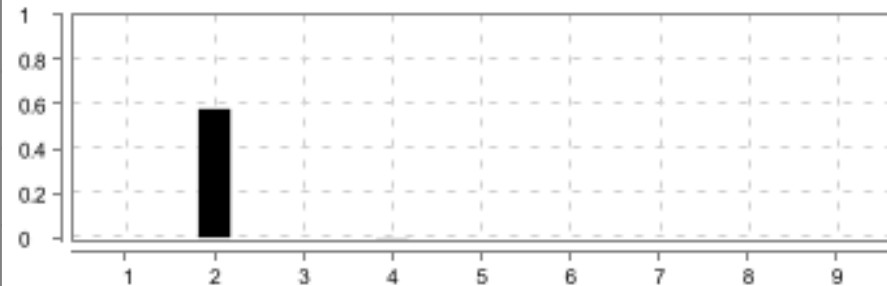



**verifyUserShouldNavigateToRegisterPageSuccessfully**

<div>FAILED</div> <div>DURATION - 3.514 s</div>		<div></div>	<div>Steps</div> <div>Total - 4</div> <div>Pass - 3</div> <div>Fail - 1</div> <div>Skip - 0</div>	<div></div>
/ 4:15:52.702 pm // 4:15:56.216 pm /				
Register Feature				
@author_NP @smoke @regression @sanity				

#	Step / Hook Details	Status	Duration
1	Given I am on homepage	PASSED	0.000 s
2	When I click on register link	PASSED	0.967 s
3	Then Navigate to register Page	PASSED	0.000 s
4	And Verify "Register" text is displayed	FAILED	0.001 s
	Step undefined		

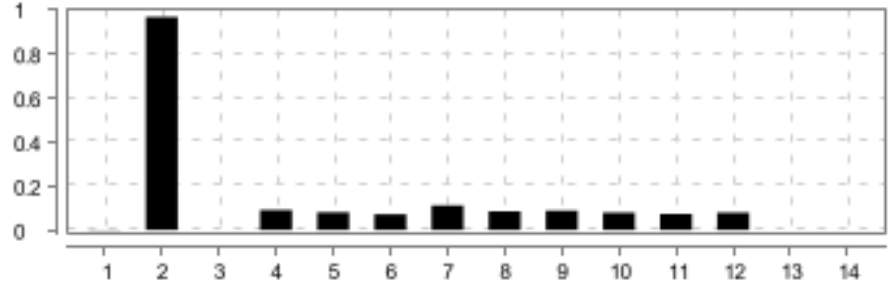
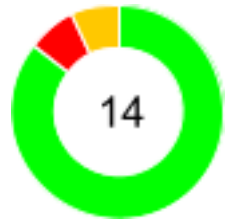
**verifyThatFirstNameLastNameEmailPasswordAndConfirmPasswordFieldAreMandatory**

<div>FAILED</div> <div>DURATION - 3.058 s</div>		<div></div>	<div>Steps</div> <div>Total - 9</div> <div>Pass - 3</div> <div>Fail - 1</div> <div>Skip - 5</div>	<div></div>
<div>/ 4:15:56.225 pm // 4:15:59.283 pm /</div>				
<div>Register Feature</div>				
<div>@author_NP @smoke @regression</div>				

#	Step / Hook Details	Status	Duration
1	Given I am on homepage	PASSED	0.000 s
2	When I click on register link	PASSED	0.578 s
3	Then Navigate to register Page	PASSED	0.000 s
4	And I click on "REGISTER" button	FAILED	0.001 s
	Step undefined		
5	And verify that "First name is required" message is displayed in firstname field	SKIPPED	0.000 s
6	And verify that "Last name is required" message is displayed in lastname field	SKIPPED	0.000 s

#	Step / Hook Details	Status	Duration
7	And verify that "Email is required" message is displayed in email field	SKIPPED	0.000 s
8	And verify that "Password is required" message is displayed in password field	SKIPPED	0.000 s
9	And verify that "Password is required" message is displayed in confirm password field	SKIPPED	0.000 s

### verifyThatUserShouldCreateAccountSuccessfully

FAILED	DURATION - 4.215 s		<b>Steps</b> Total - 14 Pass - 12 Fail - 1 Skip - 1	
/ 4:15:59.291 pm // 4:16:03.506 pm /				
Register Feature				
@author_NP @regression				

#	Step / Hook Details	Status	Duration
1	Given I am on homepage	PASSED	0.001 s
2	When I click on register link	PASSED	0.969 s
3	Then Navigate to register Page	PASSED	0.000 s
4	And I select gender as "Female"	PASSED	0.091 s
5	And I enter firstname "Sheldon"	PASSED	0.081 s
6	And I enter lastname "Cooper"	PASSED	0.072 s
7	And I select the day "1"	PASSED	0.111 s
8	And I select the month "January"	PASSED	0.084 s
9	And I select the year "1980"	PASSED	0.088 s
10	And I enter the email "sheldoncooper@gmail.com"	PASSED	0.079 s
11	And I enter the password "sheldoncooper"	PASSED	0.073 s
12	And I enter the password in confirm password "sheldoncooper"	PASSED	0.079 s
13	And I click on "REGISTER" button	FAILED	0.000 s
	Step undefined		
14	And verify that the "Your registration completed" message is displayed	SKIPPED	0.000 s