

# Cucumber Report

19 Dec 2023, 12:41:13

Start : Dec 19, 12:38:34.294 pm

End : Dec 19, 12:41:12.800 pm

Duration : 2 m 38.506 s

Features

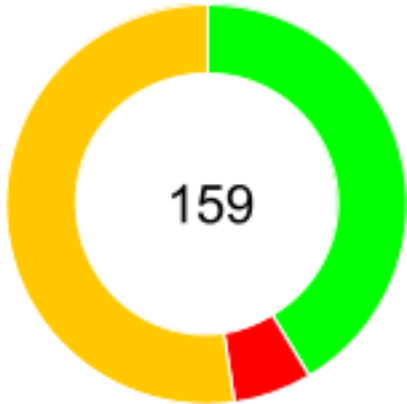
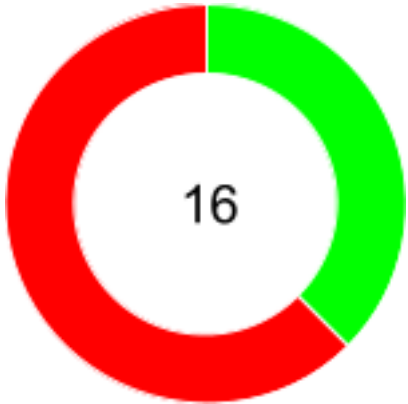
Scenarios

Steps

PASSED - 1  
FAILED - 3  
SKIPPED - 0

PASSED - 6  
FAILED - 10  
SKIPPED - 0

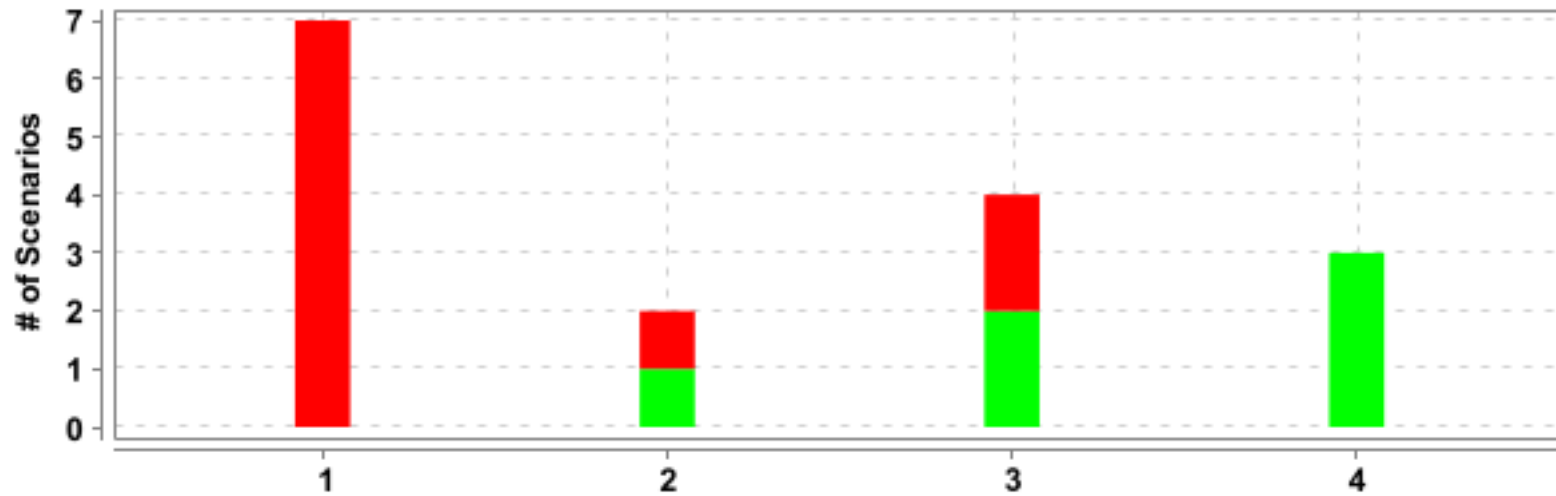
PASSED - 66  
FAILED - 10  
SKIPPED - 83



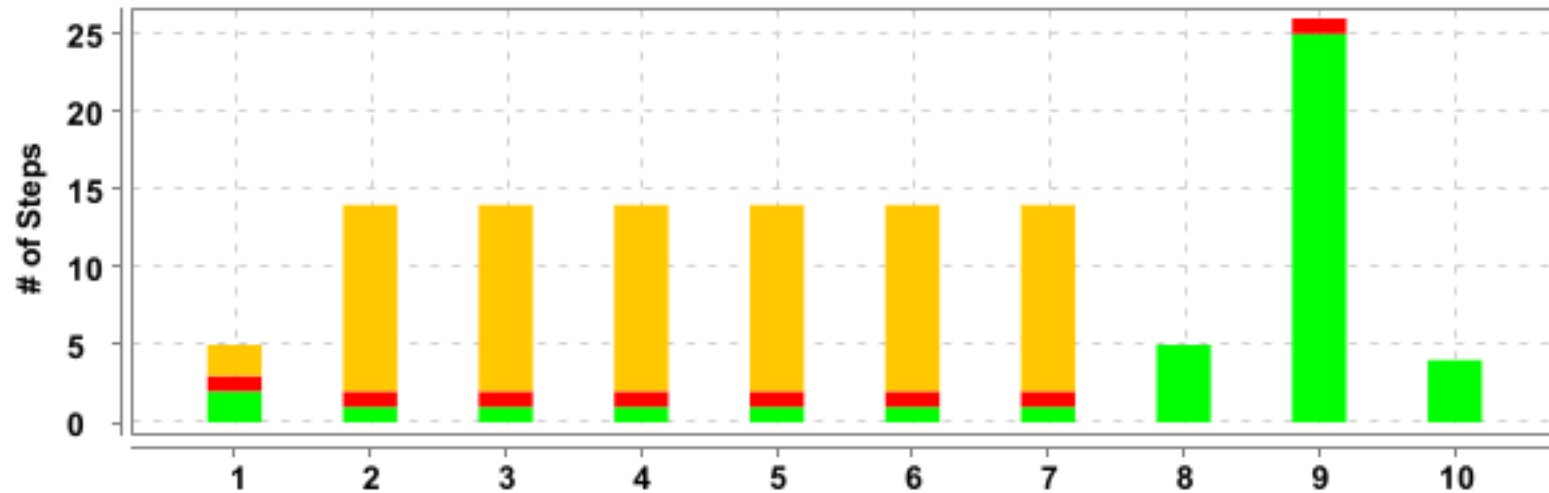
Feature		Scenario				Step			
Name	Duration	T	P	F	S	T	P	F	S
<u>Desktop page test</u>	29.279 s	7	0	7	0	89	8	7	74
<u>Laptops and Notebook page test cases</u>	19.447 s	2	1	1	0	31	30	1	0
<u>User Accounts test cases</u>	1 m 37.627 s	4	2	2	0	27	16	2	9
<u>Verify user should navigate to the pages successfully</u>	12.129 s	3	3	0	0	12	12	0	0

#	Feature Name	Scenario Name
1	<u>Desktop page test</u>	<u>Verify Product Arrange In Alphabetical Order</u>
2		<u>Verify Product Added To Shopping Cart Successfully</u>
3		<u>Verify Product Added To Shopping Cart Successfully</u>
4		<u>Verify Product Added To Shopping Cart Successfully</u>
5		<u>Verify Product Added To Shopping Cart Successfully</u>
6		<u>Verify Product Added To Shopping Cart Successfully</u>
7		<u>Verify Product Added To Shopping Cart Successfully</u>
8	<u>Laptops and Notebook page test cases</u>	<u>Verify that user place order successfully</u>
9	<u>User Accounts test cases</u>	<u>Verify that user register account successfully</u>
10		<u>Verify that user should Login and Logout successfully</u>

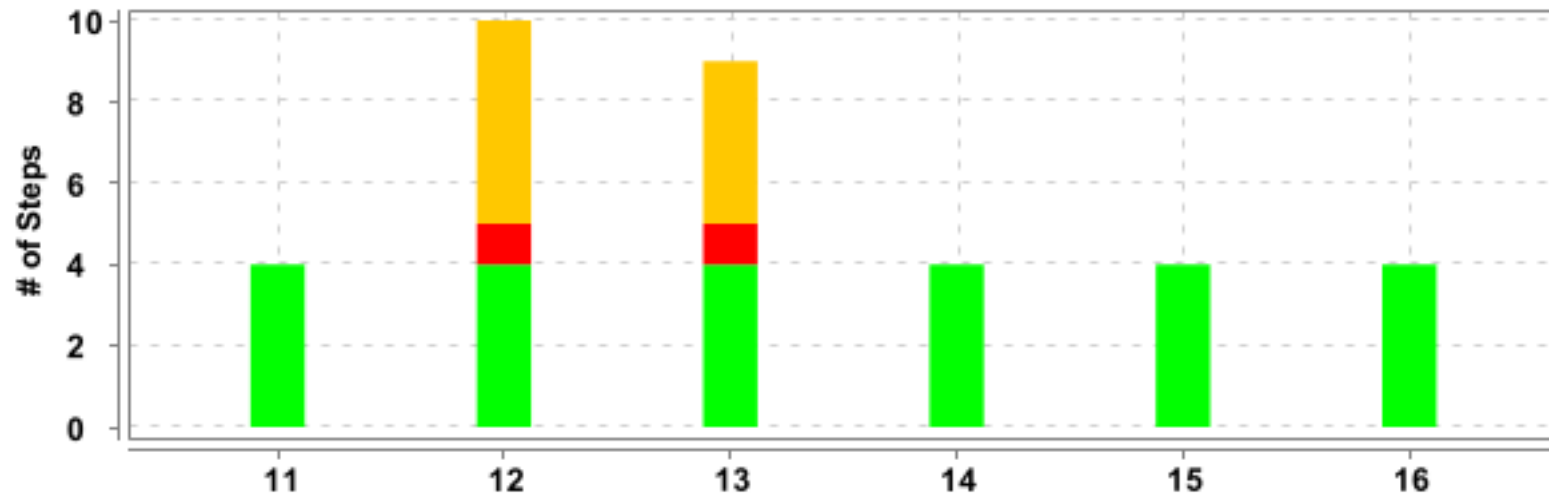
<b>TAG</b>	<b>Scenario</b>				<b>Feature</b>			
<b>Name</b>	<b>T</b>	<b>P</b>	<b>F</b>	<b>S</b>	<b>T</b>	<b>P</b>	<b>F</b>	<b>S</b>
@author_NP	16	6	10	0	4	1	3	0
@smoke	11	3	8	0	4	1	3	0
@regression	16	6	10	0	4	1	3	0
@sanity	4	3	1	0	4	1	3	0



#	Feature Name	T	P	F	S	Duration
1	<u>Desktop page test</u>	7	0	7	0	29.279 s
2	<u>Laptops and Notebook page test cases</u>	2	1	1	0	19.447 s
3	<u>User Accounts test cases</u>	4	2	2	0	1 m 37.627 s
4	<u>Verify user should navigate to the pages successfully</u>	3	3	0	0	12.129 s


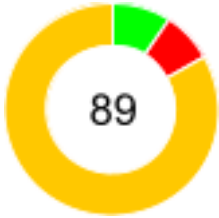


#	Feature Name	Scenario Name	T	P	F	S	Duration
1	<u>Desktop page test</u>	<u>Verify Product Arrange In Alphabetical Order</u>	5	2	1	2	6.757 s
2		<u>Verify Product Added To Shopping Cart Successfully</u>	14	1	1	12	3.952 s
3		<u>Verify Product Added To Shopping Cart Successfully</u>	14	1	1	12	3.648 s
4		<u>Verify Product Added To Shopping Cart Successfully</u>	14	1	1	12	3.825 s
5		<u>Verify Product Added To Shopping Cart Successfully</u>	14	1	1	12	3.620 s
6		<u>Verify Product Added To Shopping Cart Successfully</u>	14	1	1	12	3.615 s
7		<u>Verify Product Added To Shopping Cart Successfully</u>	14	1	1	12	3.762 s
8	<u>Laptops and Notebook page test cases</u>	<u>Verify that products price display High To Low successfully</u>	5	5	0	0	4.860 s
9		<u>Verify that user place order successfully</u>	26	25	1	0	14.581 s
10	<u>User Accounts test cases</u>	<u>Verify user should navigate to register page successfully</u>	4	4	0	0	3.804 s

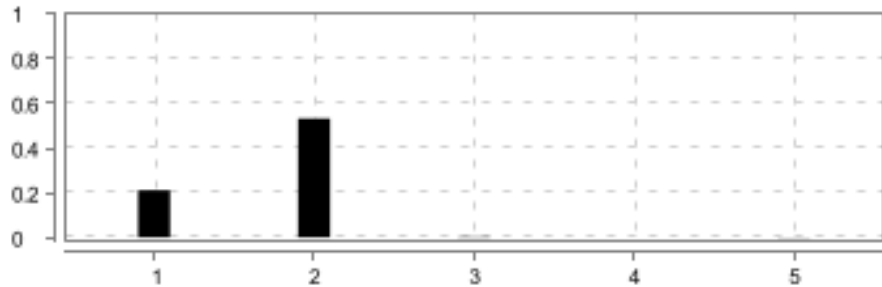



#	Feature Name	Scenario Name	T	P	F	S	Duration
11	<u>User Accounts test cases</u>	<u>Verify user should navigate to login page successfully</u>	4	4	0	0	3.670 s
12		<u>Verify that user register account successfully</u>	10	4	1	5	45.630 s
13		<u>Verify that user should Login and Logout successfully</u>	9	4	1	4	44.509 s
14	<u>Verify user should navigate to the pages successfully</u>	<u>Verify user should navigate to desktops page successfully</u>	4	4	0	0	4.211 s
15		<u>Verify user should navigate to LaptopsAndNotebooks page successfully</u>	4	4	0	0	3.876 s
16		<u>Verify user should navigate to Components page successfully</u>	4	4	0	0	4.029 s

## Desktop page test

<b>FAILED</b>	DURATION - 29.279 s	Scenarios Total - 7 Pass - 0 Fail - 7 Skip - 0		Steps Total - 89 Pass - 8 Fail - 7 Skip - 74	
/ 12:38:34.294 pm // 12:39:03.573 pm /					

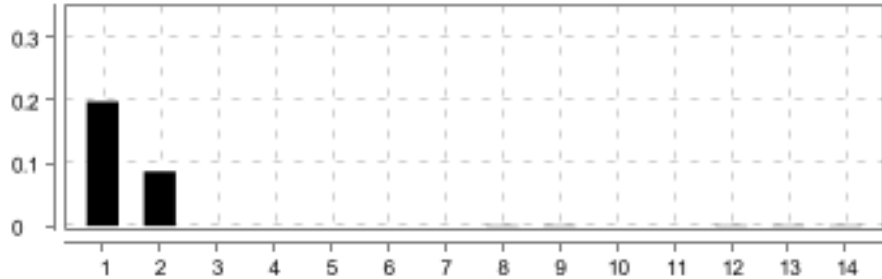
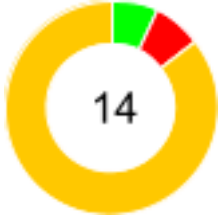
## Verify Product Arrange In Alphabetical Order

<div>FAILED</div> <div>DURATION - 6.757 s</div>		<div></div>	<div>Steps</div> <div>Total - 5</div> <div>Pass - 2</div> <div>Fail - 1</div> <div>Skip - 2</div>	<div></div>
<div>/ 12:38:34.298 pm // 12:38:41.055 pm /</div>				
<div>Desktop page test</div>				
<div>@author_NP @smoke @regression @sanity</div>				

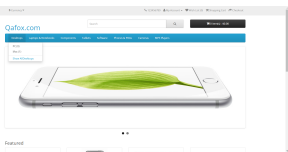
#	Step / Hook Details	Status	Duration
1	When I mouse hover and click on desktop tab	PASSED	0.211 s
2	And I click on show all desktops	PASSED	0.532 s
3	And I click on sort by position	FAILED	0.003 s
	Step undefined		
4	And I select product sort by "Name (Z - A)"	SKIPPED	0.000 s
5	Then I should see product arrange in alphabetical order successfully	SKIPPED	0.001 s

## Verify Product Added To Shopping Cart Successfully

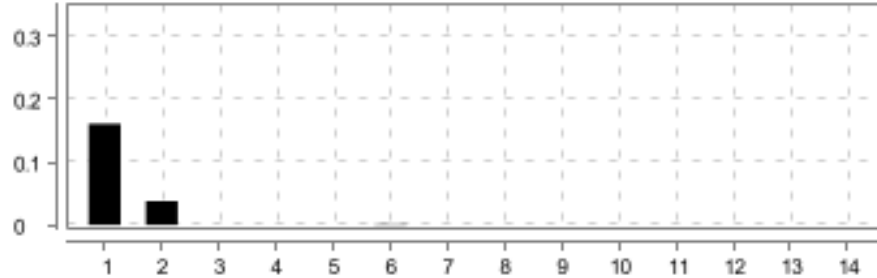
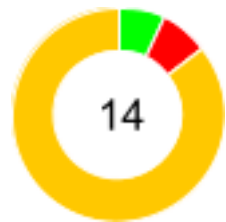


<div>FAILED</div>	<div>DURATION - 3.952 s</div>	<div></div>	<div>Steps</div> <div>Total - 14</div> <div>Pass - 1</div> <div>Fail - 1</div> <div>Skip - 12</div>	<div></div>
<div>/ 12:38:41.098 pm // 12:38:45.050 pm /</div>				
<div>Desktop page test</div>				
<div>@author_NP @smoke @regression</div>				

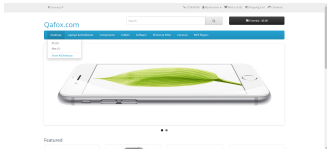
#	Step / Hook Details	Status	Duration
1	When I mouse hover and click on desktop tab	PASSED	0.198 s
2	And I select currency "£Pound Sterling"  org.openqa.selenium.support.ui.UnexpectedTagNameException: Element should have been "select" but was "span" Build info: version: '4.16.0', revision: '15400459dd*' System info: os.name: 'Windows 11', os.arch: 'amd64', os.version: '10.0', java.version: '17.0.8' Driver info: driver. version: unknown at org.openqa.selenium.support.ui.Select.<init>(Select.java:46) at com.tutorialsninja.demo.utility.Utility.selectByVisibleTextFromDropDown(Utility.java:147) at com.tutorialsninja.demo.pages.DesktopsPage.MouseHoverOnCurrencyDropDownAndClick(DesktopsPage.java:78) at com.tutorialsninja.demo.steps.DesktopsSteps.iSelectCurrency(DesktopsSteps.java:28) at ?.I select currency "£Pound Sterling"(file:///C:/Users/patel/IdeaProjects/com-tutorialsninja-cucumber-sw06/src/test/resources/features/desktoptest.feature:19) * Not displayable characters are replaced by '?'. 	FAILED	0.087 s
3	And I click on show all desktops	SKIPPED	0.000 s
4	And I select product sort by "Name (A - Z)"	SKIPPED	0.000 s
5	And I select product "HTC Touch HD"	SKIPPED	0.000 s
6	Then Verify the Text "HTC Touch HD" is displayed	SKIPPED	0.000 s
7	And I add quantity 1 for product using Select class.	SKIPPED	0.000 s
8	And I click on add to cart button	SKIPPED	0.001 s
9	And Verify the Message "Success: You have added "HTC Touch HD" to your shopping cart!"	SKIPPED	0.001 s
10	And I click on shopping cart button	SKIPPED	0.000 s
11	Then I should see shopping cart text	SKIPPED	0.000 s
12	And Verify the Product name "HTC Touch HD"	SKIPPED	0.001 s
13	And Verify the Model "Product 1"	SKIPPED	0.001 s
14	And Verify the Total "£74.73"	SKIPPED	0.001 s
	AFTER - com.tutorialsninja.demo.steps.Hooks.tearDown(io.cucumber.java.Scenario)	PASSED	0.477 s
	Verify Product Added To Shopping Cart Successfully		

#	Step / Hook Details	Status	Duration
			

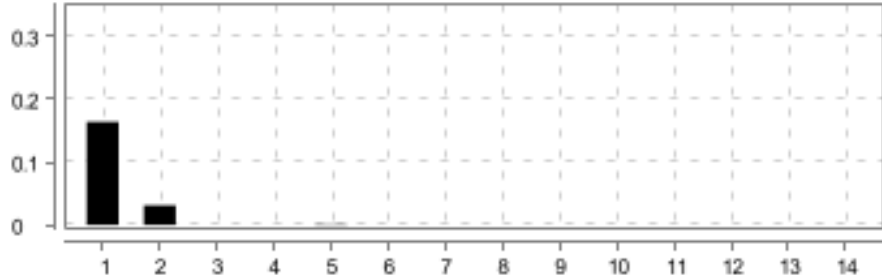
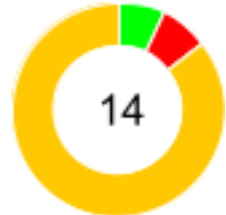
### Verify Product Added To Shopping Cart Successfully

<div>FAILED</div> <div>DURATION - 3.648 s</div>		<div></div>	<div>Steps</div> <div>Total - 14</div> <div>Pass - 1</div> <div>Fail - 1</div> <div>Skip - 12</div> <div></div>
/ 12:38:45.063 pm // 12:38:48.711 pm /			
Desktop page test			
@author_NP @smoke @regression			


#	Step / Hook Details	Status	Duration
1	When I mouse hover and click on desktop tab	PASSED	0.161 s
2	And I select currency "£Pound Sterling"	FAILED	0.038 s
	org.openqa.selenium.support.ui.UnexpectedTagNameException: Element should have been "select" but was "span" Build info: version: '4.16.0', revision: '15400459dd*' System info: os.name: 'Windows 11', os.arch: 'amd64', os.version: '10.0', java.version: '17.0.8' Driver info: driver. version: unknown at org.openqa.selenium.support.ui.Select.<init>(Select.java:46) at com.tutorialsninja.demo.utility.Utility.selectByVisibleTextFromDropDown(Utility.java:147) at com.tutorialsninja.demo.pages.DesktopsPage.MouseHoverOnCurrencyDropDownAndClick(DesktopsPage.java:78) at com.tutorialsninja.demo.steps.DesktopsSteps.iSelectCurrency(DesktopsSteps.java:28) at ?.I select currency "£Pound Sterling"(file:///C:/Users/patel/IdeaProjects/com-tutorialsninja-cucumber-sw06/src/test/resources/features/desktopstest.feature:19) * Not displayable characters are replaced by '?'.		
3	And I click on show all desktops	SKIPPED	0.000 s
4	And I select product sort by "Name (A - Z)"	SKIPPED	0.000 s
5	And I select product "iPhone"	SKIPPED	0.000 s
6	Then Verify the Text "iPhone" is displayed	SKIPPED	0.001 s
7	And I add quantity 1 for product using Select class.	SKIPPED	0.000 s
8	And I click on add to cart button	SKIPPED	0.000 s
9	And Verify the Message "Success: You have added "iPhone" to your shopping cart!"	SKIPPED	0.000 s

#	Step / Hook Details	Status	Duration
10	And I click on shopping cart button	SKIPPED	0.000 s
11	Then I should see shopping cart text	SKIPPED	0.000 s
12	And Verify the Product name "iPhone"	SKIPPED	0.000 s
13	And Verify the Model "product 11"	SKIPPED	0.000 s
14	And Verify the Total "£75.46"	SKIPPED	0.000 s
	AFTER - com.tutorialsninja.demo.steps.Hooks.tearDown(io.cucumber.java.Scenario)	PASSED	0.370 s
	Verify Product Added To Shopping Cart Successfully		
			

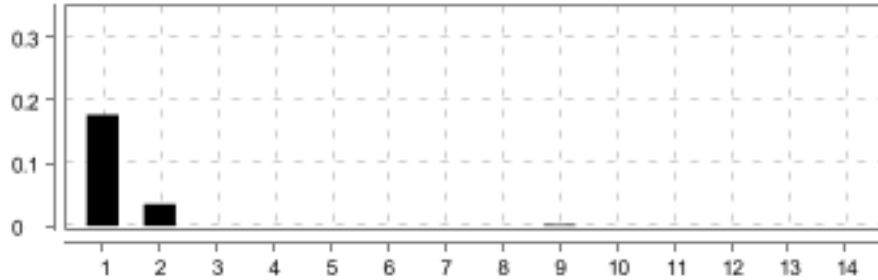
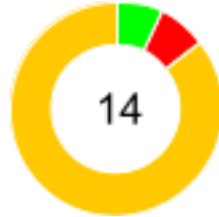
### Verify Product Added To Shopping Cart Successfully

FAILED	DURATION - 3.825 s		<b>Steps</b> Total - 14 Pass - 1 Fail - 1 Skip - 12	
/ 12:38:48.719 pm // 12:38:52.544 pm /				
Desktop page test				
@author_NP @smoke @regression				

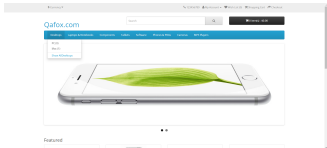
#	Step / Hook Details	Status	Duration
1	When I mouse hover and click on desktop tab	PASSED	0.164 s
2	And I select currency "£Pound Sterling"	FAILED	0.031 s
	org.openqa.selenium.support.ui.UnexpectedTagNameException: Element should have been "select" but was "span" Build info: version: '4.16.0', revision: '15400459dd*' System info: os.name: 'Windows 11', os.arch: 'amd64', os.version: '10.0', java.version: '17.0.8' Driver info: driver: version: unknown at org.openqa.selenium.support.ui.Select.<init>(Select.java:46) at com.tutorialsninja.demo.utility.Utility.selectByVisibleTextFromDropDown(Utility.java:147) at com.tutorialsninja.demo.pages.DesktopsPage.MouseHoverOnCurrencyDropDownAndClick(DesktopsPage.java:78) at com.tutorialsninja.demo.steps.DesktopsSteps.iSelectCurrency(DesktopsSteps.java:28) at ?.I select currency "£Pound Sterling"(file:///C:/Users/patel/IdeaProjects/com-tutorialsninja-cucumber-sw06/src/test/resources/features/desktoptest.feature:19) * Not displayable characters are replaced by '?'.		

#	Step / Hook Details	Status	Duration
3	And I click on show all desktops	SKIPPED	0.000 s
4	And I select product sort by "Name (A - Z)"	SKIPPED	0.000 s
5	And I select product "iPod Classic"	SKIPPED	0.001 s
6	Then Verify the Text "iPod Classic" is displayed	SKIPPED	0.000 s
7	And I add quantity 1 for product using Select class.	SKIPPED	0.000 s
8	And I click on add to cart button	SKIPPED	0.000 s
9	And Verify the Message "Success: You have added "iPod Classic" to your shopping cart!"	SKIPPED	0.000 s
10	And I click on shopping cart button	SKIPPED	0.000 s
11	Then I should see shopping cart text	SKIPPED	0.000 s
12	And Verify the Product name "iPod Classic"	SKIPPED	0.000 s
13	And Verify the Model "product 20"	SKIPPED	0.000 s
14	And Verify the Total "£74.73"	SKIPPED	0.000 s
	AFTER - com.tutorialsninja.demo.steps.Hooks.tearDown(io.cucumber.java.Scenario)	PASSED	0.377 s
	Verify Product Added To Shopping Cart Successfully		
			

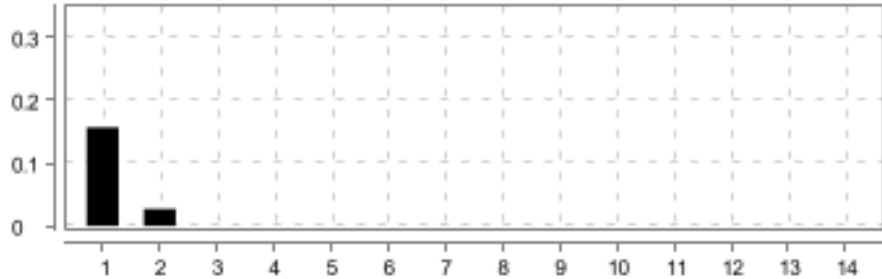
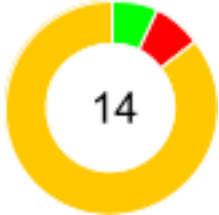
### Verify Product Added To Shopping Cart Successfully

FAILED	DURATION - 3.620 s		<b>Steps</b> Total - 14 Pass - 1 Fail - 1 Skip - 12	
/ 12:38:52.554 pm // 12:38:56.174 pm /				
Desktop page test				
@author_NP @smoke @regression				

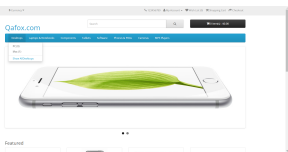
#	Step / Hook Details	Status	Duration
1	When I mouse hover and click on desktop tab	PASSED	0.177 s
2	And I select currency "£Pound Sterling"	FAILED	0.035 s
	org.openqa.selenium.support.ui.UnexpectedTagNameException: Element should have been "select" but was "span" Build info: version: '4.16.0',		

#	Step / Hook Details	Status	Duration
	revision: '15400459dd*' System info: os.name: 'Windows 11', os.arch: 'amd64', os.version: '10.0', java.version: '17.0.8' Driver info: driver. version: unknown at org.openqa.selenium.support.ui.Select.<init>(Select.java:46) at com.tutorialsninja.demo.utility.Utility.selectByVisibleTextFromDropDown(Utility.java:147) at com.tutorialsninja.demo.pages.DesktopsPage.MouseHoverOnCurrencyDropdownAndClick(DesktopsPage.java:78) at com.tutorialsninja.demo.steps.DesktopsSteps.iSelectCurrency(DesktopsSteps.java:28) at ?.I select currency "£Pound Sterling"(file:///C:/Users/patel/IdeaProjects/com-tutorialsninja-cucumber-sw06/src/test/resources/features/ desktopstest.feature:19) * Not displayable characters are replaced by '?'.		
3	And I click on show all desktops	SKIPPED	0.000 s
4	And I select product sort by "Name (A - Z)"	SKIPPED	0.000 s
5	And I select product "MacBook"	SKIPPED	0.000 s
6	Then Verify the Text "MacBook" is displayed	SKIPPED	0.000 s
7	And I add quantity 1 for product using Select class.	SKIPPED	0.000 s
8	And I click on add to cart button	SKIPPED	0.000 s
9	And Verify the Message "Success: You have added "MacBook" to your shopping cart!"	SKIPPED	0.002 s
10	And I click on shopping cart button	SKIPPED	0.000 s
11	Then I should see shopping cart text	SKIPPED	0.000 s
12	And Verify the Product name "MacBook"	SKIPPED	0.000 s
13	And Verify the Model "Product 16"	SKIPPED	0.000 s
14	And Verify the Total "£368.73"	SKIPPED	0.000 s
	AFTER - com.tutorialsninja.demo.steps.Hooks.tearDown(io.cucumber.java.Scenario)	PASSED	0.343 s
	Verify Product Added To Shopping Cart Successfully		
			

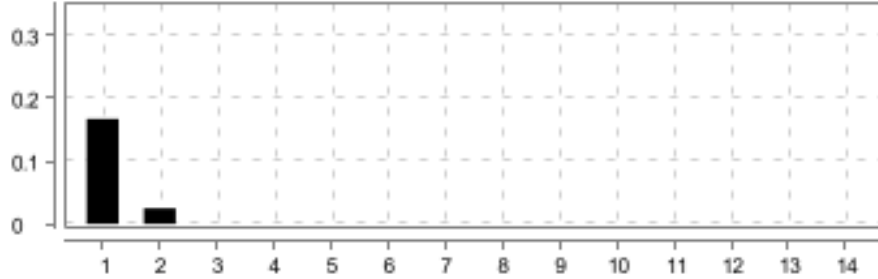
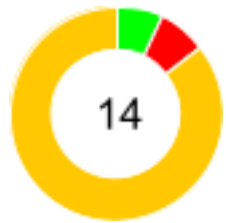
**Verify Product Added To Shopping Cart Successfully**

FAILED	DURATION - 3.615 s		<b>Steps</b> Total - 14 Pass - 1 Fail - 1 Skip - 12	
/ 12:38:56.188 pm // 12:38:59.803 pm /				
Desktop page test				
@author_NP @smoke @regression				

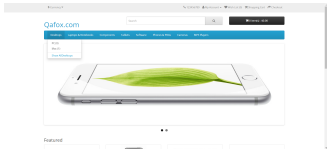
#	Step / Hook Details	Status	Duration
1	When I mouse hover and click on desktop tab	PASSED	0.157 s
2	And I select currency "£Pound Sterling"  org.openqa.selenium.support.ui.UnexpectedTagNameException: Element should have been "select" but was "span" Build info: version: '4.16.0', revision: '15400459dd*' System info: os.name: 'Windows 11', os.arch: 'amd64', os.version: '10.0', java.version: '17.0.8' Driver info: driver. version: unknown at org.openqa.selenium.support.ui.Select.<init>(Select.java:46) at com.tutorialsninja.demo.utility.Utility.selectByVisibleTextFromDropDown(Utility.java:147) at com.tutorialsninja.demo.pages.DesktopsPage.MouseHoverOnCurrencyDropDownAndClick(DesktopsPage.java:78) at com.tutorialsninja.demo.steps.DesktopsSteps.iSelectCurrency(DesktopsSteps.java:28) at ?.I select currency "£Pound Sterling"(file:///C:/Users/patel/IdeaProjects/com-tutorialsninja-cucumber-sw06/src/test/resources/features/desktoptest.feature:19) * Not displayable characters are replaced by '?'. 	FAILED	0.027 s
3	And I click on show all desktops	SKIPPED	0.000 s
4	And I select product sort by "Name (A - Z)"	SKIPPED	0.000 s
5	And I select product "MacBook Air"	SKIPPED	0.000 s
6	Then Verify the Text "MacBook Air" is displayed	SKIPPED	0.000 s
7	And I add quantity 1 for product using Select class.	SKIPPED	0.000 s
8	And I click on add to cart button	SKIPPED	0.000 s
9	And Verify the Message "Success: You have added "MacBook Air" to your shopping cart!"	SKIPPED	0.000 s
10	And I click on shopping cart button	SKIPPED	0.000 s
11	Then I should see shopping cart text	SKIPPED	0.000 s
12	And Verify the Product name "MacBook Air"	SKIPPED	0.000 s
13	And Verify the Model "Product 17"	SKIPPED	0.000 s
14	And Verify the Total "£736.23"	SKIPPED	0.000 s
	AFTER - com.tutorialsninja.demo.steps.Hooks.tearDown(io.cucumber.java.Scenario)	PASSED	0.354 s
	Verify Product Added To Shopping Cart Successfully		

#	Step / Hook Details	Status	Duration
			


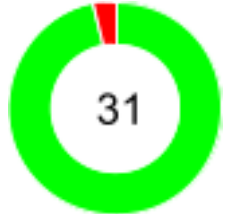
### Verify Product Added To Shopping Cart Successfully

<b>FAILED</b> DURATION - 3.762 s / 12:38:59.811 pm // 12:39:03.573 pm / Desktop page test @author_NP @smoke @regression		Steps Total - 14 Pass - 1 Fail - 1 Skip - 12	
---	--	--	---

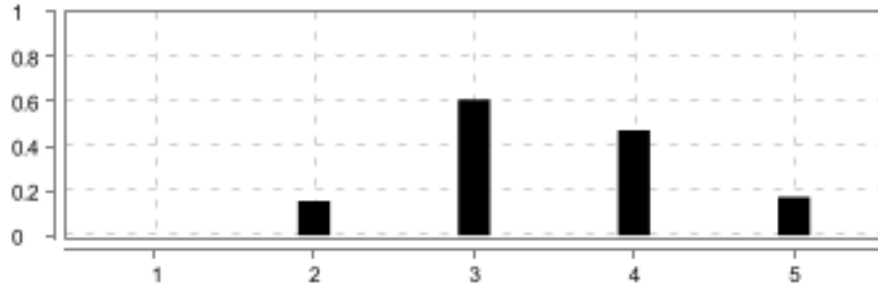

#	Step / Hook Details	Status	Duration
1	When I mouse hover and click on desktop tab	PASSED	0.167 s
2	And I select currency "£Pound Sterling" org.openqa.selenium.support.ui.UnexpectedTagNameException: Element should have been "select" but was "span" Build info: version: '4.16.0', revision: '15400459dd*' System info: os.name: 'Windows 11', os.arch: 'amd64', os.version: '10.0', java.version: '17.0.8' Driver info: driver. version: unknown at org.openqa.selenium.support.ui.Select.<init>(Select.java:46) at com.tutorialsninja.demo.utility.Utility.selectByVisibleTextFromDropDown(Utility.java:147) at com.tutorialsninja.demo.pages.DesktopsPage.MouseHoverOnCurrencyDropDownAndClick(DesktopsPage.java:78) at com.tutorialsninja.demo.steps.DesktopsSteps.iSelectCurrency(DesktopsSteps.java:28) at ?.I select currency "£Pound Sterling"(file:///C:/Users/patel/IdeaProjects/com-tutorialsninja-cucumber-sw06/src/test/resources/features/desktopstest.feature:19) * Not displayable characters are replaced by '?'.	FAILED	0.025 s
3	And I click on show all desktops	SKIPPED	0.000 s
4	And I select product sort by "Name (A - Z)"	SKIPPED	0.000 s
5	And I select product "Sony VAIO"	SKIPPED	0.000 s
6	Then Verify the Text "Sony VAIO" is displayed	SKIPPED	0.000 s
7	And I add quantity 1 for product using Select class.	SKIPPED	0.000 s
8	And I click on add to cart button	SKIPPED	0.000 s
9	And Verify the Message "Success: You have added "Sony VAIO" to your shopping cart!"	SKIPPED	0.000 s

#	Step / Hook Details	Status	Duration
10	And I click on shopping cart button	SKIPPED	0.000 s
11	Then I should see shopping cart text	SKIPPED	0.000 s
12	And Verify the Product name "Sony VAIO"	SKIPPED	0.000 s
13	And Verify the Model "Product 19"	SKIPPED	0.000 s
14	And Verify the Total "£736.23"	SKIPPED	0.000 s
	AFTER - com.tutorialsninja.demo.steps.Hooks.tearDown(io.cucumber.java.Scenario)	PASSED	0.352 s
	Verify Product Added To Shopping Cart Successfully		
			

## Laptops and Notebook page test cases

<b>FAILED</b>	DURATION - 19.447 s	Scenarios Total - 2 Pass - 1 Fail - 1 Skip - 0		Steps Total - 31 Pass - 30 Fail - 1 Skip - 0	
/ 12:39:03.581 pm // 12:39:23.028 pm /					

## Verify that products price display High To Low successfully

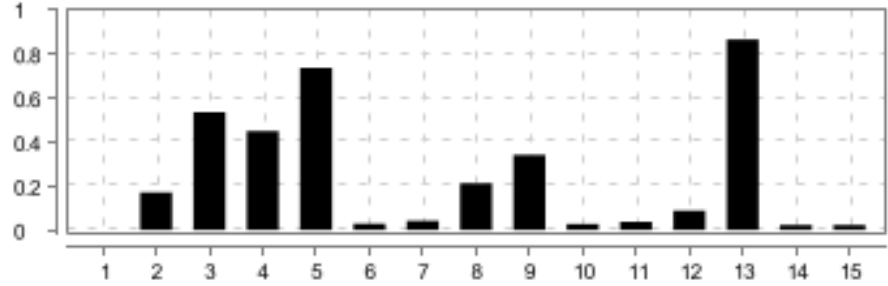

<div>PASSED</div> <div>DURATION - 4.860 s</div>		<div></div>	<div>Steps</div> <div>Total - 5</div> <div>Pass - 5</div> <div>Fail - 0</div> <div>Skip - 0</div>	<div></div>
<div>/ 12:39:03.581 pm // 12:39:08.441 pm /</div>				
<div>Laptops and Notebook page test cases</div>				
<div>@author_NP @smoke @regression @sanity</div>				

#	Step / Hook Details	Status	Duration
1	Given I am on the homepage	PASSED	0.000 s
2	And I hover on Laptops & Notebooks Tab and click	PASSED	0.154 s

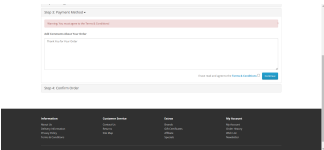


#	Step / Hook Details	Status	Duration
3	And I click on "Show All Laptops & Notebooks"	PASSED	0.608 s
4	And I select Sort By "Price (High > Low)"	PASSED	0.470 s
5	Then I can see the Product price will arrange in High to Low order.	PASSED	0.171 s


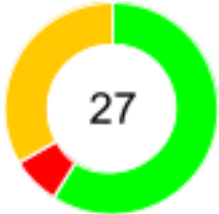
### Verify that user place order successfully

FAILED	DURATION - 14.581 s		<div>Steps</div> <div>Total - 26</div> <div>Pass - 25</div> <div>Fail - 1</div> <div>Skip - 0</div>	
/ 12:39:08.447 pm // 12:39:23.028 pm /				
Laptops and Notebook page test cases				
@author_NP @smoke @regression				

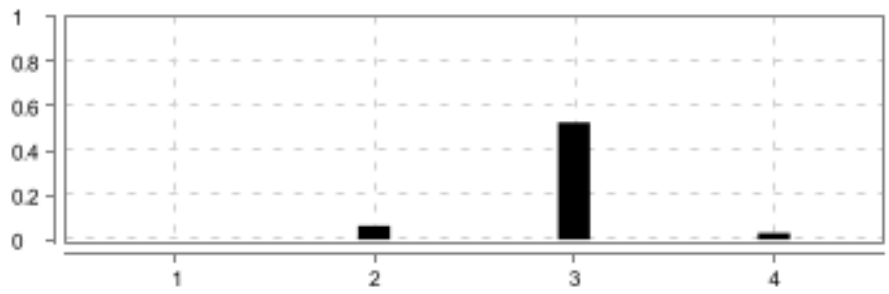

#	Step / Hook Details	Status	Duration
1	Given I am on the homepage	PASSED	0.000 s
2	And I hover on Laptops & Notebooks Tab and click	PASSED	0.171 s
3	And I click on "Show All Laptops & Notebooks"	PASSED	0.535 s
4	And I select Sort By "Price (High > Low)"	PASSED	0.450 s
5	And I select Product 'MacBook'	PASSED	0.738 s
6	Then I can see the text 'MacBook'	PASSED	0.029 s
7	And I click on 'Add To Cart' button	PASSED	0.042 s
8	Then I can see the message 'Success: You have added MacBook to your shopping cart!'	PASSED	0.213 s
9	And I click on link 'shopping cart' displayed into success message	PASSED	0.342 s
10	Then I can able to see the text "Shopping Cart"	PASSED	0.027 s
11	Then I can able to see the Product name "MacBook"	PASSED	0.037 s
12	And I change Quantity to 2	PASSED	0.087 s
13	And I click on 'Update' Tab	PASSED	0.866 s
14	Then I can see the message 'Success: You have modified your shopping cart!'	PASSED	0.022 s
15	Then I can see the Total £737.45	PASSED	0.022 s
16	And I click on 'Checkout' button	PASSED	0.306 s
17	Then I can see the text 'Checkout'	PASSED	0.025 s
18	Then I can see the Text 'New Customer'	PASSED	5.033 s
19	And I click on 'Guest Checkout' radio button	PASSED	0.043 s

#	Step / Hook Details	Status	Duration
20	And I click on 'Continue' tab	PASSED	0.044 s
21	And I fill the mandatory fields	PASSED	1.190 s
22	And I click on 'Continue' Button	PASSED	0.045 s
23	And I add Comments About your order into text area	PASSED	0.572 s
24	And I check the Terms & Conditions check box	PASSED	0.040 s
25	And I click on 'Continue' button	PASSED	0.053 s
26	Then I can see the message 'Warning: Payment method required!'	FAILED	0.246 s
	<pre> java.lang.AssertionError: Error expected [Warning: Payment method required! ×] but found [Warning: You must agree to the Terms &amp; Conditions! ×]     at org.testng.Assert.fail(Assert.java:111)     at org.testng.Assert.failNotEquals(Assert.java:1578)     at org.testng.Assert.assertEqualsImpl(Assert.java:150)     at org.testng.Assert.assertEquals(Assert.java:132)     at org.testng.Assert.assertEquals(Assert.java:656)     at com.tutorialsninja.demo.steps.LaptopsAndNotebooksSteps.iCanSeeTheMessageWarningPaymentMethodRequired(LaptopsAndNotebooksSteps.java:170)     at ?.I can see the message 'Warning: Payment method required!'(file:///C:/Users/patel/IdeaProjects/com-tutorialsninja-cucumber-sw06/src/test/resources/features/laptopsandnotebookstest.feature:41)     * Not displayable characters are replaced by '?'. </pre>		
	AFTER - com.tutorialsninja.demo.steps.Hooks.tearDown(io.cucumber.java.Scenario)	PASSED	0.354 s
	Verify that user place order successfully		
			

## User Accounts test cases

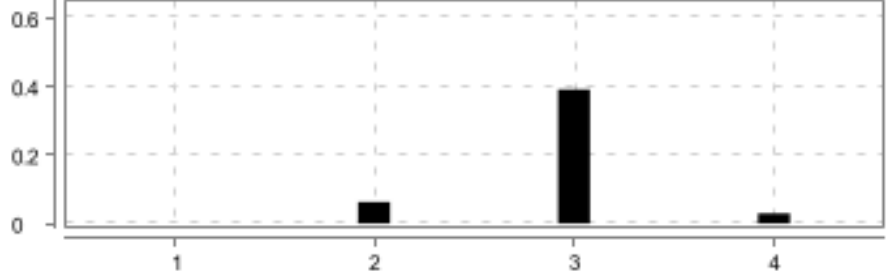

<b>FAILED</b>	<b>DURATION - 1 m 37.627 s</b>	<b>Scenarios</b> Total - 4 Pass - 2 Fail - 2 Skip - 0		<b>Steps</b> Total - 27 Pass - 16 Fail - 2 Skip - 9	
/ 12:39:23.038 pm // 12:41:00.665 pm /					

Verify user should navigate to register page successfully

<b>PASSED</b>	DURATION - 3.804 s		<b>Steps</b> Total - 4 Pass - 4 Fail - 0 Skip - 0	
/ 12:39:23.038 pm // 12:39:26.842 pm /				
User Accounts test cases				
@author_NP @regression @sanity				

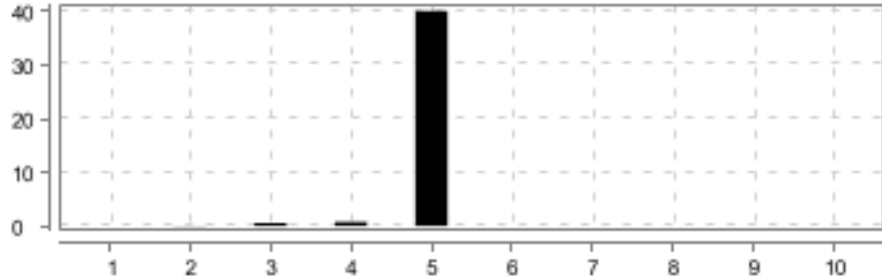
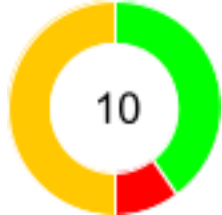
#	Step / Hook Details	Status	Duration
1	Given I am on the homepage	PASSED	0.000 s
2	And I click on My Account link	PASSED	0.061 s
3	And call the method selectMyAccountOptions method with parameter "Register"	PASSED	0.527 s
4	Then I can see the text 'Register Account'	PASSED	0.029 s

### Verify user should navigate to login page successfully

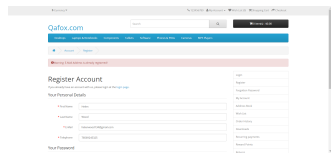
<b>PASSED</b>	DURATION - 3.670 s		<b>Steps</b> Total - 4 Pass - 4 Fail - 0 Skip - 0	
/ 12:39:26.846 pm // 12:39:30.516 pm /				
User Accounts test cases				
@author_NP @smoke @regression				

#	Step / Hook Details	Status	Duration
1	Given I am on the homepage	PASSED	0.000 s
2	And I click on My Account link	PASSED	0.063 s
3	And I call the method selectMyAccountOptions method with parameter "Login"	PASSED	0.392 s
4	Then I can see the text 'Returning Customer'	PASSED	0.030 s

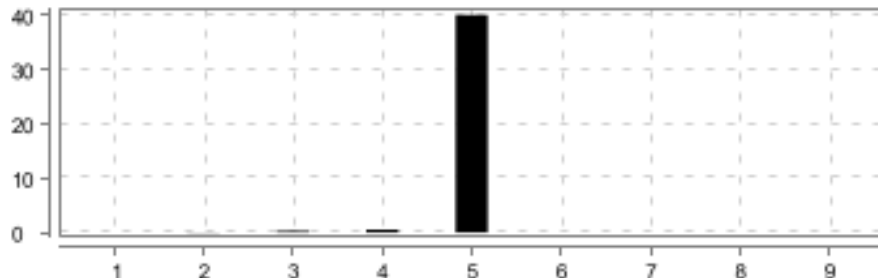

### Verify that user register account successfully

<div>FAILED</div> <div>DURATION - 45.630 s</div>			<div>Steps</div> <div>Total - 10</div> <div>Pass - 4</div> <div>Fail - 1</div> <div>Skip - 5</div>	
/ 12:39:30.520 pm // 12:40:16.150 pm /				
User Accounts test cases				
@author_NP @regression				

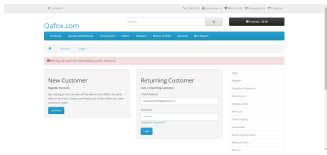
#	Step / Hook Details	Status	Duration
1	Given I am on the homepage	PASSED	0.000 s
2	And I click on My Account link	PASSED	0.068 s
3	And I can call the method selectMyAccountOptions method with parameter "Register"	PASSED	0.543 s
4	And I enter First Name and I enter Last Name and I enter Email and I enter Telephone and I enter Password and I enter Password Confirm and I select Subscribe Yes radio button and I click on Privacy Policy check box and I click on Continue button	PASSED	0.744 s
5	Then I can see the message 'Your Account Has Been Created!' org.openqa.selenium.NoSuchElementException: no such element: Unable to locate element: {"method":"xpath","selector":"//h1[text()='Your Account Has Been Created!']"} (Session info: chrome=120.0.6099.110) For documentation on this error, please visit: https://www.selenium.dev/documentation/webdriver/troubleshooting/errors#no-such-element-exception Build info: version: '4.16.0', revision: '15400459dd*' System info: os.name: 'Windows 11', os.arch: 'amd64', os.version: '10.0', java.version: '17.0.8' Driver info: org.openqa.selenium.chrome.ChromeDriver Command: [0fdbf8f19f609cd69220e71e372ac7d0, findElement {using=xpath, value=//h1[text()='Your Account Has Been Created!']}] Capabilities {acceptInsecureCerts: false, browserName: chrome, browserVersion: 120.0.6099.110, chrome: {chromedriverVersion: 120.0.6099.109 (3419140ab66..., userDataDir: C:\Users\patel\AppData\Loca...}, fedcm:accounts: true, goog:chromeOptions: {debuggerAddress: localhost:60346}, networkConnectionEnabled: false, pageLoadStrategy: normal, platformName: windows, proxy: Proxy(), se:cdp: ws://localhost:60346/devtoo..., se:cdpVersion: 120.0.6099.110, setWindowRect: true, strictFileInteractability: false, timeouts: {implicit: 0, pageLoad: 300000, script: 30000}, unhandledPromptBehavior: dismiss and notify, webauthn:extension:credBlob: true, webauthn:extension:largeBlob: true, webauthn:extension:minPinLength: true, webauthn:extension:prf: true, webauthn:virtualAuthenticators: true} Session ID: 0fdbf8f19f609cd69220e71e372ac7d0 at java.base/jdk.internal.reflect.NativeConstructorAccessorImpl.newInstance0(Native Method) at java.base/jdk.internal.reflect.NativeConstructorAccessorImpl.newInstance(NativeConstructorAccessorImpl.java:77) at java.base/jdk.internal.reflect.DelegatingConstructorAccessorImpl.newInstance(DelegatingConstructorAccessorImpl.java:45) at java.base/java.lang.reflect.Constructor.newInstanceWithCaller(Constructor.java:499) at java.base/java.lang.reflect.Constructor.newInstance(Constructor.java:480) at org.openqa.selenium.remote.codec.w3c.W3CHttpResponseCodec.createException(W3CHttpResponseCodec.java:200) at org.openqa.selenium.remote.codec.w3c.W3CHttpResponseCodec.decode(W3CHttpResponseCodec.java:133) at org.openqa.selenium.remote.codec.w3c.W3CHttpResponseCodec.decode(W3CHttpResponseCodec.java:52) at org.openqa.selenium.remote.HttpCommandExecutor.execute(HttpCommandExecutor.java:191) at org.openqa.selenium.remote.service.DriverCommandExecutor.invokeExecute(DriverCommandExecutor.java:200) at org.openqa.selenium.remote.service.DriverCommandExecutor.execute(DriverCommandExecutor.java:175) at org.openqa.selenium.remote.RemoteWebDriver.execute(RemoteWebDriver.java:523)	FAILED	40.070 s

#	Step / Hook Details	Status	Duration
	<pre> at org.openqa.selenium.remote.ElementLocation\$ElementFinder\$2.findElement(ElementLocation.java:165) at org.openqa.selenium.remote.ElementLocation.findElement(ElementLocation.java:59) at org.openqa.selenium.remote.RemoteWebDriver.findElement(RemoteWebDriver.java:360) at org.openqa.selenium.remote.RemoteWebDriver.findElement(RemoteWebDriver.java:354) at org.openqa.selenium.support.pagefactory.DefaultElementLocator.findElement(DefaultElementLocator.java:68) at org.openqa.selenium.support.pagefactory.internal.LocatingElementHandler.invoke(LocatingElementHandler.java:38) at jdk.proxy2/jdk.proxy2.\$Proxy29.getText(Unknown Source) at com.tutorialsninja.demo.utility.Utility.getTextFromElement(Utility.java:63) at com.tutorialsninja.demo.pages.MyAccountsPage.getTextAccountCreated(MyAccountsPage.java:137) at com.tutorialsninja.demo.steps.MyAccountsSteps.iCanSeeTheMessageYourAccountHasBeenCreated(MyAccountsSteps.java:56) at ?.I can see the message 'Your Account Has Been Created!'(file:///C:/Users/patel/IdeaProjects/com-tutorialsninja-cucumber-sw06/src/test/ resources/features/myaccounttest.feature:24) * Not displayable characters are replaced by '?'. </pre>		
6	And I click on Continue button	SKIPPED	0.000 s
7	And I click on my Accounts Link.	SKIPPED	0.000 s
8	And I call the method "selectMyAccountOptions" method and pass the parameter "Logout"	SKIPPED	0.000 s
9	Then I can see the text 'Account Logout'	SKIPPED	0.000 s
10	And I click on the continue button	SKIPPED	0.000 s
	AFTER - com.tutorialsninja.demo.steps.Hooks.tearDown(io.cucumber.java.Scenario)	PASSED	0.332 s
	Verify that user register account successfully		
			



### Verify that user should Login and Logout successfully

<div>FAILED</div> <div>DURATION - 44.509 s</div>		<div></div>	<div>Steps</div> <div>Total - 9</div> <div>Pass - 4</div> <div>Fail - 1</div> <div>Skip - 4</div>	<div></div>
/ 12:40:16.156 pm // 12:41:00.665 pm /				
User Accounts test cases				
@author_NP @regression				

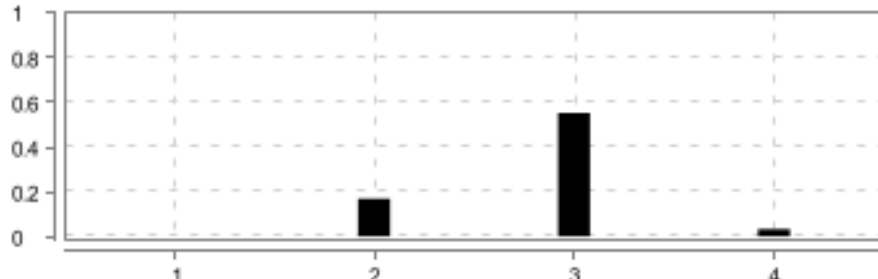

#	Step / Hook Details	Status	Duration
1	Given I am on the homepage	PASSED	0.000 s
2	And I click on My Account link	PASSED	0.064 s
3	And I can call the method selectMyAccountOptions method with the parameter "Login"	PASSED	0.333 s
4	And I enter Email address and and I enter Password and I click on Login button	PASSED	0.514 s
5	Then I can see the text "My Account"	FAILED	40.119 s
	<p>org.openqa.selenium.NoSuchElementException: no such element: Unable to locate element: {"method":"xpath","selector":"//h2[text()='My Account']"} (Session info: chrome=120.0.6099.110) For documentation on this error, please visit: <a href="https://www.selenium.dev/documentation/webdriver/troubleshooting/errors#no-such-element-exception">https://www.selenium.dev/documentation/webdriver/troubleshooting/errors#no-such-element-exception</a> Build info: version: '4.16.0', revision: '15400459dd*' System info: os.name: 'Windows 11', os.arch: 'amd64', os.version: '10.0', java.version: '17.0.8' Driver info: org.openqa.selenium.chrome.ChromeDriver Command: [a4e4e9668ffbb9ebb696f773f3b64402, findElement {using=xpath, value=//h2[text()='My Account']}] Capabilities {acceptInsecureCerts: false, browserName: chrome, browserVersion: 120.0.6099.110, chrome: {chromedriverVersion: 120.0.6099.109 (3419140ab66..., userDataDir: C:\Users\patell\AppData\Loca...}, fedcm:accounts: true, goog:chromeOptions: {debuggerAddress: localhost:60390}, networkConnectionEnabled: false, pageLoadStrategy: normal, platformName: windows, proxy: Proxy(), se.cdp: ws://localhost:60390/devtoo..., se.cdpVersion: 120.0.6099.110, setWindowRect: true, strictFileInteractability: false, timeouts: {implicit: 0, pageLoad: 300000, script: 30000}, unhandledPromptBehavior: dismiss and notify, webauthn:extension:credBlob: true, webauthn:extension:largeBlob: true, webauthn:extension:minPinLength: true, webauthn:extension:prf: true, webauthn:virtualAuthenticators: true} Session ID: a4e4e9668ffbb9ebb696f773f3b64402</p> <p>at java.base/jdk.internal.reflect.NativeConstructorAccessorImpl.newInstance0(Native Method)  at java.base/jdk.internal.reflect.NativeConstructorAccessorImpl.newInstance(NativeConstructorAccessorImpl.java:77)  at java.base/jdk.internal.reflect.DelegatingConstructorAccessorImpl.newInstance(DelegatingConstructorAccessorImpl.java:45)  at java.base/java.lang.reflect.Constructor.newInstanceWithCaller(Constructor.java:499)  at java.base/java.lang.reflect.Constructor.newInstance(Constructor.java:480)  at org.openqa.selenium.remote.codec.w3c.W3CHttpResponseCodec.createException(W3CHttpResponseCodec.java:200)  at org.openqa.selenium.remote.codec.w3c.W3CHttpResponseCodec.decode(W3CHttpResponseCodec.java:133)  at org.openqa.selenium.remote.codec.w3c.W3CHttpResponseCodec.decode(W3CHttpResponseCodec.java:52)  at org.openqa.selenium.remote.HttpCommandExecutor.execute(HttpCommandExecutor.java:191)  at org.openqa.selenium.remote.service.DriverCommandExecutor.invokeExecute(DriverCommandExecutor.java:200)  at org.openqa.selenium.remote.service.DriverCommandExecutor.execute(DriverCommandExecutor.java:175)  at org.openqa.selenium.remote.RemoteWebDriver.execute(RemoteWebDriver.java:523)  at org.openqa.selenium.remote.ElementLocation\$ElementFinder\$2.findElement(ElementLocation.java:165)  at org.openqa.selenium.remote.ElementLocation.findElement(ElementLocation.java:59)  at org.openqa.selenium.remote.RemoteWebDriver.findElement(RemoteWebDriver.java:360)  at org.openqa.selenium.remote.RemoteWebDriver.findElement(RemoteWebDriver.java:354)  at org.openqa.selenium.support.pagefactory.DefaultElementLocator.findElement(DefaultElementLocator.java:68)  at org.openqa.selenium.support.pagefactory.internal.LocatingElementHandler.invoke(LocatingElementHandler.java:38)  at jdk.proxy2/jdk.proxy2.\$Proxy29.getText(Unknown Source)  at com.tutorialsninja.demo.utility.Utility.getTextFromElement(Utility.java:63)  at com.tutorialsninja.demo.pages.MyAccountsPage.getTextMyAccount(MyAccountsPage.java:157)  at com.tutorialsninja.demo.steps.MyAccountsSteps.iCanSeeTheTextMyAccount(MyAccountsSteps.java:110)  at ?.I can see the text "My Account"(file:///C:/Users/patell/IdeaProjects/com-tutorialsninja-cucumber-sw06/src/test/resources/features/myaccounttest.feature:37)</p>		

#	Step / Hook Details	Status	Duration
	* Not displayable characters are replaced by '?'. And I click on the My Account Link. And I call the method "selectMyAccountOptions" method and pass the parameter "Logout" Then I can see text "Account Logout" And I click on Continue button	SKIPPED	0.000 s
6	And I click on the My Account Link.	SKIPPED	0.000 s
7	And I call the method "selectMyAccountOptions" method and pass the parameter "Logout"	SKIPPED	0.000 s
8	Then I can see text "Account Logout"	SKIPPED	0.000 s
9	And I click on Continue button	SKIPPED	0.000 s
	AFTER - com.tutorialsninja.demo.steps.Hooks.tearDown(io.cucumber.java.Scenario)	PASSED	0.348 s
	Verify that user should Login and Logout successfully		
			

### Verify user should navigate to the pages successfully

PASSED	DURATION - 12.129 s	Scenarios Total - 3 Pass - 3 Fail - 0 Skip - 0		Steps Total - 12 Pass - 12 Fail - 0 Skip - 0	
/ 12:41:00.671 pm // 12:41:12.800 pm /					

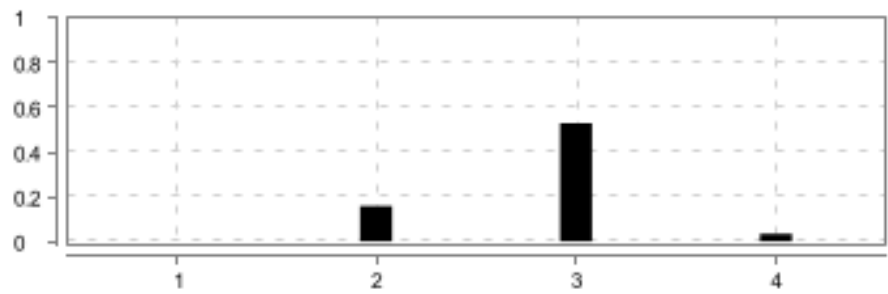

### Verify user should navigate to desktops page successfully

PASSED	DURATION - 4.211 s		Steps Total - 4 Pass - 4 Fail - 0 Skip - 0	
/ 12:41:00.671 pm // 12:41:04.882 pm /				
Verify user should navigate to the pages successfully				
@author_NP @regression @sanity				

#	Step / Hook Details	Status	Duration
1	Given I am on the homepage	PASSED	0.000 s
2	And I hover on the Desktops tab and click	PASSED	0.168 s

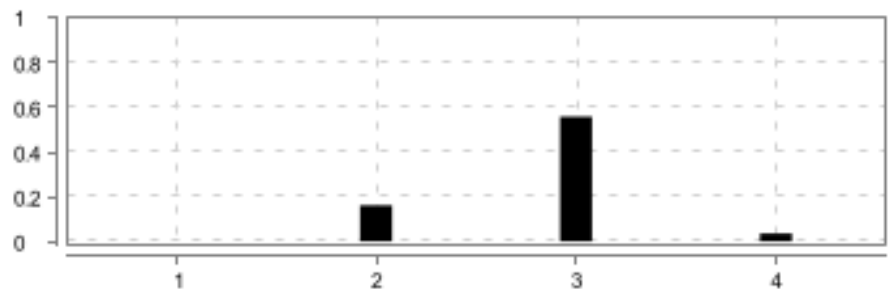

#	Step / Hook Details	Status	Duration
3	And call selectMenu method and pass the menu "Show AllDesktops"	PASSED	0.553 s
4	Then I can see the text 'Desktops'	PASSED	0.033 s

### Verify user should navigate to LaptopsAndNotebooks page successfully

PASSED	DURATION - 3.876 s		Steps Total - 4 Pass - 4 Fail - 0 Skip - 0	
/ 12:41:04.887 pm // 12:41:08.763 pm /				
Verify user should navigate to the pages successfully				
@author_NP @smoke @regression				

#	Step / Hook Details	Status	Duration
1	Given I am on the homepage	PASSED	0.000 s
2	And I hover on the Laptops & Notebooks tab and click	PASSED	0.159 s
3	And call selectMenu method and pass the menu "Show AllLaptops & Notebooks"	PASSED	0.529 s
4	Then I can see the text 'Laptops & Notebooks'	PASSED	0.034 s

### Verify user should navigate to Components page successfully

PASSED	DURATION - 4.029 s		Steps Total - 4 Pass - 4 Fail - 0 Skip - 0	
/ 12:41:08.771 pm // 12:41:12.800 pm /				
Verify user should navigate to the pages successfully				
@author_NP @regression				

#	Step / Hook Details	Status	Duration
1	Given I am on the homepage	PASSED	0.000 s
2	And I hover on the Components tab and click	PASSED	0.161 s
3	And call selectMenu method and pass the menu "Show AllComponents"	PASSED	0.559 s
4	Then I can see the text 'Components'	PASSED	0.035 s