


Steps to create JIRA free account and Scrum Project

Step1: Load the below url in a browser

<https://www.atlassian.com/try/cloud/signup?bundle=jira-software>




The image shows the Jira Software Cloud Free sign-up page. The header features the Jira logo and the text "Jira Software Cloud Free". Below the header is a large illustration of a team working on a Jira board. To the right of the illustration is a white sign-up box with the heading "Get started" and the subtext "Free for up to 10 users". Inside the box, there is a "Continue with Google" button, an "OR" separator, and a "Work email" input field. Below the input field is a link to the "Atlassian Cloud Terms of Service and Privacy Policy". At the bottom of the box is an "Agree" button. Below the "Agree" button, it states "NO CREDIT CARD REQUIRED". At the very bottom of the page, it says "This site is protected by reCAPTCHA and the Google Privacy Policy and Terms of Service apply." and the Atlassian logo.

Jira Software
Cloud Free

Trusted by over 65,000 teams worldwide

✓ Scale agile practices
✓ Consolidate workflows
✓ Expand visibility
✓ Plan, track, and release

Get started
Free for up to 10 users

 Continue with Google

OR


Work email

By clicking below, you agree to the Atlassian Cloud Terms of Service and Privacy Policy.

Agree

NO CREDIT CARD REQUIRED


This site is protected by reCAPTCHA and the Google Privacy Policy and Terms of Service apply.

 **ATLASSIAN**

Step2: Enter your valid mail Id or Continue with Google and click Agree

Jira Software

Cloud Free



Trusted by over 65,000 teams worldwide



- ✓ Scale agile practices
- ✓ Consolidate workflows
- ✓ Expand visibility
- ✓ Plan, track, and release

Get started

Free for up to 10 users

 Continue with Google

OR

Work email

testleaftrainings@testleaf.com



By clicking below, you agree to the Atlassian Cloud [Terms of Service](#) and [Privacy Policy](#).

Agree

NO CREDIT CARD REQUIRED

This site is protected by reCAPTCHA and the Google [Privacy Policy](#) and [Terms of Service](#) apply.



Verify and activate your account



We emailed
testleaftrainings@testleaf.com a link to
verify your account and get started.



Open Gmail



Open Outlook

Didn't receive an email?
Check your spam folder or [resend email](#).

Step3: Open you mail box and Click on Verify your email in the received mail from Atlassian

Search Testleaf Training (Ctrl+E)

Today		
Atlassian		
Verify your email for Atlassian		
Hi testleaf.trainings! A sign in a...		12:38 PM
Last Week		
GitHub		
[GitHub] Please verify your device		
Hey testleaf.trainings! A sign in a...		Wed 8/23
GitHub		
[GitHub] Please verify your device		
Hey testleaf.trainings! A sign in a...		Tue 8/22
GitHub		
[GitHub] Please verify your device		
Hey testleaf.trainings! A sign in a...		Mon 8/21
GitHub		
[GitHub] Please verify your device		
Hey testleaf.trainings! A sign in a...		Mon 8/21
Two Weeks Ago		
GitHub		
[GitHub] Please verify your device		
Hey testleaf.trainings! A sign in a...		8/19/2023
GitHub		
[GitHub] Please verify your device		
Hey testleaf.trainings! A sign in a...		8/16/2023
Three Weeks Ago		
GitHub		
[GitHub] Please verify your device		

Verify your email for Atlassian

Click [here](#) to download pictures. To help protect your privacy, Outlook prevented automatic download of some pictures in this message.

Conversation with ☐ Atlassian; ☐ Testleaf Training; ▾




You're nearly there!

Hi testleaf.trainings,

To finish setting up your account and start using Atlassian products, confirm we've got the correct email for you.

[Verify your email](#)



Email address verified 
Finish setting up your account

Email address

testleaf.trainings@testleaf.com

Full name

Password



By signing up, I accept the [Atlassian Cloud Terms of Service](#)
and acknowledge the [Privacy Policy](#).

Continue



One account for Jira, Confluence, Trello and more.

This page is protected by reCAPTCHA and the Google [Privacy Policy](#) and [Terms of Service](#) apply.

Step4: Enter your full name and Create password. Then Click on Continue



Email address verified 
Finish setting up your account

Email address

testleaf.trainings@testleaf.com

Full name

Testleaf Trainings

Password

.....



Good

By signing up, I accept the Atlassian [Cloud Terms of Service](#)
and acknowledge the [Privacy Policy](#).

Continue




One account for Jira, Confluence, Trello and [more](#).

This page is protected by reCAPTCHA and the Google [Privacy Policy](#) and [Terms of Service](#) apply.

Step5: Go through the Not a Robot verification




Select all squares with
motorcycles
If there are none, click skip



NEXT





Step6: Enter your site name (eg- manual-testing-demo) and Click Agree



Jira Software

Cloud Free

Trusted by over 65,000 teams worldwide

 Square   


- ✓ Scale agile practices
- ✓ Consolidate workflows
- ✓ Expand visibility
- ✓ Plan, track, and release

Welcome back, Testleaf

Work email


[Sign in with a different Atlassian account](#)

Your site ?

.atlassian.net 

By clicking below, you agree to the [Atlassian Cloud Terms of Service](#) and [Privacy Policy](#).

Agree

NO CREDIT CARD REQUIRED
 **ATLASSIAN**

Step7: Skip Questions

Tell us a bit about yourself



This helps us personalise your experience.

What type of team do you work in?

IT Support Software Development


Human Resources Operations Sales

Finance Customer Service Legal

Marketing

Other


Skip question

We keep your info safe in accordance with our [privacy policy](#). 

Step8: Select Scrum project and Click Next

Select a template for your first project


If you're not sure what to choose, don't worry. You can quickly create a new project if this one's not right for you.



KANBAN
A simple board to visualize your workflow


A flexible and efficient way to manage agile work, with a board and timeline.

POPULAR



SCRUM
Deliver work in short, repeatable time blocks

Plan, prioritize, and schedule work using agile sprints with a backlog, board and timeline.



BUSINESS
Collaboration for business teams

Designed to help your business team collaborate and connect, with list and calendar views, forms, and more.

Jira Software

Jira Work Management

Next

Jira Software

Your work ▾ Projects ▾ Filters ▾ Dashboards ▾ Teams ▾ Apps ▾ Create

Search

My Scrum Project
Software project

You're on the Free plan

UPGRADE

PLANNING

Timeline

Backlog

Board

DEVELOPMENT

Code

Project pages

Add shortcut

Project settings

Projects / My Scrum Project

Backlog

TT

Epic ▾

Insights

SCRUM Sprint 1 Add dates (0 issues) 0 0 0 Start sprint

Plan your sprint

Drag issues from the **Backlog** section, or create new issues, to plan the work for this sprint. Select **Start sprint** when you're ready.

What needs to be done?

Backlog (0 issues) 0 0 0 Create sprint

Quickstart

Create a project

Deliver more often with scrum

Create an issue

What is the problem in Jira?

Issues are individual pieces of work that you assign to teammates.

Issues can be tasks or stories.