

The Step-by-Step Blueprint to \$5k/Month

This is your actionable roadmap to building a profitable online business through affiliate marketing. Whether you're completely new to online business or looking to scale your current efforts, this blueprint breaks down exactly what you need to do, when to do it, and how to maximize your results.

The Foundation: How Traffic Becomes Profit

The Core Principle

Traffic costs money. Traffic makes money. It takes money to make money. This isn't just a catchy phrase—it's the fundamental truth of online business that separates those who succeed from those who spin their wheels.

Your mission is simple: Create a website that is worth sending traffic to that website. A website that is worth sending traffic to, is one that provides genuine value to somebody else. When you send traffic to a website that provides value, you can leverage that value to generate income.



Traffic

Targeted visitors who need solutions



Website

Value-driven content that builds trust



Product

Solution that solves their problem



Profit

Commission from every sale

Your Four-Step Blueprint Overview

Success in affiliate marketing isn't complicated—it's systematic. Follow these four essential steps in order, and you'll build a business that generates consistent income. Each step builds on the previous one, creating a powerful system that converts traffic into revenue.

01

Product Selection

Select a high-converting product that provides real value to your target audience

02

Domain + Web Hosting

Purchase a trustworthy domain and reliable web hosting to create your online presence

03

Website Creation

Build a conversion-focused website that guides visitors toward your affiliate offer

04

Traffic Generation

Send targeted traffic to your website and watch the sales roll in



Critical Success Factor: Each step matters. Rushing through product selection or skimping on web hosting can derail your entire operation. Do each step right, and you'll build a sustainable income stream.

Step 1: Product Selection

Platform: WarriorPlus

Your first decision determines everything that follows. Select a product you genuinely believe will provide value to somebody else—something worth sending traffic to. A product that provides a solution to a problem will provide value to anybody who has that problem. This isn't about finding any product; it's about finding the RIGHT product.

When evaluating products at **WarriorPlus**, focus on proven winners. Look for products with strong metrics that indicate real market demand and satisfied customers. Your reputation depends on the quality of what you promote.



High Conversion Rate

More visitors become buyers, maximizing your traffic investment



Low Refund Rate

Quality products keep customers satisfied and your commissions secure



Good Customer Value

Real value builds your reputation and generates repeat traffic






High Commission Rate

Better payouts mean you reach \$5k/month faster

Step 2: Domain + Web Hosting

Your domain and hosting are the foundation of your online business. Purchase a domain that relates to your selected product—this builds instant trust with visitors who know nothing about you except the web address they see in their browser. Trust equals sales, and your domain is your first impression.

Choose a .com domain whenever possible. Domains start at around \$10 yearly, but you'll need web hosting to make your site live. The smart move? Purchase hosting and domain from the same provider—many hosting packages include a free domain, saving you money from day one.

	<div>Hostinger</div> <div>\$19/Month or \$143/2 Years + Free Domain</div> <div><ul style="list-style-type: none">Create up to 50 Websites50 GB of World’s Fastest NVMe Storage5 Mailboxes per Website - Free for 1 YearDaily and On-Demand Backups to Prevent any Data LossBuild an Ecommerce Site with AIAI Agent for WordPressEnjoy Maximum Website Speed with Free CDN</div> <div>Get Hostinger Business Web Hosting</div>
	<div>Bluehost</div> <div>\$19/Month or \$150/3 Years + Free Domain</div> <div><ul style="list-style-type: none">50 Websites50 GB NVMe StorageIdeal for 200k Visits/MonthAI Site Creation Tools99.99% Uptime SLA30-day Money-Back GuaranteeFree Domain1st Year Free Site Migration ToolFree CDN</div> <div>Get Bluehost Business Web Hosting</div>
	<div>Hostgator</div> <div>\$19/Month or \$178/3 Years + Free Domain</div> <div><ul style="list-style-type: none">50 Websites50 GB SSD StorageIdeal for 200k Visits/Month30-day Money Back GuaranteeFree Domain 1st YearFree Site Migration ToolFree CDN - Cloudflare with Argo Routing</div> <div>Get Hostgator Business Web Hosting</div>
	<div>Namecheap</div> <div>\$10/Month or \$107/2 Years + Free Domain</div> <div><ul style="list-style-type: none">Unlimited Websites50 GB SSDUnlimited MailboxesAutoBackup & Cloud StorageAI Website BuilderAI ToolsImunify360 Security</div> <div>Get Namecheap Stellar Business Web Hosting</div>
	<div>Godaddy</div> <div>\$37/Month or \$228/3 Years + Free Domain</div> <div><ul style="list-style-type: none">1 Website10 GB NVMe StorageGoDaddy Managed Hosting for WordPress Control PanelFree Domain*Free EmailFree SSL Certificate, No Renewal Fees30-day Money Back GuaranteeSite Security IncludedUp to 2x Faster Performance with CDN7</div> <div>Get Godaddy Wordpress Basic Web Hosting</div>

Pro Tip: Invest in a hosting plan with a Content Delivery Network (CDN). Having a CDN is like owning the whole hotel instead of renting one room—it gives you complete control and better performance.

Step 3: Website Creation

Now you own the digital real estate where your business lives. This is where you create your money-making system. You don't have to create products, manage customer service, handle refunds, deal with storage, or arrange shipping. Your job is simpler and more profitable: get people to click your affiliate link.

1

Landing Page Setup

Create your page using WordPress, Hostinger AI website builder, or Vibe code with AI. Focus on clarity and compelling copy that speaks to your visitor's needs.

2

Lead Magnet Creation

Offer something valuable for free: an eBook, promotional material, or PLR product. This is your hook to capture email addresses.

3

Email Sequence Writing

Write compelling emails that continue building trust and promoting your offer. These will run automatically once someone subscribes.

4

Autoresponder Connection

Connect your email service (like Hostinger's Reach for \$6/month). Emails send automatically over days and weeks to warm subscribers.

5

Thank You Page

After subscribing, visitors land here. Include a prominent button with your affiliate link—this is where conversions happen.



The Funnel Flow: Visitor arrives at landing page → Subscribes for lead magnet → Receives automated emails → Clicks affiliate link → You earn commission. Simple, systematic, profitable.

Step 4: Traffic Generation

Traffic equals eyeballs. Eyeballs equal dollars. You've built the machine—now it's time to fuel it with targeted visitors who are ready to buy. Not all traffic is created equal. You want people who are already warmed up and interested in solutions like yours.

Solo Ads (Recommended for Beginners) - Udimi.com

Udimi connects you with vendors who have built lists of buyers interested in products from WarriorPlus, ClickBank, and JVZoo. These people have already shown buying intent—they're warmed up and ready to buy.

- 1 Click = 1 Targeted Person
- Average cost: \$0.35/click
- 250 clicks = \$88
- 500 clicks = \$175
- 1,000 clicks = \$350

Start here if you're new. It's the fastest path to validated traffic and real data about your funnel's performance.

Google Ads Performance Max

Performance Max campaigns use AI to promote your landing page across 5 channels: Google Search, Gmail, YouTube, Display, and Maps.

Minimum budget: \$20/day

More complex setup but massive scale potential. Google's targeting is unmatched—if anyone's interested in what you're offering, Google will find them.

Social Media (Organic + Paid)

Organic: Post valuable content consistently for free traffic. Builds authority over time.

Paid: Create ads accounts on Facebook, Instagram, or TikTok. Set daily budgets and choose posts to promote for immediate visibility.

Real Numbers: Your Path to \$5k/Month

Let's break down exactly how you go from a \$500 starting budget to \$5,000/month in commissions. This isn't theory—it's math based on realistic conversion rates and proven traffic sources. Follow this progression and adjust based on your actual results.

\$500

Starting Budget

Your initial investment in traffic

30%

Opt-In Rate

Visitors who subscribe

20%

Open Rate

Subscribers who read emails

10%

Click-Through

Readers who click your link

\$20

Avg Commission

Per sale earned

\$5000

Monthly Goal

Target income achieved

Campaign-by-Campaign Breakdown

Here's your roadmap campaign by campaign. Each step builds on the previous one, growing your list and your profits simultaneously. This is the exact progression that takes you from startup to \$5k/month.

Campaign 1: Foundation

Budget: \$500 → **1,000 Clicks** @ \$0.30/Click = -\$300

Results: 30% Opt In = 300 Subscribers → 5 Sales

@ \$20/Sale 100% Commission = **\$100 Revenue**

New Budget: \$300 (\$100 Revenue + \$200 Budget)

Campaign 2: Momentum

Budget: \$300 → **1,000 Clicks** @ \$0.30/Click = -\$300

Results: 40% Opt In = 400 Subscribers (700 total) → 20 Sales

@ \$20/Sale 100% Commission

= **\$400 Revenue**

New Budget: \$400 (\$400 Revenue + \$0 Budget)

Campaign 3: Acceleration

Budget: \$400 → **1,330 Clicks** @ \$0.30/Click = -\$400

Results: 50% Opt In = 665 Subscribers (1,365 total) → 40 Sales

@ \$20/Sale 100% Commission

= **\$800 Revenue**

New Budget: \$800 (\$800 Revenue + \$0 Budget)

Campaign 4: Scaling

Budget: \$800 → **2,000 Clicks** @ \$0.30/Click = -\$600

Results: 50% Opt In = 1,000 Subscribers (2,365 total) → 70 Sales

@ \$20/Sale 100% Commission

= **\$1,400 Revenue**

New Budget: \$1,600 (\$1,400 Revenue + \$200 Budget)

Campaign 5: Expansion

Budget: \$1,600 → **2,000 clicks** @ \$0.30/click = -\$600

Results: 50% Opt In = 1,000 Subscribers (3,365 total) → 100 Sales

@ \$20/Sale 100% Commission

= **\$2,000 Revenue**

New Budget: \$3,000 (\$2,000 Revenue + \$1,000 Budget)

Campaign 6: Target Achieved

Budget: \$3,000 → **2,000 clicks** @ \$0.30/click = -\$600

Results: 50% Opt In = 1,000 Subscribers (4,365 total) → 130 Sales

@ \$20/Sale 100% Commission

= **\$2,600 Revenue**

New Budget: **\$5,000** (\$2,600 Revenue + \$2,400 Budget)



Key Insight: Your growing email list is your most valuable asset. With 4,365 engaged subscribers by Campaign 6, you have a profit-generating machine that compounds with every new campaign. Notice how your subscriber list grows with each campaign, compounding your results. By Campaign 6, you're generating \$2,600 from a \$600 investment—that's a 433% ROI. Your growing list means each subsequent campaign performs better than the last.

Your Complete Investment Summary

Let's add up your total investment to reach \$5k/month. Transparency matters—you need to know exactly what this blueprint costs to execute. The good news? Your startup costs are minimal compared to traditional businesses, and you are building an asset that generates recurring income.

Product Selection

AI Franchise

Cost: Free to create account

Marketplace: warriorplus.com

Domain + Web Hosting

Cost: \$50/Year

Hostinger Business Web Hosting includes CDN and free domain. Best value for beginners building their first site.

Website + Emails

Cost: \$30/Year

Hostinger AI website builder + Reach autoresponder service at \$6/Month or \$30/Year provides everything you need for conversions.

Traffic Budget

Cost: \$500

Your initial traffic investment through [Udimi.com](https://udimi.com) for solo ads. This is working capital that generates returns and compounds.



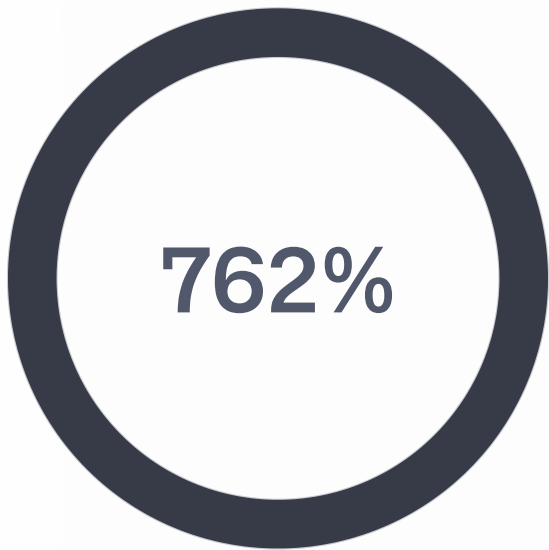
Total First-Year Investment

Everything you need to launch and scale to \$5k/month



Monthly Revenue Goal

Achievable within 6 campaigns following this blueprint



Annual ROI Potential

$\$500 + \$500 = 100\%$ Revenue
 $\$500 + (\$500 \times 9) = \$5,000 = 900\%$ Revenue
 $\$580 + (\$580 \times 7.62) = \$5,000 = 762\%$ Revenue

"The blueprint is clear. The numbers are real. The only variable is your execution. Start with Step 1 today, follow the system exactly, and track your results. This isn't about luck—it's about systematic implementation of proven strategies. Your \$5k/month is waiting on the other side of consistent action."

Start Your Journey Today

Download Full Blueprint