

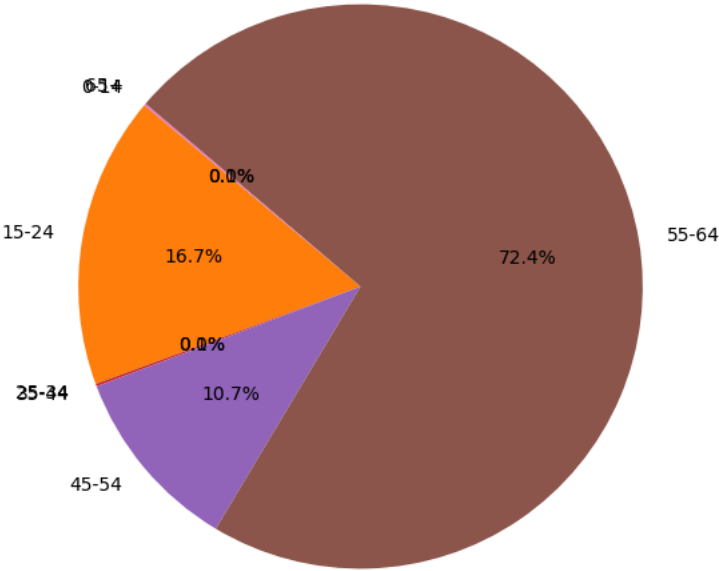
# SUMMARY OF PRIVATE LAND HOLDERS BY AGE GROUP AND WOREDA

Report generated on 2025-01-12

## Woreda 070110 - Cheha

KEBELE CODE	KEBELE NAME	0-14	15-24	25-34	35-44	45-54	55-64	65+	TOTAL
070110021	Girardibir	0	0	0	0	5	1,528	0	1,533
070110022	Yemegenase	0	1,343	0	1	2	17	0	1,363
070110023	Bakanwete	0	41	1	8	11	1,810	2	1,873
070110024	Awikakir	0	761	0	3	6	901	4	1,675
070110025	Girarina feremazgibe	0	0	0	5	4	3,221	2	3,232
070110026	Yewezhi	0	1,520	0	4	573	34	1	2,132
070110027	Astepa	0	66	1	0	11	2,036	0	2,114
070110028	Ager	0	10	0	8	15	2,943	4	2,980
070110035	Afitir	0	1	1	4	1,763	53	9	1,831
070110036	Abiret	1	0	0	0	0	1,544	1	1,546
070110037	Gohana temborihe	0	0	0	0	0	2,120	0	2,120
Total for Woreda 070110		1	3,742	3	33	2,390	16,207	23	22,399

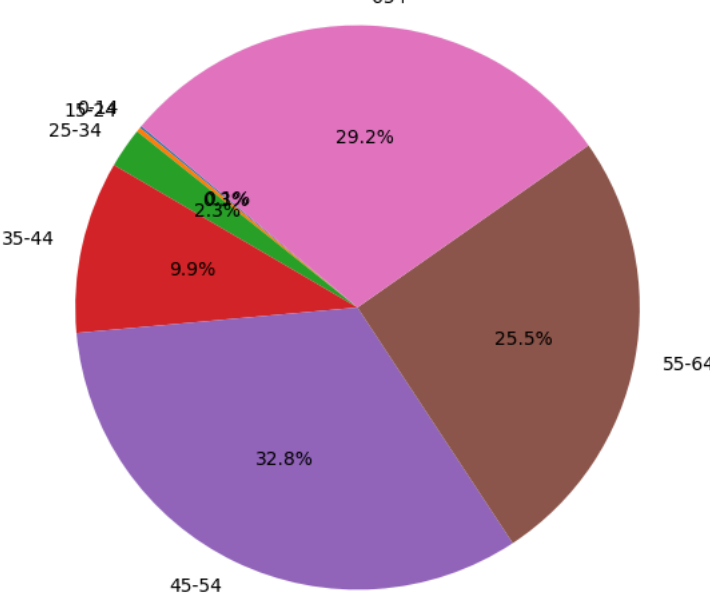
Distribution of Land Holders by Age Group for Woreda 070110



## Woreda AM/EE/22 - Bure

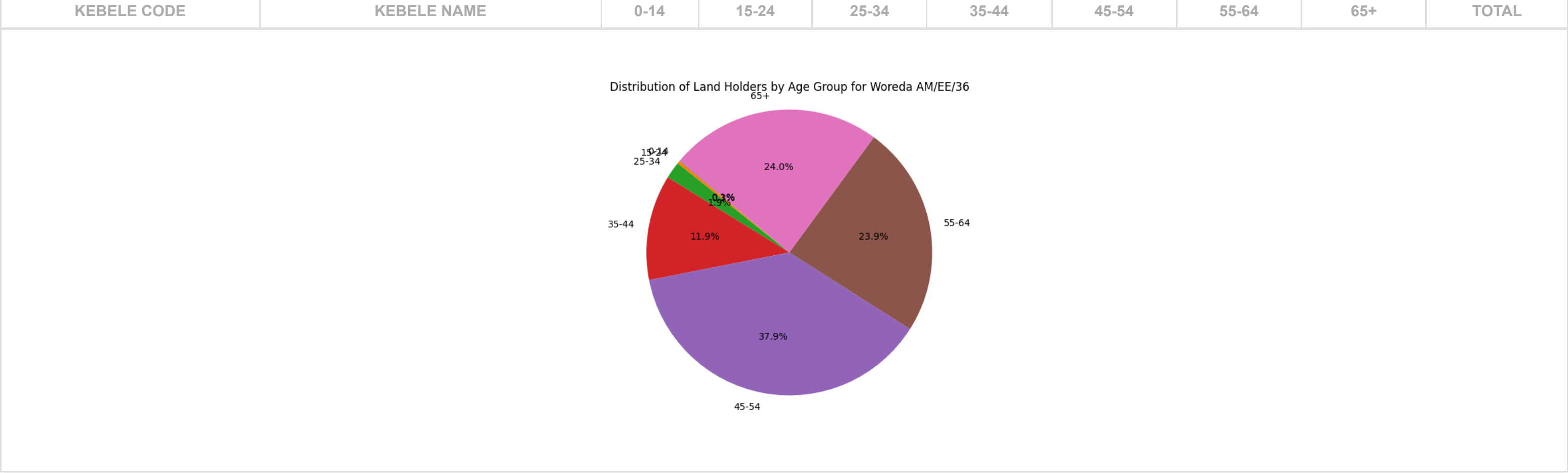
KEBELE CODE	KEBELE NAME	0-14	15-24	25-34	35-44	45-54	55-64	65+	TOTAL
AM/EE/22/1	Agini Fereda	16	37	387	1,063	3,064	2,896	4,437	11,900
AM/EE/22/10	Gulim Denjen	5	36	342	2,036	5,417	3,865	3,696	15,397
AM/EE/22/11	Jib Gedel	7	17	188	932	2,449	2,058	2,570	8,221
AM/EE/22/12	Sertekez	0	2	119	665	1,476	1,336	1,194	4,792
AM/EE/22/13	Shaku Yohannis/Giorgis	25	51	326	1,015	3,501	3,086	3,800	11,804
AM/EE/22/14	Tengeha Adalagat	30	17	92	743	1,936	1,465	2,099	6,382
AM/EE/22/15	Tuyatiya	0	14	96	539	1,746	1,890	2,073	6,358
AM/EE/22/16	W/Ambaye	8	40	333	1,173	2,669	3,198	3,986	11,407
AM/EE/22/17	W/Durbetei	0	18	290	1,160	3,021	2,675	3,224	10,388
AM/EE/22/18	Wadra Gendib	16	25	106	592	2,205	1,911	2,198	7,053
AM/EE/22/2	Alefa Basi	4	30	170	716	2,168	1,954	2,364	7,406
AM/EE/22/21	Zalma Shembekuma	7	10	127	594	2,923	2,745	2,843	9,249
AM/EE/22/22	Ziyew Shewin	24	21	255	1,064	3,084	2,061	2,378	8,887
AM/EE/22/3	Arbisi Menfesawit	21	58	222	833	2,473	1,512	2,340	7,459
AM/EE/22/6	Dembun Fatigelebeid	1	13	252	832	2,574	2,813	2,738	9,223
AM/EE/22/7	Fetam Sentom	11	5	196	1,005	6,098	2,704	2,866	12,885
AM/EE/22/8	Fizel	0	6	82	303	889	832	787	2,899
AM/EE/22/9	Gedam Lijamor	17	17	74	384	4,401	1,405	659	6,957
Total for Woreda AM/EE/22		192	417	3,657	15,649	52,094	40,406	46,252	158,667

Distribution of Land Holders by Age Group for Woreda AM/EE/22



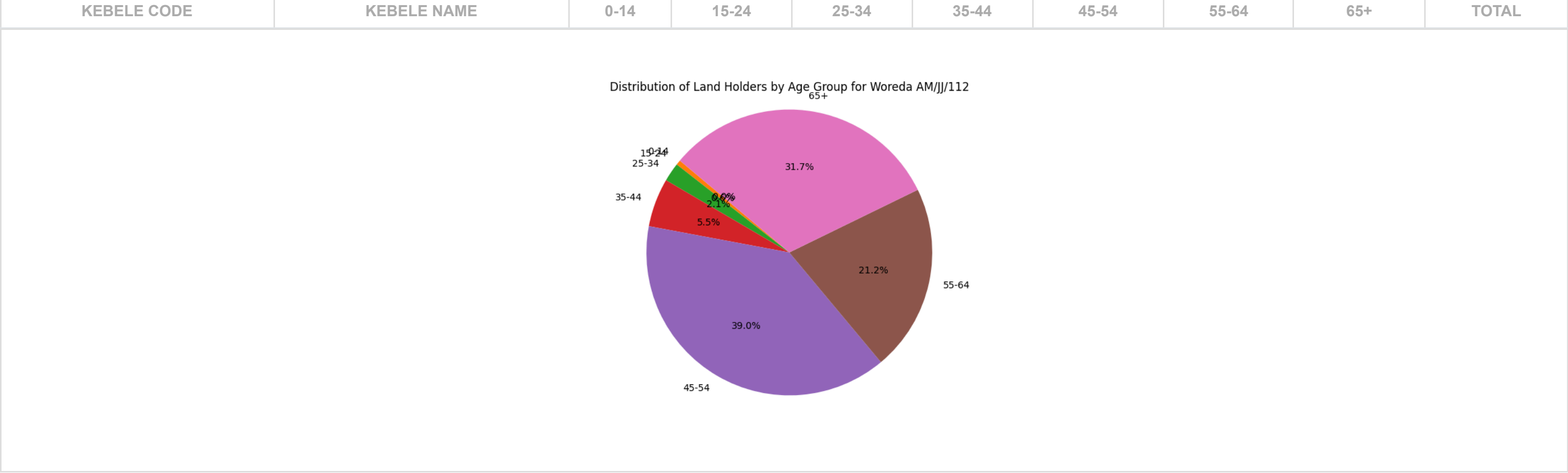
Woreda AM/EE/36 - Dembecha

KEBELE CODE	KEBELE NAME	0-14	15-24	25-34	35-44	45-54	55-64	65+	TOTAL
AM/EE/36/1	Angot Yedegeera	12	58	307	1,396	3,409	1,947	1,593	8,722
AM/EE/36/10	Jajirab	10	35	158	1,106	3,048	2,176	2,049	8,582
AM/EE/36/11	Kurfa	0	35	117	649	1,686	1,096	869	4,452
AM/EE/36/12	Lejet	31	88	408	1,681	9,425	3,303	3,595	18,531
AM/EE/36/13	Mekar Lega Bedeisa	0	10	27	197	904	734	991	2,863
AM/EE/36/14	Sazuri Dimela	19	33	94	999	2,377	1,277	953	5,752
AM/EE/36/15	Sensen	3	30	49	410	1,025	666	596	2,779
AM/EE/36/16	Shimna Avidender	6	34	143	739	2,259	1,531	1,702	6,414
AM/EE/36/17	Wad	10	38	258	1,586	4,059	2,700	2,819	11,470
AM/EE/36/18	Wencher Sidist Dong	0	9	48	832	2,228	1,383	1,202	5,702
AM/EE/36/19	Yechereka Tsiyon	5	31	132	833	2,411	1,176	1,152	5,740
AM/EE/36/2	Anjenei	0	4	41	379	1,735	1,358	1,544	5,061
AM/EE/36/20	Yemehil	5	46	231	1,255	3,258	2,089	1,942	8,826
AM/EE/36/21	Yeshebech Mekelamo	7	26	212	1,008	2,769	1,402	1,433	6,857
AM/EE/36/22	Yetsed	19	17	153	1,679	3,420	2,549	2,221	10,058
AM/EE/36/23	Yewereda Wejet	0	27	171	945	2,992	2,461	2,388	8,984
AM/EE/36/24	Yezeleka	0	21	233	711	4,387	3,239	3,556	12,147
AM/EE/36/25	Gula Gudber	13	16	141	610	1,434	796	893	3,903
AM/EE/36/3	Daba	1	9	161	1,257	3,410	3,184	3,443	11,465
AM/EE/36/4	Egiziabiher Ab Asiteiboj	0	25	54	614	3,169	2,250	2,423	8,535
AM/EE/36/5	Enamora	6	7	124	591	1,462	1,029	1,228	4,447
AM/EE/36/6	Enewond	0	13	155	1,909	6,179	2,973	2,826	14,055
AM/EE/36/7	Gedeb Kendamo	0	36	223	1,383	5,323	3,215	3,304	13,484
AM/EE/36/8	Gelila	3	9	199	1,044	3,416	3,201	3,044	10,916
AM/EE/36/9	Ginb Betesayid	0	0	71	463	1,536	1,066	1,115	4,251
Total for Woreda AM/EE/36		150	657	3,910	24,276	77,321	48,801	48,881	203,996



Woreda AM/JJ/112 - Dawunt

KEBELE CODE	KEBELE NAME	0-14	15-24	25-34	35-44	45-54	55-64	65+	TOTAL
AM/JJ/112/12	Chet Yabitei	0	48	227	622	2,244	1,753	2,495	7,389
AM/JJ/112/13	Debir Agonat	0	52	226	591	6,678	2,124	3,232	12,903
AM/JJ/112/17	Gerssa	0	37	167	567	2,758	2,632	2,861	9,022
AM/JJ/112/23	Key Warka Finsiha	0	20	109	235	1,705	1,244	2,259	5,572
AM/JJ/112/7	Atsefet Yekendat	0	51	136	210	3,484	826	2,019	6,726
AM/JJ/112/8	Ayida Segur	0	94	282	748	4,265	2,877	4,284	12,550
Total for Woreda AM/JJ/112		0	302	1,147	2,973	21,134	11,456	17,150	54,162



Grand Totals

Woreda Code	Woreda Name	0-14	15-24	25-34	35-44	45-54	55-64	65+	Total
Grand Total		343	5,118	8,717	42,931	152,939	116,870	112,306	439,224