

League (Winner: \$600; Runner-Up: \$350; Third: \$200)

Rank	Manager Name	GW Score	Total Score	Deficit (PPGW)	Core Team*	Capt/VC Points^	Tfr Cost	Bench Points	Team Value	In the bank	Total Tfrs	Last Tfr Made	Overall Rank	Captain (GW)	Vice Captain (GW)	Chips Remaining	Mgr of the Week	Euro Cup	Winnings
1	Edward Tierney	★ 84	2045 (0)	0.0	★1837	236	-28	★278	★106.1M	1.0M	43	GW43	70,316	KDB (14)	Bruno (14)	FH	4	EL Winner	\$190
2	Ryan Swaim	57	2025 (-20)	5.0	★1795	★266	-36	191	104.5M	0.2M	45	GW40	109,249	Kane (4)	KDB (7)	FH	5	CL Runner-Up	\$50
3	Dave Le Clair	71	1998 (-47)	11.8	★1864	190	-56	199	★107.7M	★2.8M	53	GW43	184,905	KDB (14)	Bruno (14)	-	2	CL Quarters	\$20
4	Michael Adams	★ 85	1954 (-91)	22.8	1765	245	-56	217	102.5M	0.0M	54	GW42	377,095	Salah (36)	KDB (7)	FH TC	0	CL Last 16	\$0
5	Robert Aikens	68	1943 (-102)	25.5	★1786	221	-64	261	★104.7M	★3.1M	★57	GW43	440,227	KDB (14)	Bruno (14)	FH	0	CL Winner	★ \$300
6	Aaron Grala	67	1929 (-116)	29.0	1720	237	-28	130	103.2M	1.8M	37	GW41	527,068	KDB (14)	Rashford (2)	FH BB	0	EL Semi-Final	\$0
7	Michael Doherty	79	1916 (-129)	32.3	1759	229	-72	223	103.1M	1.9M	★80	GW43	624,537	KDB (14)	Bruno (14)	FH	2	CL Semi-Final	\$20
8	Raymond Bleth	76	1909 (-136)	34.0	1744	★257	-92	168	★104.6M	0.7M	★60	GW43	678,034	KDB (14)	Bruno (14)	-	0	EL Runner-Up	\$0
9	Nate Mulford	65	1907 (-138)	34.5	1693	234	-20	199	99.8M	0.1M	34	GW39	689,815	Pulisic (18)	Greenwood (7)	FH BB TC	0	CL Quarters	\$0
10	Mike Reiffsteck	74	1904 (-141)	35.3	1711	221	-28	192	100.7M	1.4M	42	GW43	715,722	KDB (14)	Mane (0)	FH	0	CL Quarters	\$0
11	Azmi Alrisheq	43	1896 (-149)	37.3	1702	230	-36	173	100.8M	0.6M	40	GW39	782,538	KDB (14)	Auba (8)	-	1	EL Quarters	\$10
12	Tommy Fox	56	1871 (-174)	43.5	1716	★251	-96	156	100.7M	★2.4M	★61	GW43	1,017,716	Kane (4)	KDB (7)	BB	2	EL Semi-Final	★ \$290
13	Brian Kaulig	73	1857 (-188)	47.0	1628	245	-16	★375	100.9M	0.2M	42	GW43	1,158,620	Bruno (28)	Sterling (10)	WC BB	2	EL Quarters	\$20
14	Matthew Lambert	81	1856 (-189)	47.3	1618	238	★0	167	100.0M	1.0M	4	GW25	1,162,137	Salah (36)	Auba (8)	WC FH BB TC	0	CL Last 16	\$0
15	Luke S/Kevin L	62	1840 (-205)	51.3	1648	208	-16	165	100.8M	★2.2M	28	GW40	1,340,125	KDB (14)	Bruno (14)	WC	2	EL Last 16	\$20
16	Chris Parkin	★ 89	1820 (-225)	56.3	1572	★248	★0	268	100.2M	0.5M	22	GW42	1,572,910	Salah (36)	KDB (7)	WC FH	3	EL Last 16	\$30
17	Andy Georgevich	65	1810 (-235)	58.8	1708	158	-56	226	101.2M	0.0M	★57	GW43	1,703,366	Rashford (4)	KDB (7)	FH	1	CL Semi-Final	\$10
18	Mikael Nilsson	★ 83	1809 (-236)	59.0	1641	208	-40	276	103.1M	0.4M	50	GW43	1,715,067	Bruno (28)	Greenwood (7)	BB	0	CL Quarters	\$0
19	Steve P/James M	42	1779 (-266)	66.5	1583	224	-28	★323	100.3M	0.3M	12	GW7	2,089,240	KDB (14)	Pukki (2)	WC FH BB TC	2	CL Last 16	\$20
20	Scott Parkins	77	1777 (-268)	67.0	1601	200	-24	267	101.9M	0.4M	24	GW22	2,118,438	Vardy (18)	KDB (7)	BB	0	EL Quarters	\$0
21	William Reeves	40	1765 (-280)	70.0	1602	191	-28	★279	103.6M	1.3M	29	GW28	2,279,396	Mane (0)	Alisson (2)	WC BB	2	EL Quarters	\$20
22	Forrest Dyer	53	1757 (-288)	72.0	1585	188	-16	202	98.1M	1.6M	50	GW43	2,390,938	KDB (14)	TAA (2)	FH	2	EL Last 16	\$20
23	Sean Kemper	58	1667 (-378)	94.5	1499	180	★-12	220	98.1M	0.0M	28	GW29	3,588,078	Auba (16)	Mane (0)	-	0	EL Last 16	\$0
24	Syed Abidi	40	1609 (-436)	109.0	1479	162	-32	192	99.4M	1.3M	29	GW29	4,310,488	Aguero (0)	B.Silva (2)	WC FH BB	0	EL Last 16	\$0
25	Mik Malo	51	1542 (-503)	125.8	1402	152	★-12	193	98.5M	1.6M	8	GW23	5,040,195	Jimenez (4)	Ings (9)	WC FH BB	1	EL Last 16	\$10
26	Kevin Arrogante	47	1535 (-510)	127.5	1348	195	★-8	57	98.1M	0.1M	5	GW12	5,108,532	Aguero (0)	Vardy (18)	WC FH BB TC	3	EL Last 16	\$30

\$1,060

Manager of the Week

Pos	Manager Name	GW Score	Cap Score	VC Score	ML Rank
1	Chris Parkin	89	36	7	16
2	Michael Adams	85	36	7	4
3	Edward Tierney	84	14	14	1
4	Mikael Nilsson	83	28	7	18
5	Matthew Lambert	81	36	8	14

\*Core Team score means your score excluding any captain double/triple points

\*\*Tier 1 LCS criteria: above 15th place and 75 points or more behind the league leader

^Capt/VC Points includes the additional points you receive from your Captain or Vice Captain or from the Triple Captain chip

Deficit PPGW indicates the number of points behind 1st place per gameweek remaining

League Payouts	Mgr of the Week
Tier 1 LCS**	Tier 2 LCS
Eliminated from LMS	Tiebreakers

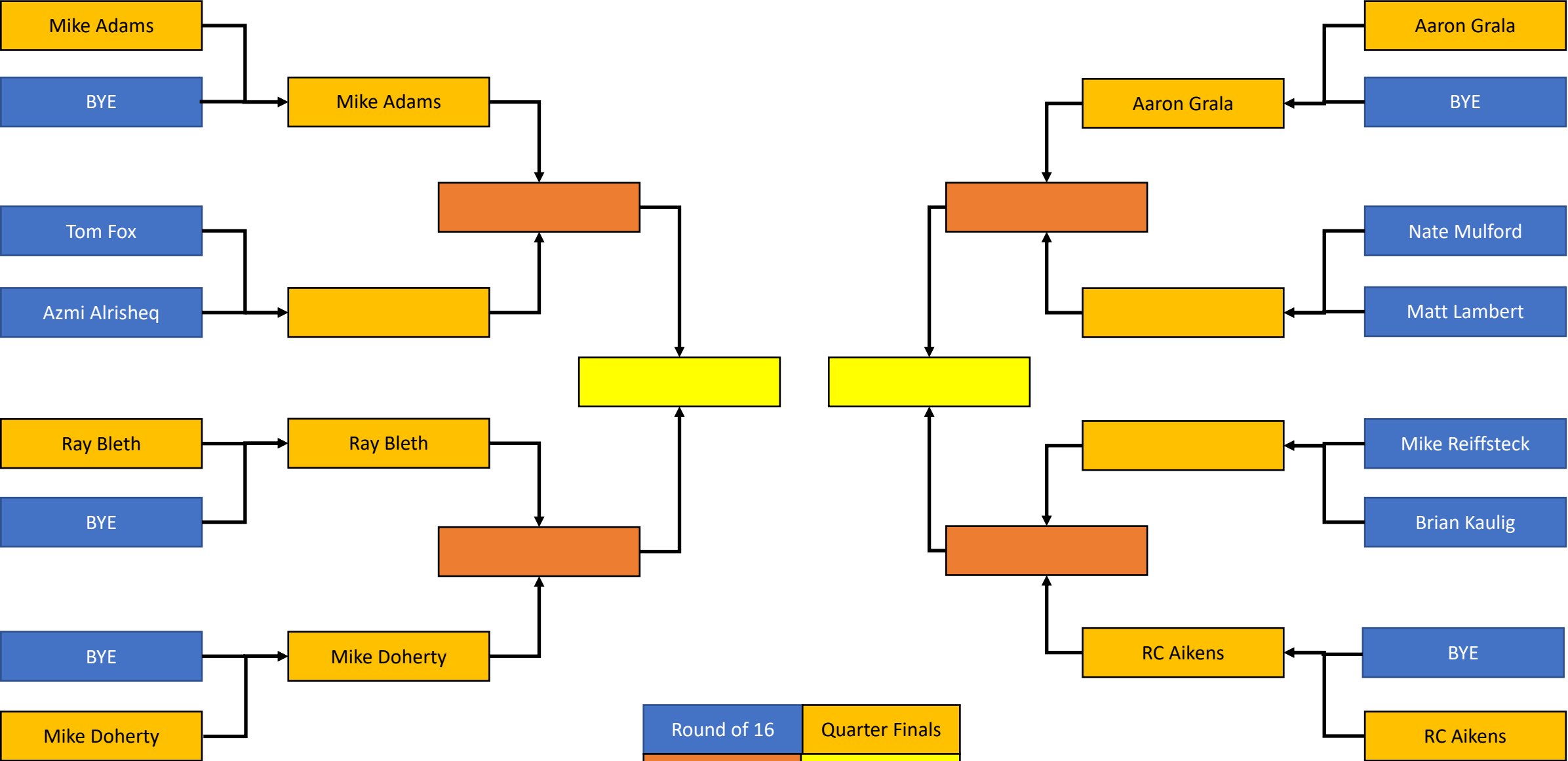
Results

Round 12		Gameweek 34+		Finals		Tiebreakers					
Match ID	Group	Team 1			Team 2		Aggregate	Result	Agg Cap	Agg VC	League Pos
100	CL	Ryan Swaim	57	v	68	Robert Aikens	(57 v 68)	Team 2 Win	[4 v 14]	[7 v 14]	[2 v 5]
101	EL	Edward Tierney	84	v	76	Raymond Bleth	(84 v 76)	Team 1 Win	[14 v 14]	[14 v 14]	[1 v 8]

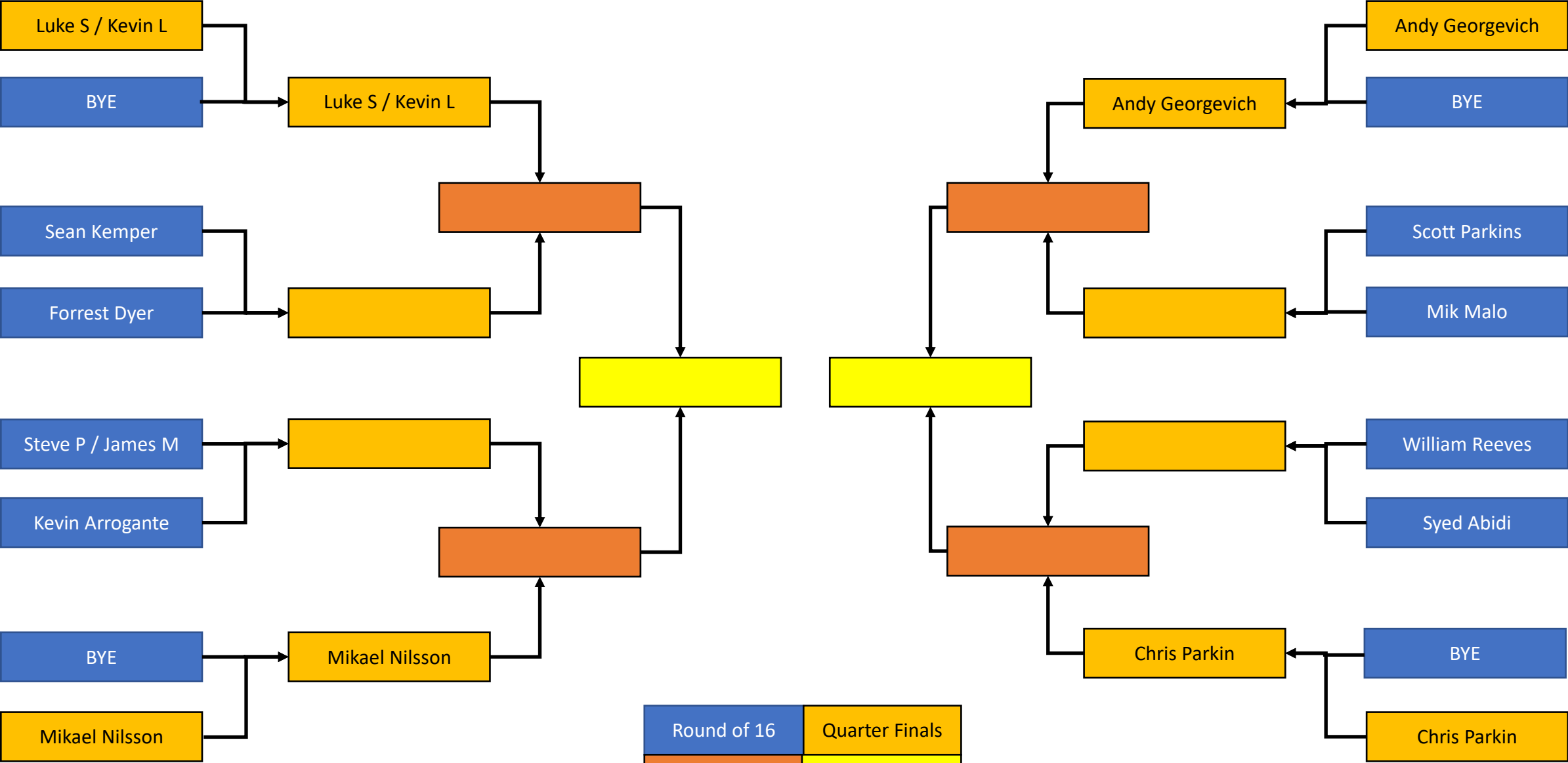
Congrats to RC Aikens for winning the Champion’s League and \$300!

Congrats to Ed Tierney for winning the Europa League and \$150!

Tier 1 LCS (Winner: \$200)



Tier 2 LCS (Winner: \$150)



Round of 16	Quarter Finals
Semi Finals	Final

## Mini-League Statistics – whole league

Form = points per match in last 30 days

### Top Form Players in mini-league

#	Name	Form	% Owned
1	Fernandes	11.2	13 of 26 (50%)
2	Martial	9.2	8 of 26 (31%)
3	Willian	9.2	2 of 26 (8%)
4	De Bruyne	7.5	20 of 26 (77%)
5	Pulisic	7.4	5 of 26 (19%)
6	Salah	7.4	8 of 26 (31%)
7	Ings	7.4	6 of 26 (23%)
8	Greenwood	7.0	10 of 26 (38%)
9	Sterling	6.5	2 of 26 (8%)
10	Foden	6.3	5 of 26 (19%)
11	Mahrez	6.2	5 of 26 (19%)
12	Saint-Maximin	5.8	1 of 26 (4%)
13	Jonny	5.8	2 of 26 (8%)
14	Digne	5.8	4 of 26 (15%)
15	Schmeichel	5.8	2 of 26 (8%)
16	Wan-Bissaka	5.8	8 of 26 (31%)
17	Pope	5.8	12 of 26 (46%)
18	Alexander-Arnold	5.8	14 of 26 (54%)
19	Doherty	5.6	9 of 26 (35%)
20	Vardy	5.6	7 of 26 (27%)

### Highest Owned Players in mini-league

#	Name	Form	% Owned
1	De Bruyne	7.5	20 of 26 (77%)
2	Alexander-Arnold	5.8	14 of 26 (54%)
3	Jimv©nez	4.6	14 of 26 (54%)
4	Fernandes	11.2	13 of 26 (50%)
5	Pope	5.8	12 of 26 (46%)
6	Button	0.0	11 of 26 (42%)
7	Greenwood	7.0	10 of 26 (38%)
8	Doherty	5.6	9 of 26 (35%)
9	Martial	9.2	8 of 26 (31%)
10	Wan-Bissaka	5.8	8 of 26 (31%)
11	Salah	7.4	8 of 26 (31%)
12	Grealish	2.0	8 of 26 (31%)
13	Vardy	5.6	7 of 26 (27%)
14	Aubameyang	5.3	7 of 26 (27%)
15	Lundstram	1.0	7 of 26 (27%)
16	Calvert-Lewin	1.8	6 of 26 (23%)
17	Ings	7.4	6 of 26 (23%)
18	van Dijk	4.8	6 of 26 (23%)
19	Foden	6.3	5 of 26 (19%)
20	Robertson	3.8	5 of 26 (19%)

# Mini-League Statistics – whole league

## League Table by Goals Scored

Pos	Team	GS
1	Man City	84
2	Liverpool	73
3	Chelsea	63
4	Leicester	62
5	Man Utd	57
6	Arsenal	50
7	Tottenham	48
8	Wolves	43
8	Southampton	43
10	West Ham	40
10	Everton	40
12	Burnley	37
13	Aston Villa	35
13	Newcastle	35
15	Brighton	32
15	Sheffield Utd	32
17	Bournemouth	31
18	Watford	30
19	Crystal Palace	27
20	Norwich	25

## League Table by Clean Sheets

Pos	Team	CS	GC
1	Liverpool	15	27
2	Man City	14	37
3	Burnley	14	46
4	Leicester	12	32
5	Sheffield Utd	12	33
6	Man Utd	11	33
7	Wolves	11	37
8	Arsenal	10	42
9	Crystal Palace	10	43
10	Newcastle	10	50
11	Watford	9	53
12	Brighton	8	47
13	Everton	8	49
14	Southampton	8	56
15	Tottenham	7	44
16	Chelsea	7	46
17	West Ham	6	59
18	Bournemouth	5	59
19	Norwich	5	63
20	Aston Villa	5	65

## League Table by FPL points

Pos	Team	GKP	DEF	MID	FWD	FPL
1	Liverpool	143	665	907	194	1909
2	Man City	123	413	1014	246	1796
3	Leicester	148	575	718	256	1697
4	Man Utd	124	479	692	252	1547
5	Chelsea	90	446	738	224	1498
6	Sheffield Utd	150	756	292	256	1454
7	Arsenal	137	476	498	341	1452
8	Wolves	137	558	464	289	1448
9	Burnley	157	497	437	294	1385
10	Newcastle	131	609	486	152	1378
11	Tottenham	138	358	728	124	1348
12	Everton	105	492	500	203	1300
13	Crystal Palace	135	417	517	179	1248
14	Brighton	122	419	502	204	1247
14	Southampton	121	315	487	324	1247
16	West Ham	110	341	653	116	1220
17	Watford	123	397	455	235	1210
18	Aston Villa	97	354	603	96	1150
19	Bournemouth	109	333	430	231	1103
20	Norwich	113	241	531	182	1067

### Key:

GS = Goals Scored  
GC = Goals Conceded  
CS = Clean Sheets

### Key:

GKP = FPL points from Goalkeepers  
DEF = FPL points from Defenders  
MID = FPL points from Midfielders  
FWD = FPL points from Forwards  
FPL = Total FPL points

## Last Man Standing (LMS) & European Cups

- LMS runs from GW3 to GW22. Winner gets \$270.

Last Man Standing results will also determine the European Cup draw for the group stages:

Group A	Group B	Group C	Group D	Group E
Steve P/James M	Syed Abidi	William Reeves	Scott Parkins	Kevin Arrogante
Mik Malo	Mikael Nilsson	Sean Kemper	Brian Kaulig	Nate Mulford
Forrest Dyer	Edward Tierney	Matthew Lambert	Andy Georgevich	Mike Reiffsteck
Chris Parkin	Ryan Swaim	Michael Doherty	Azmi Alrisheq	Luke S/Kevin L
Robert Aikens	Raymond Bleth	Aaron Grala	Michael Adams	Dave Le Clair
Tommy Fox				

- European Cups (Champions League and Europa League) will run from GW23 to GW34
- The team scoring the most FPL points (transfer costs DO NOT get deducted from your weekly score as with LMS) each match will be awarded the win
- In the group stages, managers will be awarded 3 points for a win and 1 point for a draw just like the PL
- Group winners will get a bye into second round of the Champions League (CL) knockout stages
- Second place in the group plus one Wildcard team will qualify for the first round of the CL knockout stages
- All other teams qualify for the Europa League (EL)
- In the event of a tie on points in the league positions, the following will be used as tiebreakers:
  - FPL points difference in the group games
  - Lowest league position as at that point in time
- Wildcard entry to the CL and EL seedings are determined by best record (Win %, FPL points difference, lowest league position as at that point in time)
- Knock-out stages will be played over 2 legs, the manager with the highest aggregate FPL points score over the two weeks will advance
- In the event of a tie in the knockout stages (highly unlikely), the same tiebreakers as LMS will be used – captain score (combined across both weeks), then VC score (combined), then lowest league position at that point in time
- The final will be just one leg played in GW34, with the team with the highest FPL points in that week declared the winner. In the event of a tie, highest captain score, then VC score, then lowest league position will be used as a tiebreaker
- Use of any chip in any week is allowed and is recommended as a strategy to do well in the cup if that is your goal
- The winner of the CL will receive \$300
- The winner of the EL will receive \$150

## **Last Chance Saloon (Tier 1 Winner: \$200; Tier 2 Winner: \$150)**

- Runs from GW35 to GW38
- Bottom 12 in the league as at end of GW34 qualify for Tier 2 Last Chance Saloon (LCS) knockout
- League positions 15<sup>th</sup>-18<sup>th</sup> as at end of GW 34 get a bye to the second round of Tier 2 knockout
- All other teams in the league that are 75 points or more behind the league leader will qualify for the Tier 1 LCS knockout
- The number of teams that qualify for Tier 1 LCS will determine the number of teams that get a bye to the second round but byes will be given to the highest ranked teams as at end of GW34
- Each round is played over 1 GW only
- The team with the highest FPL score in each round will advance
- In the event of a tie in the knockout rounds, team(s) eliminated will be determined by
  1. Lowest scoring captain will be eliminated
  2. Lowest scoring vice captain will be eliminated
  3. Highest league position as at that point in time will be eliminated
- Use of any chip in any week is allowed in LCS and is recommended as a strategy if that is your goal

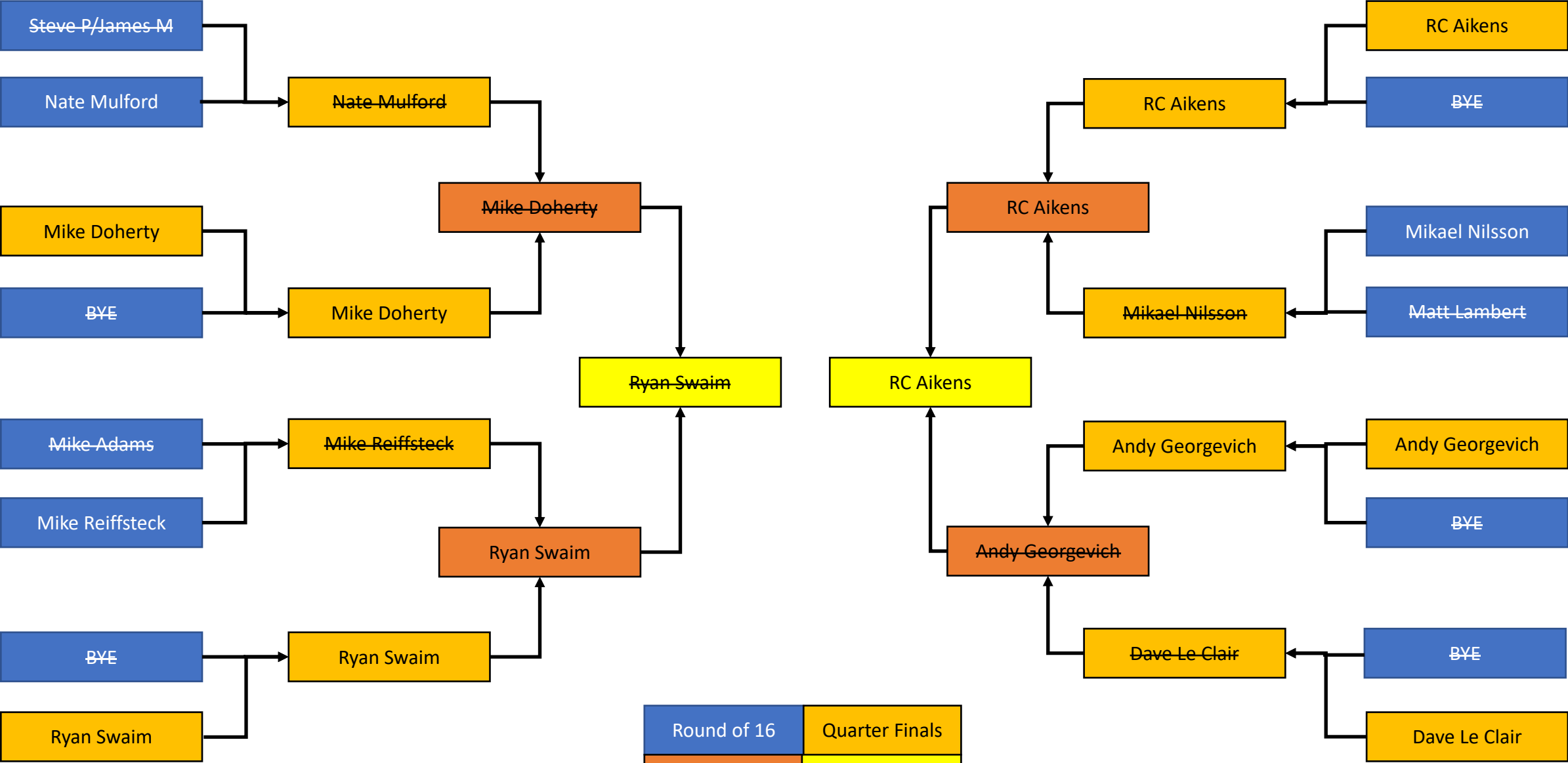
Draw: Seedings will be driven by league position at the end of GW34 with the higher league position resulting in a higher seed.

Example: For Tier 2 LCS, 15<sup>th</sup> place will be Seed 1, 16<sup>th</sup> = Seed 2, 17<sup>th</sup> = Seed 3 etc.

Bracket for Tier 2 LCS is on the following page. Tier 1 LCS will follow the exact same bracket but be adjusted for number of entrants that qualify (given it is not a set number).



Champions League (Winner: \$300)



Round of 16	Quarter Finals
Semi Finals	Final

# Europa League (Winner: \$150)

