

Formação Power BI Analyst

Desafio de Projeto

Sales Report

Selecione a data

01/09/2013

01/12/2014



118,73 Mi

Total de Vendas

1,13 Mi

Unidades Vendidas

9,21 Mi

Soma de Descontos

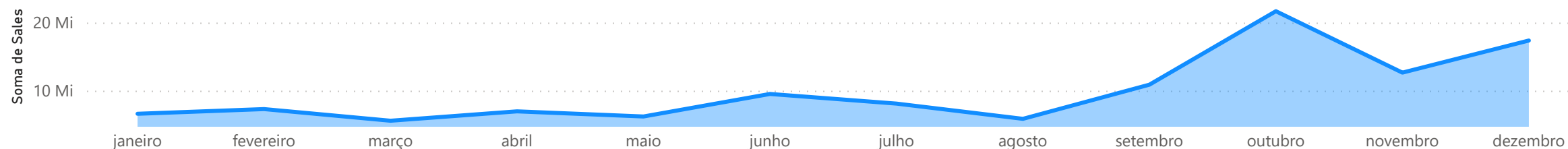
9,21 Mi

Soma de Descontos

101,83 Mi

Soma de COGS

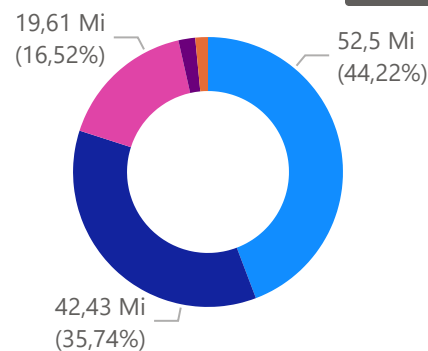
Soma de Sales por Mês



Vendas x Segmento

Barra

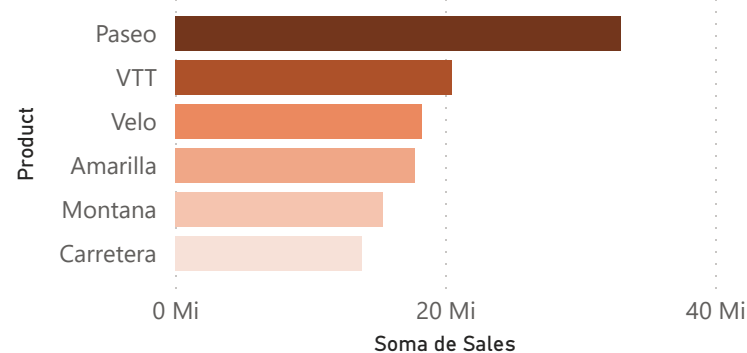
Pizza



Segment

- Government
- Small Business
- Enterprise
- Midmarket
- Channel Part...


Vendas por Produto



Vendas por País

tree map

Mapa



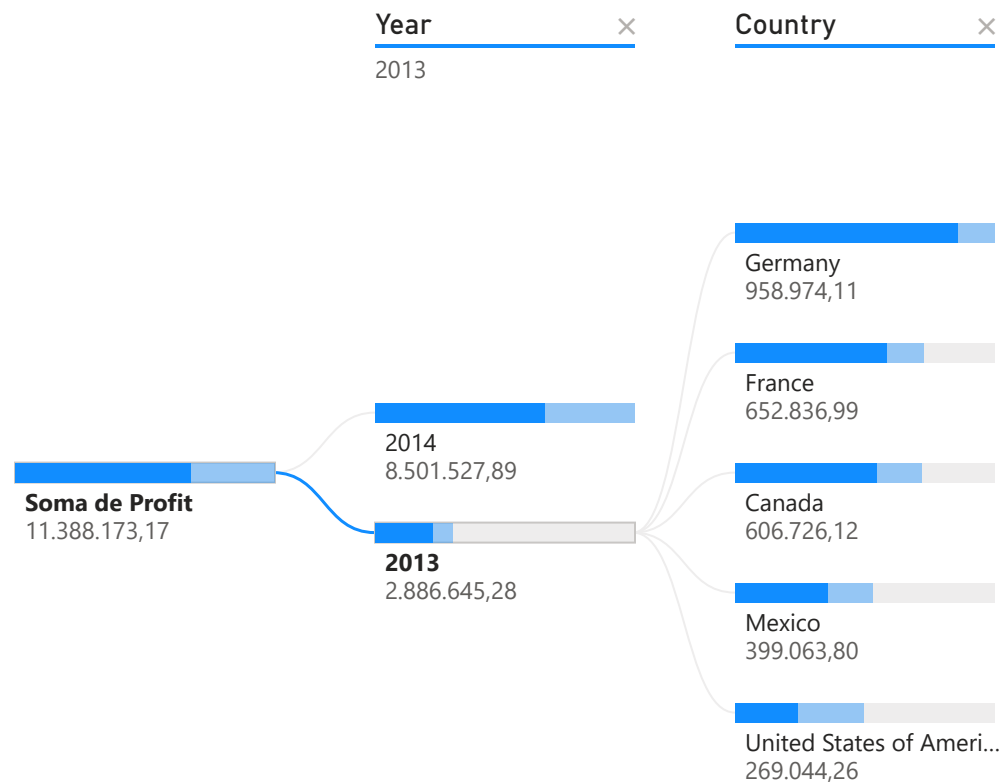
Formação Power BI Analyst

Desafio de Projeto

Relatório de Lucro Detalhado

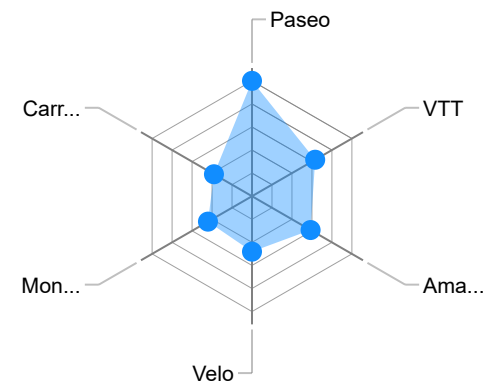
2013

2014



Soma de Profit por Product

● Soma de Profit



Soma de Profit por Segment

Government

Small Busin...

Chann...

Soma de Profit por Trimestre

● Aumentar ● Diminuir ● Total

