


INNOVATE. CREATE. SOLVE

Bengaluru, Karnataka, India



BIONIC ENGINEERS
TOGETHER TO GET BETTER

AN INTERNSHIP REPORT
ON

“Quient Trainings”

Bachelor of Engineering

**In
Computer Science and Engineering**

**Submitted by: THAKSHITH AIYAPPA M M
4NN18CS049**



ABOUT THE COMPANY

Quient training is an enthusiastic group intended to train students in colleges that are denied the privilege of Placement training, A group of Enthusiasts now have a vision of training students that don't have access to placement training that can help them get placed, and thereby build their future.

We at Bionic Engineers, a company formed by a group of enthusiasts that have the vision of providing the exact placement training required to increase the probability of getting placed.

TABLE OF CONTENTS

Table of contents	i
-------------------	---

Overview of the Project	1
About Quiet Trainings	2
Why Placement trainings are important?	3
Tools Used	4
Implementation	5
Snapshots	21
Bibliography	25

OVERVIEW OF THE PROJECT

Project Name: Quiant Placement Trainings Pvt Ltd.

Team Members: Awate Keerthi

Anchal Powar

Vignesh P

Thakshith Aiyappa M M

This project is based on Web Development And its Applications. The main objective of this project is to learn the implementation of HTML, CSS and JavaScript. The basic webpage of this project is created using HTML and styling of the webpage is done using CSS.

This webpage is about one of the greatest companies of all time Quiant Trainings which ensures to help students in trainings and placements.

ABOUT QUIENT TRAININGS

Quient training is an enthusiastic group intended to train students in colleges that are denied the privilege of Placement training, A group of Enthusiasts now have a vision of training students that don't have access to placement training that can help them get placed, and thereby build their future.

We at Bionic Engineers, a company formed by a group of enthusiasts that have the vision of providing the exact placement training required to increase the probability of getting placed.

WHY PLACEMENT TRAININGS ARE IMPORTANT?

Why is Placement training important: Placement training plays a major role in shaping up the career goals of students. It is the dream of every engineering student to get placed in a top organization visiting their campus for recruitment. Keeping this key aspect into consideration, it is realized that training is important for engineering the students to enhance their employability skills and achieve good placement in various Industries.

At present, the competition for employment is increasing every day and placement has become a challenging task. Training students and equipping them with life skills has become an important responsibility of the institution. Along with technical expertise, the development of a holistic personality is also necessary.

Objectives and Training Activities by QG(Quient Group):

The prime objective of the Training Cell is

- To look for 100% employment for all students.
- To recognize the core competencies of the students.
- To train the students to meet the expectations of the industry through our Career Development Programmes.
- To build confidence in students and develop the right attitude in them and
- enhance their communication skills.

Training Activities :

- Create awareness about "career planning" and "career mapping" among the students.
- Equip the student with life skills.
- Train the students on "Personality development".
- Organize Various Training Programmes to train the students in the areas of Quantitative Aptitude, Verbal Ability, Logical Reasoning.
- Train the students through Mock Interviews to perform well in the professional interviews as per the expectations of the corporate world.
- Train the students on group discussion techniques.
- Conduct online tests and written aptitude tests.

TOOLS USED

Software Requirements

- Visual Studio Code 2019.
- Google Chrome or Microsoft Edge of latest version.
- Front End: HTML, CSS, JS (optional)
- Back End: MySQL
- GitHub
- Linux 7.1 or Windows XP/7/8/10 OS or Mac OS

Hardware Requirements

- Pentium 200-MHz computer with a minimum of 64 MB of RAM (128 MB of RAM recommended).
- Monitor with a refresh rate of at least 40Hz for a smooth GUI experience (optional).

IMPLEMENTATION

Source Code (P1.HTML):

```
<html>
  <head>
    <title>Quient trainings</title>
    <link rel="stylesheet" href="mystylesheet.css">
  </head>
  <body>

    <div class="header">
      
      <h1>Quient Trainings</h1>
      <p>Get placed and build your future.</p>
      <div id="one">
        <p><em>Quient training is an enthusiastic group intended to train
        students in colleges that are denied the privilege of Placement
        training.<br>
        A group of Enthusiasts now have a vision of training
        students that don't have access to placement training that can
        help them get placed, and thereby build their future.</em> </p>
      </div>
    </div>

    <nav>
      <ul class="topnav">
        <li><a href="home.html">Home</a></li>
        <li><a href="aboutus.html">About Us</a></li>
        <li><a href="testimonials.html">Testimonials</a></li>
        <li><a href="gallery.html">Gallery</a></li>
        <li><a href="contact.html">Contact us</a></li>
      </ul>
```

</nav>

<div>

<h2 id="two">Objectives and Training Activities by QG(Quient Group)</h2>

<section id="obj">

<p>

<ul id="act" class="para">

To look for 100% employment for all students.

To recognize the core competencies of the students.

To train the students to meet the expectations of the industry through our

Career

Development Programmes.

To build confidence in students and develop the right attitude in them

and

enhance their communication skills.

</p> </section>

</div>

<div id="ab">

<div class="row">

<div class="column">

<div class="card">

<p><i class="fa fa-user"></i></p>

<h3>11+</h3>

<p>Partners</p>

</div>

</div>

<div class="column">

<div class="card">

<p><i class="fa fa-check"></i></p>

<h3>100+</h3>

<p>Trained</p>

</div>

</div>

```
<div class="column">
  <div class="card">
    <p><i class="fa fa-smile-o"></i></p>
    <h3>100%</h3>
    <p>Employment</p>
  </div>
</div>
```

```
<div class="column">
  <div class="card">
    <p><i class="fa fa-coffee"></i></p>
    <h3>110+</h3>
    <p>Colleges</p>
  </div>
</div>
</div>
<div id="four">
  <h2 class="size" id="five">Why is Placement training important</h2>
  <div id="six">
```

<p class="para" id="p1">Placement training plays a major role in shaping up the career goals of students. It is

the dream of every engineering student to get placed in a top organization visiting

their campus for recruitment. Keeping this key aspect into consideration, it is realized

that training is important for engineering students to enhance their employability skills

and achieve good placement in various Industries</p>

<p id="p2">At present, the competition for employment is increasing every day and placement has

become a challenging task. Training students and equipping them with life skills has

become an important responsibility of the institution. Along with technical

expertise,

the development of a holistic personality is also necessary.</p>

</div>

</div>

<div>

<h2 class="size">Training Activities :</h2>

<p><div id="keerthi">

<div class="in">

<p class="container">

<p>Create awareness about “career planning” and “career mapping” among the students.</p>

<button class="btn" type="button">Click Here</button></div>

<div class="in">

<p>Equip the student with life skills.</p>

<button class="btn" type="button">Click Here</button></div>

<div class="in">

<p>Train the students on “Personality development”.</p>

<button class="btn" type="button">Click Here</button></div></div>

<div id="train">

<div class="in">

<p> Various Training Programmes to train the students in the areas of Quantitative Aptitude, Logical Reasoning and Verbal reasoning through the reputed external training organizations and in-house trainers.</p>

<button class="btn" type="button">Click Here</button></div>

<div class="in">

<p>The students through Mock Interviews to perform well in the professional interviews as per the expectations of the corporate world.</p>

<button class="btn" type="button">Click Here</button></div>

<div class="in">

<p> The students on group discussion techniques

Conduct online tests and written aptitude tests.</p>

<button class="btn" type="button">Click Here</button></div></div></p>

```
</div>
<a href="https://api.whatsapp.com/send?phone=+91number"></a>
<div class="footer">
  <p>Copyright&copy; 2021 All rights reserved </p>
</div>

</body>

</html>
```

IMPLEMENTATION

Source Code (P1.CSS+P1.JS(if used)):

```
.topnav {  
  background-color: #333;  
  overflow: hidden;  
  list-style-type: none;  
  padding-left: 60%;  
  
}  
  
.topnav a {  
  float: left;  
  color: #f2f2f2;  
  text-align: center;  
  padding: 14px 16px;  
  text-decoration: none;  
  font-size: 17px;  
}  
.topnav a:hover {  
  background-color: #ddd;  
  color: black;  
}  
.topnav a.active {  
  background-color: #04AA6D;  
  color: white;  
}  
p{  
  font-size: 20px;  
  
}  
ul li{  
  font-size: 20px;
```

```
}  
#obj{  
  display: flex;  
  background-color: lightgrey;  
  
}
```

```
.header {  
  padding: 70px;  
  text-align: center;  
  background: #1abc9c;  
  color: white;  
  margin-bottom: 0%;  
}
```

```
/* #act{  
  margin: 20px;  
}*/
```

```
#one{  
  font-size: 15px;  
}
```

```
#two{  
  padding-left: 30px;
```

```
}
```

```
#six{  
  display: flex;
```

```
}
```

```
#five{  
  text-align: center;  
}
```

```
#three{
```

```
padding-left: 20px;
font-size: 50px;
}
.size{
font-size: 25px;
text-align: center;
}
.row{
box-sizing: border-box;
}
.para{
padding: 20px;
}
#keerthi{
display: flex;
background-color: lightgray;
margin: 5px;
}
.out{
padding: 8px;
background-color: lightsteelblue;
}
.in{

padding: 70px;
margin: 1px;

}
#train{
display: flex;
background-color: lightgray;
margin-top: 15px;
}
```

```
.column {  
  float: left;  
  width: 20%;  
  padding: 0 5px;  
}
```

```
.row {margin: 0 -5px;}
```

```
.button{  
  width: 50%;  
  height: 45px;  
  font-size: 20px;  
  font-style: italic;  
  background-color: gray;  
  color: white;  
  border-radius: 15px;  
  
}
```

```
.footer {  
  
  left: 0;  
  bottom: 0;  
  width: 100%;  
  background-color: black;  
  color: white;  
  text-align: center;  
}
```

```
.row:after {  
  content: "";  
  display: table;  
  clear: both;
```



```
}
```

```
@media screen and (max-width: 600px) {  
  .column {  
    width: 100%;  
    display: block;  
    margin-bottom: 10px;  
  }  
}
```

```
.card {  
  box-shadow: 0 4px 8px 0 rgba(0, 0, 0, 0.2);  
  padding: 16px;  
  text-align: center;  
  background-color: #444;  
  color: white;  
}
```

```
.fa {font-size:50px;}  
#ab{  
  margin: 30px;  
  padding-left: 15%;  
}  
#four{  
  padding: 30px;  
}  
#p1{  
  background-color: lightgrey;  
  padding: 20px;  
  margin: 10px;  
  
}
```

P1

```
#p2{  
  background-color: lightgrey;  
  padding: 20px;  
  margin: 10px;  
}
```

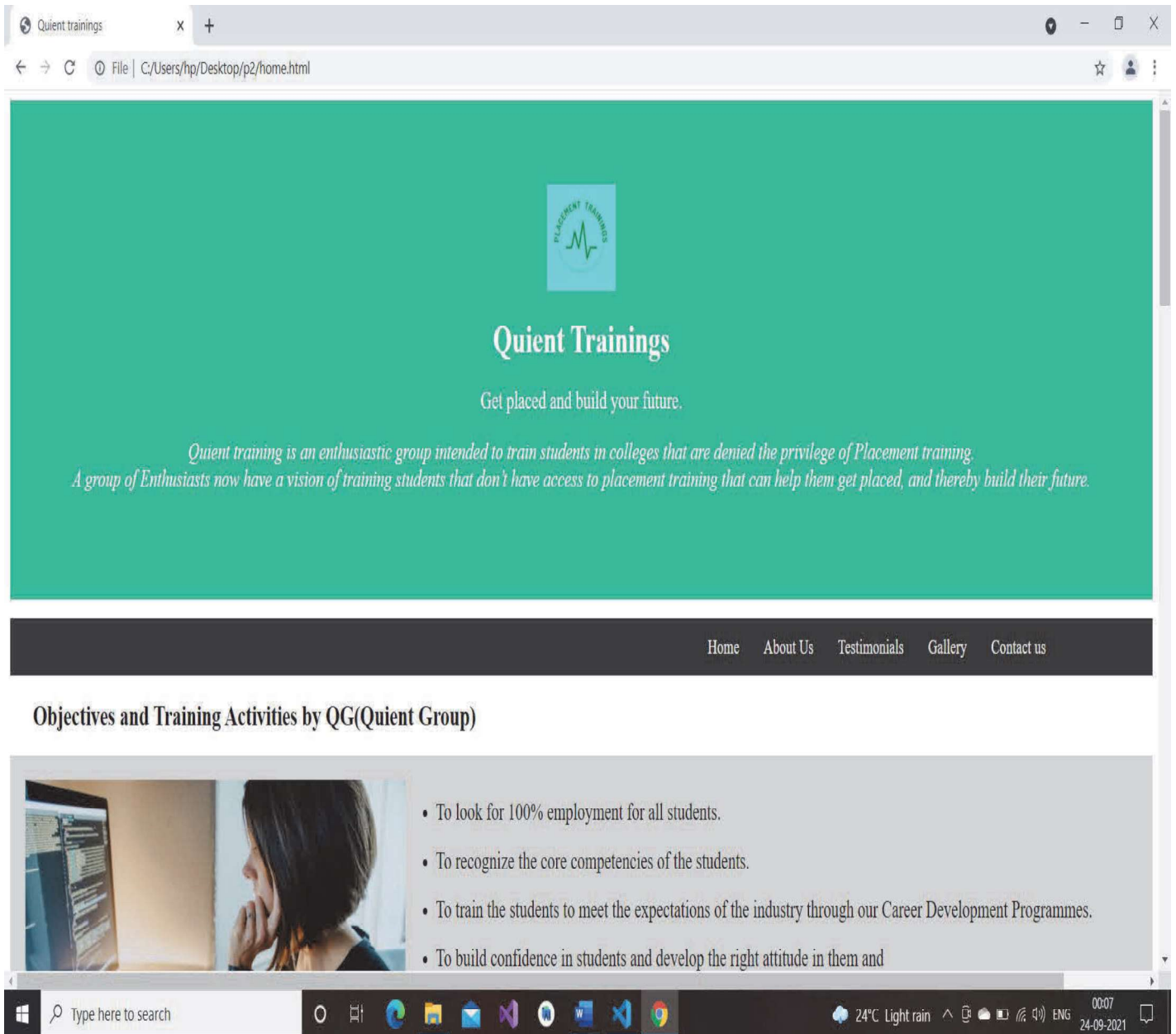
```
#p3{  
  background-color: lightgrey;  
  padding: 10px;  
  margin: 10px;  
}
```

```
#whatsup{  
  position: fixed;  
  left: 0;  
  bottom: 0;
```

```
}
```

IMPLEMENTATION


Snapshots :



Browser: About Us | File | C:/Users/hp/Desktop/p2/aboutus.html

Home About Us Testimonials Gallery Contact us

About Us



- We at Bionic Engineers, a company formed by a group of enthusiasts that have the vision of providing the exact placement training required to increase the probability of getting placed.
- We aim to provide a comprehensive environment to become one stop destination for Placements by different reputed companies for college students and help them for many rounds conducted in the placement process.

Our Mission

"Provide one stop shop for students who need to develop and practice their skills for improving their potential employability chances"

Our Vision

To help the students to get placed in their dream company.


WhatsApp icon

Copyright © 2021 All rights reserved


Windows taskbar: Type here to search | 24°C Light rain | 00:07 24-09-2021

Browser: Testimonials | File | C:/Users/hp/Desktop/p2/testimonials.html


Testimonials




Chris Fox. CEO at Mighty Schools.
Excellent training.



Rebecca Flex. CEO at Company.
Really good , step by step answer is explained.



Chris Fox. CEO at Mighty Schools.
Very nice Trainings .



Rebecca Flex. CEO at Company.
No one is better than John Doe.

WhatsApp icon

"Overall SCCM training was good. Trainer is knowledgeable and we now have recorded sessions available too."

Windows taskbar: Type here to search | 24°C Light rain | 00:07 24-09-2021

Home
About Us
Testimonials
Gallery
Contact us

Contact with Us

We would love to hear and respond on your queries to help succeed. Feel free to get in touch with us.

address
#6, MG road
Bangalore,Karnataka

Phone
90920-50692

E-mail
quientrainingspvttd.net

Name
Number
EmailID
Message

Submit

Facebook Instagram WhatsApp Twitter

localhost / 127.0.0.1 / contactus

localhost/phpmyadmin/index.php?route=/table/structure&server=1&db=contactus&table=contactus

Server: 127.0.0.1 Database: contactus Table: contactus

Browse Structure SQL Search Insert Export Import Privileges Operations Tracking Triggers

Table structure Relation view

#	Name	Type	Collation	Attributes	Null	Default	Comments	Extra	Action
1	Name	varchar(20)	utf8mb4_general_ci		No	None			Change Drop More
2	Number	int(10)			No	None			Change Drop More
3	EmailID	int(30)			No	None			Change Drop More
4	Message	varchar(100)	utf8mb4_general_ci		No	None			Change Drop More

Check all With selected: Browse Change Drop Primary Unique Index Spatial Fulltext Add to central columns Remove from central columns

Print Propose table structure Track table Move columns Normalize

Add 1 column(s) after Message Go

Indexes

No index defined

Create an index on 1 column(s) Go

Partitions

No partitioning defined

Partition table

Console

BIBLIOGRAPHY

- <https://www.w3schools.com>
- <https://www.geeksforgeeks.org>
- <https://freefrontend.com>

About my TEAM

Name of the team: BugSquashers.

Team Members:

Awate Keerthi: Contribution to front end and report.

Anchal Powar: Contribution to front end and backend.

Vignesh P: Contribution to front end and designing.

Thakshith Aiyappa M M: Contribution to front end and designing.