

Team 9 2. Final report

Squad Jira board: [Restaurant food ordering project \(Tribe #7\)](#)

The version of the application:

- App version: 0.0.1 for UC1-UC3
- App version: 0.0.3 for UC4-UC6

THIS PAGE DOES NOT HAVE REGRESSION TESTING. UC1-UC3 regression testing is done [here](#)

	Feature and Checkpoint	Team member name: Sten Aju Testing environment: Windows 11 Pro 64-bit (10.0, Build 22621); Firefox: 114.0.1 (64-bit)	Team member name: Kristin Raudberg Testing environment: Mac OS Ventura 13.4; Google Chrome 114.0.5735.133	Team member: -Kristin Raudberg UC1 and UC2 Team member - Sten Aju UC3 iOS Safari 16.5 Android UC3:Android 13 SM-S906B Build/TP1A.220624014; Chrome 114.0.5735.130 iOS UC1-UC2:
1	UC1. Menu browsing with search bar			
2	1. The product preview is public.	PASSED	PASSED	PASSED
3	Can access via incognito	PASSED	PASSED	PASSED
4	Can be accessed without an account	PASSED	PASSED	PASSED
5	2. All products (menu) are seen on the same page	PASSED	PASSED	PASSED
6	3. The following information that is seen about every product are:			
7	Name;	PASSED	PASSED	PASSED
8	The products start with a capital letter;	FAILED RFOPT7-145: Preview- Title: Inconsistencies in item titles TO DO	FAILED RFOPT7-145: Preview- Title: Inconsistencies in item titles TO DO	FAILED
9	The products are visible in the same font;	PASSED	PASSED	PASSED
10	there are no spelling mistakes.	FAILED RFOPT7-25: Preview - Coffee-Latte (small) is missing a letter in description DONE RFOPT7-144: Preview - Title: Menu is missp	FAILED RFOPT7-25: Preview - Coffee-Latte (small) is missing a letter in description DONE RFOPT7-144: Preview- Title: Menu is misspelled and missing an article DONE	FAILED

		<p>elled and missing an ar title DONE</p> <p>❑ RFOPT7-202: Previe w: Menu- Pasta Carbo nara is misspelled. DONE</p>	<p>❑ RFOPT7-202: Preview: M enu- Pasta Carbonara is mis spelled. DONE</p>	
11	Picture;			
12	An item has a preview picture	<p>FAILED</p> <p>❑ RFOPT7-21: Menu - Pasta Carbonara is mis sing the picture DONE</p>	<p>FAILED</p> <p>❑ RFOPT7-21: Menu - Past a Carbonara is missing the pi cture DONE</p>	FAILED
13	Correct picture for the correct item,	<p>FAILED</p> <p>❑ RFOPT7-24: Menu - Garlic flat bread has an incorrect picture DONE</p> <p>❑ RFOPT7-19: Menu - Salad has an incorrect picture DONE</p>	<p>FAILED</p> <p>❑ RFOPT7-24: Menu - Garli c flat bread has an incorrect picture DONE</p> <p>❑ RFOPT7-19: Menu - Sala d has an incorrect picture DONE</p>	FAILED
14	Menu preview picture is in the correct format	PASSED	PASSED	PASSED
15	Price;			
16	Decimal points are in correct places;	<p>FAILED</p> <p>❑ RFOPT7-22: Menu - Mojito mocktail price is incorrect DONE</p>	<p>FAILED</p> <p>❑ RFOPT7-22: Menu -Mojito mocktail price is incorrect DONE</p>	FAILED
17	Price is logical;	<p>FAILED</p> <p>❑ RFOPT7-22: Menu - Mojito mocktail price is incorrect DONE</p>	<p>FAILED</p> <p>❑ RFOPT7-22: Menu -Mojito mocktail price is incorrect DONE</p>	FAILED
18	Size (may vary for different products);			
19	Size is either "Small, Medium, Large" for food;	<p>FAILED</p> <p>❑ RFOPT7-41: Previe w- Serving: "1 serve" is too broad of a term for i tems TO DO</p>	<p>FAILED</p> <p>❑ RFOPT7-41: Preview- Ser ving: "1 serve" is too broad of a term for items TO DO</p>	FAILED
20	All drink; measurements are in the description;	<p>FAILED</p> <p>❑ RFOPT7-40: Previe w- Title: Latte size is al so in the title. TO DO</p>	<p>FAILED</p> <p>❑ RFOPT7-40: Preview- Titl e: Latte size is also in the titl e. TO DO</p>	FAILED
21	Drink sizes are in milliliters	<p>FAILED</p> <p>❑ RFOPT7-114: Menu and product preview pa ge - Lager has wrong product size IN TESTING</p>	<p>FAILED</p> <p>❑ RFOPT7-114: Menu and p roduct preview page - Lager has wrong product size IN TESTING</p>	FAILED

22	4. “Out of stock” label when product is not available.	PASSED	PASSED	PASSED
23	5. The list of products are sorted by name	PASSED	PASSED	PASSED
24	6. Products can be searched by name (full-text or partial search)	PASSED	PASSED	PASSED
25	7. List of products can be filtered by:			
26	Category: “Cold drinks”, “Desserts”, “Hot drinks”, “Pasta”, “Pizza”, “Salads” and “Starters”. “Soups” not included;	FAILED <div> <div> RFOPT7-47: Menu - "Soups" is missing from Category filter </div> <div>TO DO</div> </div>	FAILED <div> <div> RFOPT7-47: Menu - "Soups" is missing from Category filter </div> <div>TO DO</div> </div>	FAILED
27	Correct item represented in each category:	FAILED <div> <div> RFOPT7-42: Preview- Category: Berry smoothie wrong category </div> <div>IN TESTING</div> </div>	FAILED <div> <div> RFOPT7-42: Preview- Category: Berry smoothie wrong category </div> <div>IN TESTING</div> </div>	FAILED
28	Highlight: “House special”, “Spicy”, “Vegan”, “Vegetarian”;	PASSED	PASSED	PASSED
29	Each Highlight is correspondent to the relevant item,	FAILED <div> <div> RFOPT7-50: Preview- Highlights: Wrong items show with "Vegan" highlight. </div> <div>DONE</div> </div>	FAILED <div> <div> RFOPT7-50: Preview- Highlights: Wrong items show with "Vegan" highlight. </div> <div>DONE</div> </div>	FAILED
30	Allergy Information: “Eggs”, “Gluten”, “Milk”.	PASSED	PASSED	PASSED
31	8. Filters can be applied:			
32	One at the time;	PASSED	PASSED	PASSED
33	Multiple at the time.	PASSED	PASSED	PASSED
34	UC2. Previewing products			
35	1.The product preview is public.	PASSED	PASSED	PASSED
36	Can access via incognito	PASSED	PASSED	PASSED
37	2. Previewing products has no restrictions and can be used by every public user.	PASSED	PASSED	PASSED
38	Can be accessed without an account	PASSED	PASSED	PASSED
39	3. User can see the following information about every product:			
40	An item has a preview picture	FAILED	FAILED	FAILED

		<div><div><div><div><div></div><div></div></div><div><div></div><div></div></div></div><div><div>RFOPT7-21: Menu - Pasta Carbonara is missing the picture</div><div>DONE</div></div></div></div>	<div><div><div><div><div></div><div></div></div><div><div></div><div></div></div></div><div><div>RFOPT7-21: Menu - Pasta Carbonara is missing the picture</div><div>DONE</div></div></div></div>	
41	Correct picture for the correct item,	<div><div><div><div><div></div><div></div></div><div><div></div><div></div></div></div><div><div>RFOPT7-24: Menu - Garlic flat bread has an incorrect picture</div><div>DONE</div></div><div><div>RFOPT7-19: Menu - Salad has an incorrect picture</div><div>DONE</div></div></div></div>	<div><div><div><div><div></div><div></div></div><div><div></div><div></div></div></div><div><div>RFOPT7-24: Menu - Garlic flat bread has an incorrect picture</div><div>DONE</div></div><div><div>RFOPT7-19: Menu - Salad has an incorrect picture</div><div>DONE</div></div></div></div>	FAILED
42	Name;	<div><div><div><div><div></div><div></div></div><div><div></div><div></div></div></div><div><div>RFOPT7-21: Menu - Pasta Carbonara is missing the picture</div><div>DONE</div></div></div></div>	<div><div><div><div><div></div><div></div></div><div><div></div><div></div></div></div><div><div>RFOPT7-21: Menu - Pasta Carbonara is missing the picture</div><div>DONE</div></div></div></div>	PASSED
43	The products start with a capital letter	<div><div><div><div><div></div><div></div></div><div><div></div><div></div></div></div><div><div>RFOPT7-21: Menu - Pasta Carbonara is missing the picture</div><div>DONE</div></div></div></div>	<div><div><div><div><div></div><div></div></div><div><div></div><div></div></div></div><div><div>RFOPT7-21: Menu - Pasta Carbonara is missing the picture</div><div>DONE</div></div></div></div>	PASSED
44	The products are visible in the same font	<div><div><div><div><div></div><div></div></div><div><div></div><div></div></div></div><div><div>RFOPT7-21: Menu - Pasta Carbonara is missing the picture</div><div>DONE</div></div></div></div>	<div><div><div><div><div></div><div></div></div><div><div></div><div></div></div></div><div><div>RFOPT7-21: Menu - Pasta Carbonara is missing the picture</div><div>DONE</div></div></div></div>	PASSED
45	There are no spelling mistakes	<div><div><div><div><div></div><div></div></div><div><div></div><div></div></div></div><div><div>RFOPT7-25: Preview - Coffee-Latte (small) is missing a letter in description</div><div>DONE</div></div><div><div>RFOPT7-144: Preview - Title: Menu is misspelled and missing an article</div><div>DONE</div></div><div><div>RFOPT7-202: Preview - Menu- Pasta Carbonara is misspelled.</div><div>DONE</div></div></div></div>	<div><div><div><div><div></div><div></div></div><div><div></div><div></div></div></div><div><div>RFOPT7-25: Preview - Coffee-Latte (small) is missing a letter in description</div><div>DONE</div></div><div><div>RFOPT7-144: Preview - Title: Menu is misspelled and missing an article</div><div>DONE</div></div><div><div>RFOPT7-202: Preview - Menu- Pasta Carbonara is misspelled.</div><div>DONE</div></div></div></div>	FAILED
46	Price;			
47	Decimal points are in correct places;	<div><div><div><div><div></div><div></div></div><div><div></div><div></div></div></div><div><div>RFOPT7-22: Menu - Mojito mocktail price is incorrect</div><div>DONE</div></div></div></div>	<div><div><div><div><div></div><div></div></div><div><div></div><div></div></div></div><div><div>RFOPT7-22: Menu -Mojito mocktail price is incorrect</div><div>DONE</div></div></div></div>	FAILED
48	Price is logical;	<div><div><div><div><div></div><div></div></div><div><div></div><div></div></div></div><div><div>RFOPT7-22: Menu - Mojito mocktail price is incorrect</div><div>DONE</div></div></div></div>	<div><div><div><div><div></div><div></div></div><div><div></div><div></div></div></div><div><div>RFOPT7-22: Menu -Mojito mocktail price is incorrect</div><div>DONE</div></div></div></div>	FAILED
49	Size (may vary for different products);			
50	Size is either “Small, Medium, Large” for food.	<div><div><div><div><div></div><div></div></div><div><div></div><div></div></div></div><div><div>RFOPT7-41: Preview - Serving: "1 serve" is too broad of a term for items</div><div>TO DO</div></div></div></div>	<div><div><div><div><div></div><div></div></div><div><div></div><div></div></div></div><div><div>RFOPT7-41: Preview- Serving: "1 serve" is too broad of a term for items</div><div>TO DO</div></div></div></div>	FAILED
51	All drink measurements are in the description	<div><div><div><div><div></div><div></div></div><div><div></div><div></div></div></div><div><div>RFOPT7-40: Preview - Title: Latte size is al</div><div></div></div></div></div>	<div><div><div><div><div></div><div></div></div><div><div></div><div></div></div></div><div><div>RFOPT7-40: Preview- Title: Latte size is also in the titl</div><div></div></div></div></div>	FAILED




		so in the title. TO DO	e. TO DO	
52	Drink sizes are in milliliters	FAILED RFOPT7-43: Preview - Description: Lager size is in the wrong measurement TO DO	FAILED RFOPT7-43: Preview- Description: Lager size is in the wrong measurement TO DO	FAILED
53	Category;			
54	Highlight- An item has a highlight	FAILED RFOPT7-44: Menu- Highlights: Mojito mocktail and Lager do not have highlights. DONE	FAILED RFOPT7-44: Menu- Highlights: Mojito mocktail and Lager do not have highlights. DONE	FAILED
55	A highlight is listed correspondent to the item:	FAILED RFOPT7-82: Preview - Berry smoothie has a wrong highlight IN TESTING	FAILED RFOPT7-82: Preview - Berry smoothie has a wrong highlight IN TESTING	FAILED
56	Description- comma separated list;	FAILED RFOPT7-46: Menu: Description - Pepperoni Pizza does not have a comma separated description DONE RFOPT7-45: Menu: Description - Salad does not have a comma separated description DONE	FAILED RFOPT7-46: Menu: Description - Pepperoni Pizza does not have a comma separated description DONE RFOPT7-45: Menu: Description - Salad does not have a comma separated description DONE	FAILED
57	Allergy information.	FAILED RFOPT7-96: Preview - Allergy: Allergies not listed for Salad, Mojito Mocktail and Lager TO DO	FAILED RFOPT7-96: Preview- Allergy: Allergies not listed for Salad, Mojito Mocktail and Lager TO DO	FAILED
58	4. "Out of stock" label is seen if the opened product is not available for ordering.	PASSED	PASSED	PASSED
59	5. When checking a preview of an item- you are able to return to the menu by pressing X.	PASSED	PASSED	PASSED
60	UC3. Ordering products			
61	1.The product preview is public.	PASSED	PASSED	PASSED
62	2. The user is able to:			
63	Add an item;	PASSED	PASSED	PASSED






64	Remove an item;	PASSED	PASSED	PASSED
65	Able to add several items multiple times.	PASSED	PASSED	PASSED
66	3. Unable to order “out of stock” items.	PASSED	PASSED	PASSED
67	4. Ability to preview the order and see all products added to it.	PASSED	PASSED	PASSED
68	5. All added products need to display:			
69	The total amount;	PASSED	PASSED	PASSED
70	Order total in euros.	FAILED <div> <div>RFOPT7-101: Order preview- Price: Price and total is in the wrong currency</div> <div>TO DO</div> </div>	FAILED <div> <div>RFOPT7-101: Order preview- Price: Price and total is in the wrong currency</div> <div>TO DO</div> </div>	FAILED
71	6. Have the ability to increase or decrease the amount of added product.	PASSED	PASSED	PASSED
72	7. Ability to remove an item from the order.	PASSED	PASSED	PASSED
73	Delete option for any of the added products works (product deletion is confirmed).	FAILED <div> <div>RFOPT7-211: Ordering- unable to delete items in order preview</div> <div>TO DO</div> </div>	PASSED	PASSED
74	8. Ability to navigate back to the menu without confirming the order	FAILED <div> <div>RFOPT7-195: Order: Ordering products- "Back" button does not work as intended</div> <div>TO DO</div> </div>	FAILED <div> <div>RFOPT7-195: Order: Ordering products- "Back" button does not work as intended</div> <div>TO DO</div> </div>	FAILED
75	9. To finalize the order, the customer has to click “submit”.	PASSED	PASSED	PASSED
76	10. The user must submit the following information before the order goes through:			
77	Table number;	FAILED <div> <div>RFOPT7-198: Ordering: submitting an order - Random characters can be added when submitting an order.</div> <div>TO DO</div> </div>	FAILED <div> <div>RFOPT7-198: Ordering: submitting an order- Random characters can be added when submitting an order.</div> <div>TO DO</div> </div>	FAILED
78	Info of allergies;	FAILED	FAILED	FAILED

87	The user would not be able to submit an empty order.	FAILED <div> <div></div> <div>RFOPT7-213: Ordering- finalizing an order: able to submit an empty order. TO DO</div> </div>	FAILED <div> <div></div> <div>RFOPT7-213: Ordering- finalizing an order: able to submit an empty order. TO DO</div> </div>	FAILED
88	13. After submission, a confirmation page pops up.	PASSED	PASSED	PASSED
89	14. The confirmation page needs to show:			
90	The entire list of products;	PASSED	PASSED	PASSED
91	Quantity of products;	PASSED	PASSED	PASSED
92	Total price of the order;	PASSED	PASSED	PASSED
93	15 .After submitting, the user must receive an email of the order to the email they entered (10.e).	PASSED	PASSED	PASSED
94	UC4. Login to the administration panel			
95	1.This functionality allows the manager or administrator of the restaurant to:			
96	Log in to the administration panel;	PASSED	PASSED	PASSED
97	Manage orders in the administration panel;	PASSED	PASSED	PASSED
98	Manage products in the administration panel;	PASSED	PASSED	PASSED
99	Manage other settings.	PASSED	PASSED	PASSED
100	2. “Login as administrator” button is at the bottom of the menu:			
101	“Login as administrator” button is seen by all users and is titled “Login as administrator”.	FAILED	FAILED <div> <div></div> <div>RFOPT7-466: Menu - Login to admin panel - login button title is wrong TO DO</div> </div>	FAILED
102	3. “Login as administrator” button:			
103	Navigates user to the authentication page;	PASSED	PASSED	PASSED
104	Automatically redirects to the administration panel if was previously logged in.	PASSED	PASSED	PASSED
105	4. Email and Password are entered to access the administration panel:			
106	Email field has a validation	PASSED	PASSED	PASSED

107	Contains "@" symbol;	PASSED	PASSED	PASSED
108	Contains domain extension (example: @domain.com);	PASSED	PASSED	PASSED
109	Error message "Please enter a valid email." is shown if email is wrong.	PASSED	PASSED	PASSED
110	5. Entering an Email that doesn't exist in the system, following error message is shown: "The email address could not be found."	PASSED	PASSED	PASSED
111	6. Entering wrong password for existing Email, following error message is shown: "Your email or password don't match. Please try again."	PASSED	PASSED	PASSED
112	7. User is redirected to the administration panel when:			
113	Correct Email is entered;	PASSED	PASSED	PASSED
114	Correct password is entered.	PASSED	PASSED	PASSED
115	UC5. Viewing and managing orders			
116	1.This functionality allows the manager or administrator of the restaurant to:			
117	See all orders of the restaurant;	PASSED	PASSED	PASSED
118	Manage orders of the restaurant;	PASSED	PASSED	PASSED
119	Complete orders according to the situation;	PASSED	PASSED	PASSED
120	Decline orders according to the situation.	PASSED	PASSED	PASSED
121	2. Orders list is navigated by clicking the "View order" button.	PASSED	PASSED	PASSED
122	3. List of all orders is seen in status "Open".	PASSED		PASSED
123	4. Orders are filtered by status:			
124	"Completed";	PASSED	PASSED	PASSED
125	"Declined".	PASSED	PASSED	PASSED
126	5. Information shown about every order in the list view are:			
127	Table number;	FAILED	FAILED	FAILED

			<div> <div> <div></div> <div>RFOPT7-473: Admin - Order list - Table number not shown or inserted incorrectly</div> </div> <div>TO DO</div> </div>	
128	Total amount of ordered products;	FAILED	<div> <div> <div></div> <div>FAILED</div> </div> <div> <div> <div></div> <div>RFOPT7-474: Admin - Order list - Total amount of ordered products can be 0</div> </div> <div>TO DO</div> </div> </div>	FAILED
129	Time of order.	PASSED	PASSED	PASSED
130	6. List of orders is sorted by:			
131	"Order time";	PASSED	PASSED	PASSED
132	Newest orders are at the top of the list.	PASSED	PASSED	PASSED
133	7. Detailed information is seen when clicked on the order			
134	All details provided by customer in UC3 are seen.	FAILED	FAILED	FAILED
135	Table number;	FAILED	<div> <div> <div></div> <div>FAILED</div> </div> <div> <div> <div></div> <div>RFOPT7-475: Admin - Order list - Detailed information not provided or incorrect</div> </div> <div>TO DO</div> </div> </div>	FAILED
136	Information about possible allergies;	FAILED	<div> <div> <div></div> <div>FAILED</div> </div> <div> <div> <div></div> <div>RFOPT7-475: Admin - Order list - Detailed information not provided or incorrect</div> </div> <div>TO DO</div> </div> </div>	FAILED
137	Name of the customer;			
138	Phone number of the customer;	FAILED	<div> <div> <div></div> <div>FAILED</div> </div> <div> <div> <div></div> <div>RFOPT7-475: Admin - Order list - Detailed information not provided or incorrect</div> </div> <div>TO DO</div> </div> </div>	FAILED
139	Email of the customer (the system must validate, that format is correct - email@domain.com).	FAILED	<div> <div> <div></div> <div>FAILED</div> </div> <div> <div> <div></div> <div>RFOPT7-475: Admin - Order list - Detailed information not provided or incorrect</div> </div> <div>TO DO</div> </div> </div>	FAILED
140	8. "Back" button directs administrator back to the administration option list.	PASSED	PASSED	PASSED
141	9. The order's detailed information view contains:			

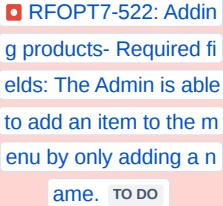
142	Button “Complete”;	PASSED	PASSED	PASSED
143	Button “Decline”.	PASSED	PASSED	PASSED
144	10. Status of the order is changed by clicking on:			
145	Button “Complete”;	PASSED	PASSED	PASSED
146	Button “Decline”.	PASSED	PASSED	PASSED
147	11. Order moves to the appropriate section in the orders list view:			
148	Multiple options can be selected.	PASSED	PASSED	PASSED
149	UC6. Adding products			
150	1.Only the Administrator account can access the page to add new products	PASSED	PASSED	PASSED
151	2. There are no spelling errors in the Admin page.	PASSED	PASSED	PASSED
152	3. There are no unnecessary or confusing fields in:			
153	a. view orders	PASSED	PASSED	PASSED
154	b. Add new product	FAILED  RFOPT7-511: Managing or adding products: Preview- confusing field visible. TO DO	FAILED	FAILED
155	c. Manage products	FAILED  RFOPT7-511: Managing or adding products: Preview- confusing field visible. TO DO	FAILED	FAILED
156	4. The administrator must be able to add the following information:			
157	a. Product name	PASSED	PASSED	PASSED
158	The field must be mandatory. If nothing is added, you should not be able to add the product to the menu;	PASSED	PASSED	PASSED
159	The text field must not be over 50 characters.	FAILED  RFOPT7-512: Adding products- Product name: 50 character limit does not work. TO DO	FAILED	FAILED
160	b. Item stock	PASSED	PASSED	PASSED

161	Unable to add an item to the menu if Item stock is left unchecked;	FAILED  RFOPT7-513: Adding products: Stock-able to add an item without declaring item availability and "no" option unavailable TO DO	FAILED	FAILED
162	"Yes" option is available;	PASSED	PASSED	PASSED
163	"No" option is available.	FAILED  RFOPT7-513: Adding products: Stock-able to add an item without declaring item availability and "no" option unavailable TO DO	FAILED	FAILED
164	c. Description	PASSED	PASSED	PASSED
165	Able to add a description to the item.	PASSED	PASSED	PASSED
166	All the formatting options are working in the description box.	PASSED	PASSED	PASSED
167	d. Category -	PASSED	PASSED	PASSED
168	A dropdown list is functional.	PASSED	PASSED	PASSED
169	The dropdown list needs to have the following options: "Cold drinks", "Desserts", "Hot drinks", "Pasta", "Pizza", "Salads", "Soups", "Starters".	FAILED  RFOPT7-514: Adding products: Category-"Soups" not listed as a category TO DO	FAILED	FAILED
170	e. Highlight	PASSED	PASSED	PASSED
171	The optional dropdown list is functional;	FAILED  RFOPT7-515: Adding products: Highlight- Highlights do not have a dropdown list. TO DO	FAILED	FAILED
172	The dropdown list should have the following options: "House special", "Spicy", "Vegan", "Vegetarian".	FAILED	FAILED	FAILED
173	f. Price	PASSED	PASSED	PASSED
174	Able to add a numbered price;	PASSED	PASSED	PASSED
175	Unable to add an item to the menu with a price other than a numbered value.	PASSED	PASSED	PASSED
176	Unable to create a listing without a price	FAILED  RFOPT7-516: Adding products- Price: Able	FAILED	FAILED

		to create a listing witho ut a price. TO DO		
177	g. Size	PASSED	PASSED	PASSED
178	Only able to add the size to a numeric value to represent the item weight, portion or liquid measurement	FAILED RFOPT7-517: Addin g products: Size- The a dmin is able to create a listing with an nonsensi cal "Size" TO DO	FAILED	FAILED
179	h. Unit type	PASSED	PASSED	PASSED
180	the required dropdown list is functional;	PASSED	PASSED	PASSED
181	The dropdown list has the following options: "serve", "ml", "cl", "litre", "kg", "small", "medium", "large", "extra large".	FAILED RFOPT7-518: Addin g products- unit type: T he dropdown list contai ns options that are not required. TO DO	FAILED	FAILED
182	i. Image	PASSED	PASSED	PASSED
183	the administrator must be able to upload image in formats "jpg" or "png".	PASSED	PASSED	PASSED
184	The uploaded image is formatted correctly	FAILED RFOPT7-519: Addin g products- Image: Pre view picture is not form atted correctly. TO DO	FAILED	FAILED
185	unable to upload any other formats other than "jpg" or "png"	PASSED	PASSED	PASSED
186	j. Allergy information	PASSED	PASSED	PASSED
187	the required dropdown list is functional;	FAILED RFOPT7-520: Addin g products: Allergy infor mation- dropdown list d oes not exist. TO DO	FAILED	FAILED
188	The dropdown list has the following options: "Celery", "Gluten", "Eggs", "Fish", "Lupin", "Milk", "Molluscs", "Mustard", "Nuts", "Sesame", "Soybeans", "Sulphur dioxide", "sulphites"	FAILED RFOPT7-521: Addin g products: Allergy infor mation- The list is missi ng options. TO DO	FAILED	FAILED
189	5. The administrator must press Save button to add a new product.	PASSED	PASSED	PASSED

190	The system must prevent adding products to the menu in case some required information is not entered or with wrong values.	FAILED  RFOPT7-516: Adding products- Price: Able to create a listing without a price. TO DO  RFOPT7-517: Adding products: Size- The admin is able to create a listing with an unusual "Size" TO DO	FAILED	FAILED
191	An error message should be presented;	PASSED	PASSED	PASSED
192	The problematic areas should be visible in red;	PASSED	PASSED	PASSED
193	Mandatory information is "Name", "Item Stock", "Description", "Category", "Price", "Size", "Unit type", "Image", "Allergy information".	FAILED  RFOPT7-522: Adding products- Required fields: The Admin is able to add an item to the menu by only adding a name. TO DO	FAILED	FAILED
194	6. The newly added product must appear in the menu as described in the UC1.	PASSED	PASSED	PASSED
195	UC6 pt2. Editing product details			
196	1.The edit button is only visible for the Admin.	PASSED	PASSED	PASSED
197	2. The Administrator is able to make changes to an item:	PASSED	PASSED	PASSED
198	edit the item by clicking "Edit" in the item preview;	PASSED	PASSED	PASSED
199	3. Able to edit the following aspects of the item;			
200	a. Product name	PASSED	PASSED	PASSED
201	If you leave "name" field empty, you are unable to add an item.	PASSED	PASSED	PASSED
202	The text field must not be over 50 characters.	FAILED  RFOPT7-512: Adding products- Product name: 50 character limit does not work. TO DO	FAILED	FAILED
203	b. Item stock	PASSED	PASSED	PASSED

204	Able to declare if the item is "out of stock" or "in stock"	PASSED	PASSED	PASSED
205	c. Description	PASSED	PASSED	PASSED
206	Able to change the description of an item	PASSED	PASSED	PASSED
207	All the formatting options are working in the description box.	PASSED	PASSED	PASSED
208	d. Category	PASSED	PASSED	PASSED
209	Able to change Categories and the changes reflect to in the menu.	PASSED	PASSED	PASSED
210	e. Highlight	PASSED	PASSED	PASSED
211	1. Able to change highlights and the changes reflect to in the menu.	PASSED	PASSED	PASSED
212	f. Price	PASSED	PASSED	PASSED
213	Able to change the price to a different number;	PASSED	PASSED	PASSED
214	Unable to change the price to anything other than a numeric value.	FAILED RFOPT7-516: Adding products- Price: Able to create a listing without a price. TO DO	FAILED	FAILED
215	Unable to change the price to "0" or leave the field empty.	FAILED RFOPT7-516: Adding products- Price: Able to create a listing without a price. TO DO	FAILED	FAILED
216	g. Size	PASSED	PASSED	PASSED
217	Only able to change the size to a numeric value to represent the item weight, portion or liquid measurement	FAILED RFOPT7-517: Adding products: Size- The admin is able to create a listing with an nonsensical "Size" TO DO	FAILED	FAILED
218	h. Unit type	PASSED	PASSED	PASSED
219	Able to change the unit type and the changes reflect to in the menu.	PASSED	PASSED	PASSED
220	i. Image	PASSED	PASSED	PASSED
221	Able to change the picture;	PASSED	PASSED	PASSED
222	Only able to change the picture to "jpg" or "png"	PASSED	PASSED	PASSED

223	j. Allergy information	PASSED	PASSED	PASSED
224	Able to change the allergy information and the changes reflect to in the menu.	PASSED	PASSED	PASSED
225	4. Admin is able to cancel the edit by clicking the “Cancel” button.	FAILED 	FAILED	FAILED
226	When cancelling the edit(clicking back), all changes must be reverted automatically to pre-saved values.	PASSED	PASSED	PASSED
227	5. The administrator must be able to save new data by pressing “Save” button.	PASSED	PASSED	PASSED
228	The system must prevent saved changes in case some required information is not entered:	PASSED	PASSED	PASSED
229	1. An error message should be presented;	PASSED	PASSED	PASSED
230	The problematic areas should be visible in red;	PASSED	PASSED	PASSED
231	Mandatory information is “Name”, “Item Stock”, “Description”, “Category”, “Price”, “Size”, “Unit type”, “Image”, “Allergy information”.	FAILED 	FAILED	FAILED
232	6. After saving the changes, the administrator must be redirected to the Menu page.	PASSED	PASSED	PASSED
233	UC6 pt3. Deleting a product			
234	1.The administrator must be able to delete product by opening its in the menu.	PASSED	PASSED	PASSED
235	The administrator must see “Delete” button, that must be hidden for other users.	PASSED	PASSED	PASSED
236	Before deleting, a confirmation should pop-up if the admin is sure they want to delete the item.	PASSED	PASSED	PASSED

237	2. Once an item is deleted, the item is not visible on the menu permanently.	PASSED	PASSED	PASSED
-----	--	--------	--------	--------