



21  
Restaurant Count

76  
Cuisines Count

857.14

Average Cost

4.16  
Average Rating

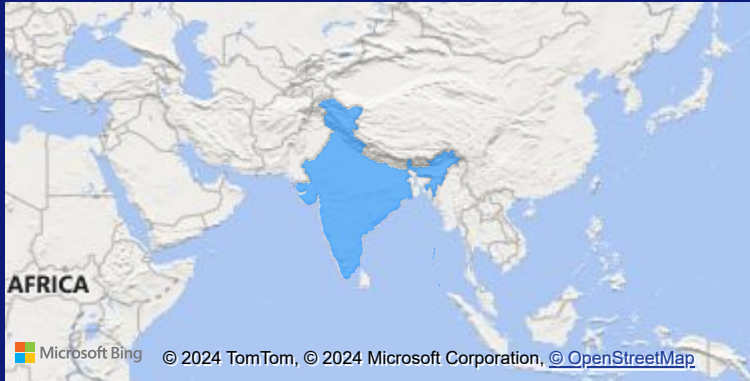
4.16  
Average Rating

# 360-degree Business Analysis of Zomato Delivery App using Power BI

**By : Mahendran C**  
**Date : 22/03/2024**

## Restaurant Count by Country and Country

**Country** ● Australia ● Brazil ● Canada ● India ● Indonesia ▶



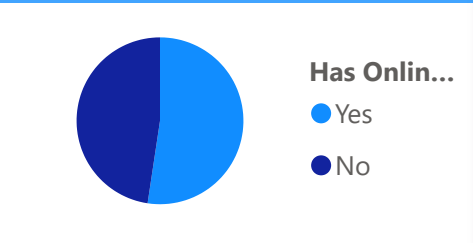
## Restaurant Count by Cuisines



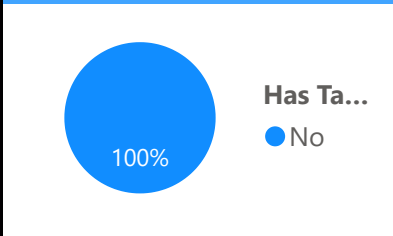
## Restaurant Count by City



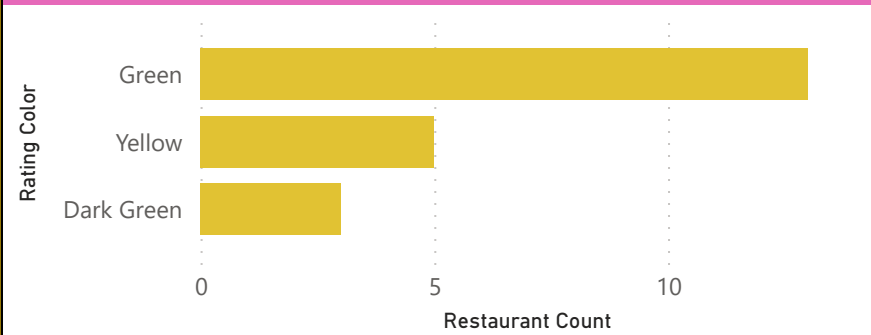
## Online delivery



## Online delivery



### Restaurant Count by Rating Color



Country

All

Continent

All

City

- ☐ Abu Dhabi
- ☐ Agra
- ☒ Ahmedabad
- ☐ Albany
- ☐ Alice Springs
- ☐ Allahabad
- ☐ Amritsar
- ☐ Ankara
- ☐ Armidale
- ☐ Athens
- ☐ Auckland

☐ Abu Dhabi

☐ Agra

■ Ahmedabad

☐ Albany

☐ Alice Springs

☐ Allahabad

☐ Amritsar

☐ Ankara

☐ Armidale

☐ Athens

☐ Auckland