








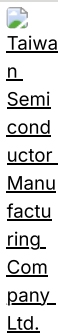
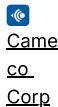
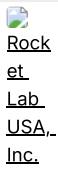
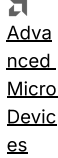
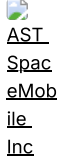





































Investments





Aa Asset Name	≡ Ticker	# Quantity	# Cost per share	≡ Industry	# Current Price	Σ Total Cost	Σ Total Value	Σ Profit / Loss	Σ Profit / Loss %	Σ Cost per share (USD)	⦿ Investment Type	↗ Account
 Doge coin	BINA NCE: DOGE USDT	284.941 64102			THB 2. 98	THB 0.0 0	THB 849.1 3	THB 849.1 3		US\$0 .00	Crypto	Bitkub
 Bitcoin	BINA NCE: BTCU SDT	0.00252 123			THB 2, 045,95 8.59	THB 0.0 0	THB 5,158 .33	THB 5,158 .33		US\$0 .00	Crypto	Bitkub
 iShares Silver Trust	SLV	1.37189 64	THB 1,074 .65	ETFs & Commodities	THB 2, 465.61	THB 1,47 4.31	THB 3,38 2.56	THB 1,90 8.25	129. 4337 6913 41%	US\$3 3.58	ETF	Dime
 Intel Corp	INTC	1.48148 63	THB 626. 75	Technology	THB 1, 376.17	THB 928 .52	THB 2,03 8.78	THB 1,110. 26	119.5 7239 7287 6%	US\$1 9.59	Stock	Dime
 Alphabet Inc.	GOO GL	1.47458 4	THB 4,74 5.88	Communication Services	THB 9, 814.85	THB 6,9 98.2 0	THB 14,47 2.82	THB 7,474 .62	106.8 0779 9607 2%	US\$1 48.31	Stock	Dime
 Moderna	MNM D	3.50398 18	THB 273.7 7		THB 53 2.74	THB 959 .29	THB 1,866 .71	THB 907. 43	94.5 9400 2264 7%	US\$8 .56	Stock	Dime
 ASML Holding NV	ASML	0.12276 16	THB 24,2 43.8 7	Technology	THB 4 6,360. 46	THB 2,9 76.2 2	THB 5,691 .28	THB 2,715 .07	91.22 5493 2896 %	US\$7 57.62	Stock	Dime
 TransMedics Group Inc.	TMDX	1.28874 53	THB 2,168 .96	Healthcare	THB 4, 090.27	THB 2,7 95.2 4	THB 5,271 .32	THB 2,47 6.08	88.5 8208 5423 4%	US\$6 7.78	Stock	Dime
 Navitas Semiconductor Corporation	NVTS	6.43768 57	THB 147.5 8	Technology	THB 25 5.02	THB 950 .07	THB 1,641. 74	THB 691.6 6	72.8 0119 2573 5%	US\$4 .61	Stock	Dime













Aa Asset Name	≡ Ticker	# Quantity	# Cost per share	≡ Industry	# Current Price	Σ Total Cost	Σ Total Value	Σ Profit / Loss	Σ Profit / Loss %	Σ Cost per share (USD)	⦿ Investment Type	↗ Account
 <u>Taiwan Semiconductor Manufacturing Company Ltd.</u>	TSM	0.1998919	THB 7,389.49	Technology	THB 11,387.38	THB 1,477.10	THB 2,276.25	THB 799.15	54.1023805432%	US\$230.92	Stock	Dime
 <u>Cameco Corp</u>	CCJ	0.6674154	THB 2,450.60	Energy	THB 3,724.54	THB 1,635.57	THB 2,485.82	THB 850.25	51.9848200441%	US\$76.58	Stock	Dime
 <u>Rockwell Automation Inc.</u>	RKL	2.0667797	THB 1,447.75	Industrials	THB 2,174.82	THB 2,992.18	THB 4,494.87	THB 1,502.69	50.2206872734%	US\$45.24	Stock	Dime
 <u>Advanced Micro Devices</u>	AMD	1.5112742	THB 4,193.89	Technology	THB 6,157.80	THB 6,338.12	THB 9,306.12	THB 2,968.01	46.8278853284%	US\$131.06	Stock	Dime
 <u>AST Mobile Inc</u>	ASTS	1.2166388	THB 1,801.91	Industrials	THB 2,534.96	THB 2,192.27	THB 3,084.13	THB 891.86	40.681832056%	US\$56.31	Stock	Dime
 <u>Tesla Inc.</u>	TSLA	0.6613239	THB 8,981.65	Consumer Discretionary	THB 12,546.36	THB 5,939.78	THB 8,297.21	THB 2,357.43	39.6888099625%	US\$280.68	Stock	Dime
 <u>Netflix Inc</u>	NFLX	3.9083261	THB 1,741.03	Communication Services	THB 2,368.89	THB 6,804.51	THB 9,258.39	THB 2,453.88	36.0625606681%	US\$54.41	Stock	Dime
 <u>Nvidia Corp</u>	NVDA	1.6917638	THB 4,455.14	Technology	THB 5,951.30	THB 7,537.04	THB 10,068.19	THB 2,531.15	33.5827830326%	US\$139.22	Stock	Dime
 <u>Apple Inc.</u>	AAPL	2.0502755	THB 6,278.75	Technology	THB 8,315.21	THB 12,873.17	THB 17,048.47	THB 4,175.30	32.4341628509%	US\$196.21	Stock	Dime
 <u>iShares Gold</u>	MTS-GOLD	0.0295	THB 83.4	ETFs & Commodities	THB 10,919.07	THB 2,4	THB 3,221.28	THB 759.81	30.86803	US\$2,607.49	GOLD	Dime









Aa Asset Name	≡ Ticker	# Quantity	# Cost per share	≡ Industry	# Current Price	Σ Total Cost	Σ Total Value	Σ Profit / Loss	Σ Profit / Loss %	Σ Cost per share (USD)	⦿ Investment Type	↗ Account
by_ MTS			39.8 3			61.4 7			9879 8%			
 Schwab US Dividend Equity ETF	SCHD	1.72599 1	THB 801.4 0	ETFs & Commodities	THB 97 9.34	THB 1,38 3.21	THB 1,690 .33	THB 307.1 2	22.2 0364 3623 7%	US\$2 5.04	ETF	Dime
 Apple Inc.	APP	0.09748 59	THB 10,35 2.76	Technology	THB 11, 876.47	THB 1,00 9.25	THB 1,157. 79	THB 148.5 4	14.71 7910 9725 %	US\$3 23.52	Stock	Dime
 Airbnb Inc.	ABNB	2.47295 02	THB 3,42 7.29	Consumer Discretionary	THB 3, 922.78	THB 8,4 75.5 2	THB 9,70 0.84	THB 1,225 .32	14.4 5719 5043 3%	US\$1 07.10	Stock	Dime
 Meta Platforms Inc.	META	0.25776 7	THB 18,45 6.65	Communication Services	THB 20 ,188.56	THB 4,7 57.5 2	THB 5,20 3.94	THB 446. 43	9.38 3663 8827 %	US\$5 76.77	Stock	Dime
 The Walt Disney Company	DIS	0.47787 8	THB 2,96 4.24	Communication Services	THB 3, 207.34	THB 1,41 6.55	THB 1,532 .72	THB 116.1 7	8.201 0903 301 %	US\$9 2.63	Stock	Dime
 Edwards Lifesciences	EW	0.64923 87	THB 2,34 8.28		THB 2, 517.23	THB 1,52 4.59	THB 1,634 .28	THB 109.6 9	7.194 6275 572 %	US\$7 3.38	Stock	Dime
 Amazon Inc	AMZN	0.86052 3	THB 6,219 .13	Consumer Discretionary	THB 6, 503.64	THB 5,3 51.7 0	THB 5,59 6.53	THB 244. 83	4.57 4755 633 %	US\$1 94.35	Stock	Dime
 Vanguard S&P 500 ETF	VOO	0.05285 83	THB 18,72 7.20	ETFs & Commodities	THB 19 ,582.12	THB 989 .89	THB 1,035 .08	THB 45.19	4.56 5124 5248 %	US\$5 85.23	ETF	Dime
 Vanguard S&P 500	VOO	0.25413 56	THB 18,86 2.04	ETFs & Commodities	THB 19 ,582.12	THB 4,7 93.5 2	THB 4,97 6.51	THB 183.0 0	3.817 6146 377 %	US\$5 89.44	ETF	Dime




Aa Asset Name	≡ Ticker	# Quantity	# Cost per share	≡ Industry	# Current Price	Σ Total Cost	Σ Total Value	Σ Profit / Loss	Σ Profit / Loss %	Σ Cost per share (USD)	⦿ Investment Type	↗ Account
 BERKSHIRE HATHAWAY	BRK.B	0.0644906	THB 14,914.97	Financials	THB 15,462.61	THB 961.88	THB 997.19	THB 35.32	3.6717472445%	US\$466.09	Stock	Dime
 Invesco NASDAQ 100 ETF	QQQM	0.6349741	THB 7,608.51	ETFs & Commodities	THB 7,734.57	THB 4,831.21	THB 4,911.25	THB 80.04	1.6568289981%	US\$237.77	ETF	Dime
 iShare 0-3 Month Treasury Bond ETF	SGOV	31.9569893	THB 3,115.91	ETFs & Commodities	THB 3,128.19	THB 99,575.10	THB 99,675.3	THB 392.43	0.3941063766%	US\$97.37	ETF	Dime
 VISA Inc.	V	0.2946001	THB 9,693.15	Financials	THB 9,683.30	THB 2,855.60	THB 2,852.70	- THB 2.90	-0.101618153%	US\$302.91	Stock	Dime
 Microsoft Corp	MSFT	0.5485352	THB 12,126.67	Technology	THB 12,079.24	THB 6,651.91	THB 6,625.89	- THB 26.02	-0.3911213878%	US\$378.96	Stock	Dime
 Intuitive Surgical Inc	ISRG	0.0671246	THB 16,082.20	Healthcare	THB 15,293.74	THB 1,079.51	THB 1,026.59	- THB 52.93	-4.9026874433%	US\$502.57	Stock	Dime
 Procter & Gamble Company	PG	0.2595847	THB 5,541.47	Consumer Staples	THB 5,078.63	THB 1,438.48	THB 1,318.33	- THB 120.15	-8.3522964123%	US\$173.17	Stock	Dime
 Ferrari	RACE	0.1491101	THB 12,684.57		THB 11,212.79	THB 1,891.40	THB 1,671.94	- THB 219.46	-11.6029159838%	US\$396.39	Stock	Dime
 Oklo Inc.	OKLO	1.3162272	THB 2,245.24	Energy	THB 1,941.26	THB 2,955.25	THB 2,555.14	- THB 400.11	-13.5388644421%	US\$70.16	Stock	Dime
 Palantir	PLTR	0.3134107	THB 5,08	Technology	THB 4,020.30	THB 1,59	THB 1,260	- THB	-20.9447	US\$158.92	Stock	Dime

Aa Asset Name	≡ Ticker	# Quantity	# Cost per share	≡ Industry	# Current Price	Σ Total Cost	Σ Total Value	Σ Profit / Loss	Σ Profit / Loss %	Σ Cost per share (USD)	⦿ Investment Type	↗ Account
tir Tech nolog ies Inc.			5.43			3.83	.01	333. 82	3820 31%			
 Crow dstrik e Holdi ngs Inc	CRWD	0.10823 56	THB 15,110 .48	Technology	THB 10 ,996.9 6	THB 1,63 5.49	THB 1,190. 26	- THB 445. 23	-27.2 2296 0488 3%	US\$4 72.20	Stock	Dime
 IonQ Inc.	IONQ	2.29451 73	THB 1,384 .13	Technology	THB 97 2.81	THB 3,17 5.91	THB 2,23 2.13	- THB 943. 78	-29.7 1686 1855 5%	US\$4 3.25	Stock	Dime
 Supe r Micro Com puter, Inc.	SMCI	1.22524 92	THB 1,470 .04	Technology	THB 1, 005.89	THB 1,80 1.17	THB 1,232 .47	- THB 568. 70	-31.5 7397 0776 3%	US\$4 5.94	Stock	Dime
 Aeva Tech nolog ies Inc	AEVA	3.13786 38	THB 625. 43	Technology	THB 39 3.73	THB 1,96 2.51	THB 1,235 .47	- THB 727.0 4	-37.0 4651 1999 7%	US\$1 9.54	Stock	Dime
 BigBe ar.ai Holdi ngs Inc	BBAI	7.701412 8	THB 214.5 9	Technology	THB 11 9.11	THB 1,65 2.65	THB 917.3 2	- THB 735. 33	-44. 4941 5163 8%	US\$6 .71	Stock	Dime
 NuSc ale Powe r	SMR	0.36761 14	THB 1,028 .70		THB 39 6.53	THB 378 .16	THB 145.7 7	- THB 232. 39	-61.4 5329 0560 9%	US\$3 2.15	Stock	Dime
 GoPr o	GPRO	4.50822 05	THB 68.7 7		THB 25 .38	THB 310. 03	THB 114.4 2	- THB 195.6 1	-63. 0943 7254 62%	US\$2 .15	Stock	Dime
 Absci Corp	ABIS	15.0175 03	THB 125.8 1		THB 0. 00	THB 1,88 9.35	THB 0.00	- THB 1,889 .35	-100 % US\$3 .93		Stock	Dime
 UNIT EDHE ALTH GRO UP	UNH	0	THB 18,26 2.34	Healthcare	THB 8, 952.45	THB 0.0 0	THB 0.00	THB 0.00		US\$5 70.70	Stock	Dime

Aa Asset Name	≡ Ticker	# Quantity	# Cost per share	≡ Industry	# Current Price	Σ Total Cost	Σ Total Value	Σ Profit / Loss	Σ Profit / Loss %	Σ Cost per share (USD)	⦿ Investment Type	↗ Account
INCO RPOR ATED (Delaware)												
 Telo mir Phar mace utical S.- Inc.	TELO	0	THB 170.4 6	Healthcare	THB 35 .45	THB 0.0 0	THB 0.00	THB 0.00		US\$5 .33	Stock	Dime
 Exxo n Mobil Corp oratio n	XOM	0	THB 3,75 6.94	Energy	THB 4, 648.21	THB 0.0 0	THB 0.00	THB 0.00		US\$1 17.40	Stock	Dime
 Chev ron Corp oratio n	CVX	0	THB 4,95 4.04	Energy	THB 5, 745.73	THB 0.0 0	THB 0.00	THB 0.00		US\$1 54.81	Stock	Dime
 Starb ucks Corp	SBUX	0	THB 3,215 .26	Consumer Discretionary	THB 2, 933.35	THB 0.0 0	THB 0.00	THB 0.00		US\$1 00.48	Stock	Dime
 John son & John son	JNJ	0	THB 5,218 .92	Healthcare	THB 7, 663.04	THB 0.0 0	THB 0.00	THB 0.00		US\$1 63.09	Stock	Dime
 Roblo x Corp oratio n	RBLX	0	THB 2,08 4.22	Communication Services	THB 1, 925.40	THB 0.0 0	THB 0.00	THB 0.00		US\$6 5.13	Stock	Dime
 Coca -Cola Com pany	KO	0	THB 2,08 8.08	Consumer Staples	THB 2, 489.55	THB 0.0 0	THB 0.00	THB 0.00		US\$6 5.25	Stock	Dime
 K- USX NDQ = A(D)		764.139 8	THB 18.98		THB 27 .15	THB 14,5 00.0 1	THB 20,7 47.69	THB 6,24 7.68	43.0 8743 8605 4%	US\$0 .59	Mutual Fund	Finnome na
 SCBS &P50 Q		570.142	THB 21.92		THB 28 .06	THB 12,5	THB 15,99 9.21	THB 3,49 9.19	27.9 9346	US\$0 .69	Mutual Fund	Finnome na

Aa Asset Name	≡ Ticker	# Quantity	# Cost per share	≡ Industry	# Current Price	Σ Total Cost	Σ Total Value	Σ Profit / Loss	Σ Profit / Loss %	Σ Cost per share (USD)	⦿ Investment Type	↗ Account
						00.0 2			8464 4%			
 SCB NK22 5		292.367 5	THB 30.7 8		THB 38 .41	THB 9,0 00.0 1	THB 11,22 8.46	THB 2,22 8.45	24.7 6058 3695 %	US\$0 .96	Mutual Fund	Finnome na
 SCB NK22 5D		251.082 6	THB 15.93		THB 19 .54	THB 4,0 00.0 0	THB 4,90 5.28	THB 905. 28	22.6 3197 5393 9%	US\$0 .50	Mutual Fund	Finnome na
 SCBR MND Q (A)		1311.954	THB 12.20		THB 14 .67	THB 15,9 99.9 4	THB 19,25 1.88	THB 3,251 .94	20.3 2470 9934 %	US\$0 .38	Mutual Fund	Finnome na
 SCBR MS& P500		901.234 5	THB 17.75		THB 20 .58	THB 15,9 99.9 8	THB 18,55 1.37	THB 2,551 .39	15.94 6241 2834 %	US\$0 .55	Mutual Fund	Finnome na
 SCBT RAVE L (A)		1395.69 64	THB 7.81		THB 8. 46	THB 10,8 99.9 7	THB 11,81 3.31	THB 913.3 4	8.37 9323 1494 %	US\$0 .24	Mutual Fund	Finnome na
 K- CHA NGE- SSF		143.833 6	THB 17.38		THB 18 .81	THB 2,5 00.0 0	THB 2,70 5.51	THB 205. 51	8.22 0376 0385 %	US\$0 .54	Mutual Fund	Finnome na
 K- VIET NAM		1415.27	THB 12.71		THB 13 .74	THB 17,9 88.0 8	THB 19,43 8.87	THB 1,45 0.79	8.06 5302 9111 %	US\$0 .40	Mutual Fund	Finnome na
 LHTP ROP		1138.35 5	THB 7.91		THB 7. 76	THB 8,9 99.9 5	THB 8,83 9.10	THB 160.8 5	-1.78 7227 5838 %	US\$0 .25	Mutual Fund	Finnome na
 SCBS ET50		1247.102 2	THB 18.84		THB 18 .43	THB 23, 500. 02	THB 22,9 87.09	THB 512.9 3	-2.18 2692 3587 %	US\$0 .59	Mutual Fund	Finnome na
 K- SET5 Q		394.64 33	THB 32.9 4		THB 29 .15	THB 12,9 99.9 8	THB 11,50 4.84	THB 1,49 5.15	-11.5 0113 3841 9%	US\$1. 03	Mutual Fund	Finnome na
 Airpo rts of Thail and	AOT	100	THB 43.8 2		THB 53 .50	THB 4,3 82.0 0	THB 5,35 0.00	THB 968. 00	22.0 9036 9694 2%	US\$1. 37	TH Stock	Streamin g
 Baidu DR	BIDU 80	600	THB 3.99		THB 4. 84	THB 2,3 94.0 0	THB 2,90 4.00	THB 510.0 0	21.30 3258 1454 %	US\$0 .12	TH Stock	Streamin g

Aa Asset Name	≡ Ticker	# Quantity	# Cost per share	≡ Industry	# Current Price	Σ Total Cost	Σ Total Value	Σ Profit / Loss	Σ Profit / Loss %	Σ Cost per share (USD)	⦿ Investment Type	↗ Account
 <u>Supalai</u>	SPALI	100	THB 14.22		THB 17.20	THB 1,422.00	THB 1,720.00	THB 298.00	20.9563994374%	US\$0.44	TH Stock	<u>Streaming</u>
 <u>Thai Oil</u>	TOP	100	THB 29.80		THB 35.25	THB 2,980.00	THB 3,525.00	THB 545.00	18.288590604%	US\$0.93	TH Stock	<u>Streaming</u>
 <u>Xiaomi DR</u>	XIAOMI80	500	THB 13.85		THB 16.00	THB 6,925.00	THB 8,000.00	THB 1,075.00	15.523465704%	US\$0.43	TH Stock	<u>Streaming</u>
 <u>Prima Marine</u>	PRM	300	THB 5.61		THB 6.40	THB 1,683.00	THB 1,920.00	THB 237.00	14.0819964349%	US\$0.18	TH Stock	<u>Streaming</u>
 <u>Tencent DR</u>	TENCENT80	100	THB 22.14		THB 24.60	THB 2,214.00	THB 2,460.00	THB 246.00	11.111111111%	US\$0.69	TH Stock	<u>Streaming</u>
 <u>Alibaba DR</u>	BABA80	1000	THB 6.12		THB 5.90	THB 6,120.00	THB 5,900.00	- THB 220.00	-3.5947712418%	US\$0.19	TH Stock	<u>Streaming</u>
 <u>PTT</u>	PTT	100	THB 34.56		THB 31.75	THB 3,456.00	THB 3,175.00	- THB 281.00	-8.130787037%	US\$1.08	TH Stock	<u>Streaming</u>
 <u>Bangkok Dusit Medical</u>	BDMS	200	THB 22.09		THB 19.50	THB 4,418.00	THB 3,900.00	- THB 518.00	-11.7247623359%	US\$0.69	TH Stock	<u>Streaming</u>
 <u>THAI BEV</u>	THAI BEV19	100	THB 13.62		THB 11.30	THB 1,362.00	THB 1,130.00	- THB 232.00	-17.033773862%	US\$0.43	TH Stock	<u>Streaming</u>
 <u>Pinthong Industrial Park PCL</u>	PIN	200	THB 5.31		THB 4.28	THB 1,062.00	THB 856.00	- THB 206.00	-19.3973634652%	US\$0.17	TH Stock	<u>Streaming</u>
 <u>HomePro</u>	HMPRO	100	THB 8.66		THB 6.45	THB 866.00	THB 645.00	- THB 221.00	-25.519630485%	US\$0.27	TH Stock	<u>Streaming</u>
 <u>Winner Group</u>	WINNER	0	THB 2.02		THB 2.04	THB 0.00	THB 0.00	THB 0.00		US\$0.06	TH Stock	<u>Streaming</u>

Aa Asset Name	≡ Ticker	# Quantity	# Cost per share	≡ Industry	# Current Price	Σ Total Cost	Σ Total Value	Σ Profit / Loss	Σ Profit / Loss %	Σ Cost per share (USD)	⦿ Investment Type	↗ Account
<u>P</u> <u>Enter</u> <u>prise</u> <u>PCL</u>												
 <u>DOH</u> <u>OME</u>	DOH OME	0	THB 5.61		THB 3. 82	THB 0.0 0	THB 0.00	THB 0.00		US\$0 .18	TH Stock	<u>Streamin</u> <u>g</u>
 <u>Burir</u> <u>am</u> <u>Suga</u> <u>r PCL</u>	BRR	0	THB 4.47		THB 4. 20	THB 0.0 0	THB 0.00	THB 0.00		US\$0 .14	TH Stock	<u>Streamin</u> <u>g</u>
 <u>BYD</u> <u>Electr</u> <u>onic</u> <u>DR</u>	BYDC OM80	0	THB 0.88		THB 0. 56	THB 0.0 0	THB 0.00	THB 0.00		US\$0 .03	TH Stock	<u>Streamin</u> <u>g</u>