

THARUN JL  
tharun.j.l.2020.ece@ritchennai.edu.in

## Overall Summary

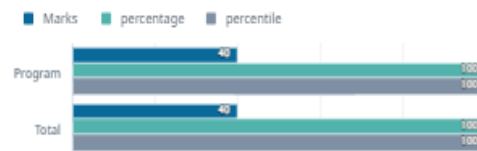
40 Marks Scored  
out of 40

100 % 100 percentile  
out of 56333 Test Takers

7m51s Time taken  
of 1hr 5mins

### Marks Scored

Graph Table



### Attempt Summary

Distribution of questions attempted in a total of 1 question(s).



This shows the correctness of questions attempted by the test taker

Correct	1 Ques	40/40 Marks
Incorrect	0 Ques	0/0 Marks
Partially Correct	0 Ques	0/0 Marks
Not Attempted	0 Ques	0/0 Marks

## Section-Wise Details

Section 1  
Program

question(s)  
1 Q.

Time taken  
7m 51s (Untimed)

Marks Scored  
40 / 40

### Marks Scored



Activate Windows  
Go to Settings to activate Windows.

THARUN JL  
tharun.jl.2020.ece@ritchennai.edu.in

## Overall Summary

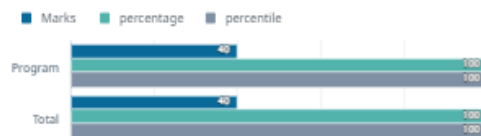
40 Marks Scored  
out of 40

100 % 100 percentile  
out of 39088 Test Takers

7m 58s Time taken  
of 1hr 5mins

### Marks Scored

Graph Table



### Attempt Summary

Distribution of questions attempted in a total of 1 question(s).



This shows the correctness of questions attempted by the test taker

Correct	1 Ques	40/40 Marks
Incorrect	0 Ques	0/0 Marks
Partially Correct	0 Ques	0/0 Marks
Not Attempted	0 Ques	0/0 Marks

## Section-Wise Details

Section 1  
Program

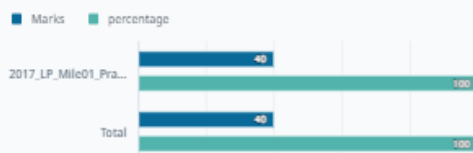
question(s)  
1 Q.

Time taken  
7m 58s (Untimed)

Marks Scored  
40 / 40

### Marks Scored

Graph Table





THARUN J L  
tharun.j.l.2020.ece@ritchennai.edu.in

Finish State: Normal Test Taken on: February 07, 2023 02:41:50 PM IST

## Overall Summary

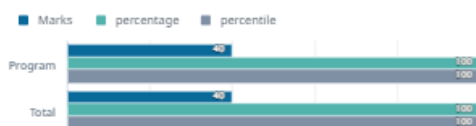
40 Marks Scored  
out of 40

100 % 100 percentile  
out of 51198 Test Takers

11 m 36 s Time taken  
of 1hr 5mins

### Marks Scored

Graph Table



### Attempt Summary

Distribution of questions attempted in a total of 1 question(s).



This shows the correctness of questions attempted by the test taker

Correct	1 Questions	40/40 Marks
Incorrect	0 Questions	0/0 Marks
Partially Correct	0 Questions	0/0 Marks
Not Attempted	0 Questions	0/0 Marks

## Section-Wise Details

Section 1  
Program

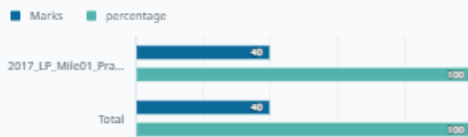
question(s)  
1 Q.

Time taken  
11m 36s (Untimed)

Marks Scored  
40 / 40

### Marks Scored

Graph Table



### Attempt Summary

Distribution of questions attempted in a total of 1 question(s)

Activate  
Go to Sett

THARUN JL  
tharun.jl.2020.ece@ritchenai.edu.in

## Overall Summary

40 Marks Scored  
out of 40

100 % 100 percentile  
out of 58287 Test Takers

7m 45s Time taken  
of 1hr 5mins

### Marks Scored

Graph Table



### Attempt Summary

Distribution of questions attempted in a total of 1 question(s).



This shows the correctness of questions attempted by the test taker

Correct	1 Ques	40/40 Marks
Incorrect	0 Ques	0/0 Marks
Partially Correct	0 Ques	0/0 Marks
Not Attempted	0 Ques	0/0 Marks

## Section-Wise Details

Section 1  
Program

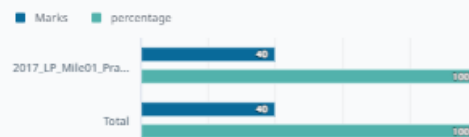
question(s)  
1 Q.

Time taken  
7m 45s (Untimed)

Marks Scored  
40 / 40

### Marks Scored

Graph Table

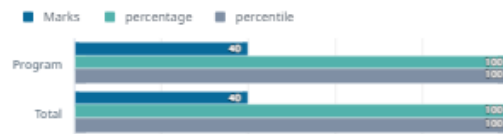


## Overall Summary

40 Marks Scored  
out of 40100 % 100 percentile  
out of 59213 Test Takers7m56s Time taken  
of 1hr 5mins

## Marks Scored

Graph Table



## Attempt Summary

Distribution of questions attempted in a total of 1 question(s).



This shows the correctness of questions attempted by the test taker

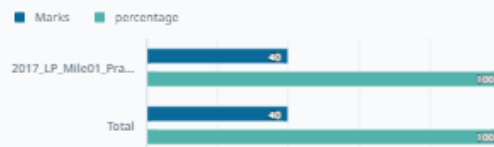
Correct	1 Ques	40/40 Marks
Incorrect	0 Ques	0/0 Marks
Partially Correct	0 Ques	0/0 Marks
Not Attempted	0 Ques	0/0 Marks

## Section-Wise Details

Section 1  
Programquestion(s)  
1 Q.Time taken  
7m 56s (Untimed)Marks Scored  
40 / 40

## Marks Scored

Graph Table

Activate  
Go to Sett

TJ

Finish State: Normal Test Taken on: February 07, 2023 02:08:51 PM IST

THARUN JL

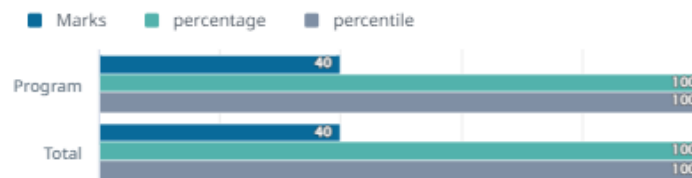
tharun.j.l.2020.ece@ritchennai.edu.in

## Overall Summary

40 Marks Scored  
out of 40100 % 100 percentile  
out of 66571 Test Takers8m 22s Time taken  
of 1hr 5mins

## Marks Scored

Graph Table



## Attempt Summary

Distribution of questions attempted in a total of 1 question(s).

This shows the correctness of questions  
attempted by the test taker

Correct	1 Ques	40/40 Marks
Incorrect	0 Ques	0/0 Marks
Partially Correct	0 Ques	0/0 Marks
Not Attempted	0 Ques	0/0 Marks

## Section-Wise Details

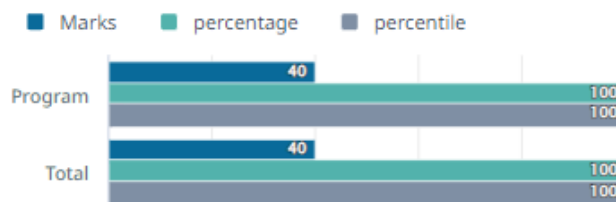
## Overall Summary

40 Marks Scored  
out of 40100 %  
100 percentile  
out of 69257  
Test Takers8m 30s Time taken  
of 1hr 5mins

## Marks Scored

Graph

Table



## Attempt Summary

Distribution of questions attempted in a total of 1 question(s).



1

Total Questions

Correct	1 Ques	40/40 Marks
Incorrect	0 Ques	0/0 Marks
Partially Correct	0 Ques	0/0 Marks
Not Attempted	0 Ques	0/0 Marks

This shows the correctness of questions attempted by the test taker

## Section-Wise Details

Section 1	question(s)	Time taken	Marks Scored
Program	1 Q.	8m 30s (1 Intimed)	40 / 40