

Overview

Brought to you by [YData](#)

Overview

Alerts

Reproduction

Dataset statistics

Number of variables	9
Number of observations	3732
Missing cells	0
Missing cells (%)	0.0%
Duplicate rows	2
Duplicate rows (%)	0.1%
Total size in memory	773.4 KiB
Average record size in memory	212.2 B

Variable types

Categorical	1
Text	1
Numeric	6
Boolean	1


Variables

Select Columns

Category

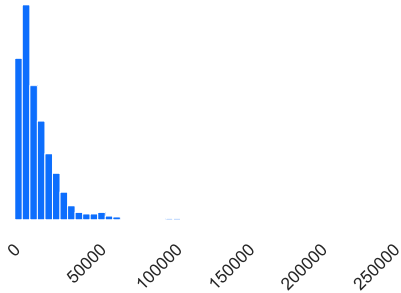
Categorical

Distinct	14
Distinct (%)	0.4%
Missing	0
Missing (%)	0.0%
Memory size	261.2 KiB



name

Text



More details

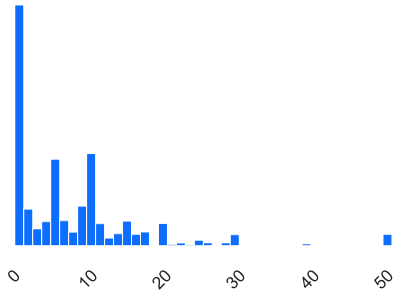
discountPercent

Real number (ℝ)

Zeros

Distinct	42
Distinct (%)	1.1%
Missing	0
Missing (%)	0.0%
Infinite	0
Infinite (%)	0.0%
Mean	7.6170954

Minimum	0
Maximum	51
Zeros	1178
Zeros (%)	31.6%
Negative	0
Negative (%)	0.0%
Memory size	29.3 KiB



More details

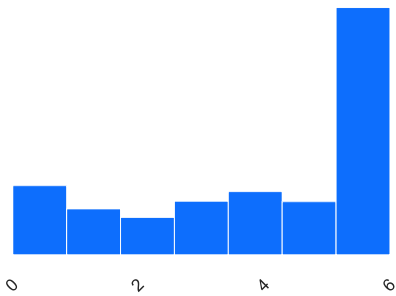
availableQuantity

Real number (ℝ)

Zeros

Distinct	7
Distinct (%)	0.2%
Missing	0
Missing (%)	0.0%
Infinite	0
Infinite (%)	0.0%
Mean	4.0085745

Minimum	0
Maximum	6
Zeros	453
Zeros (%)	12.1%
Negative	0
Negative (%)	0.0%
Memory size	29.3 KiB

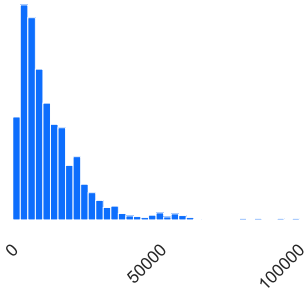


[More details](#)

discountedSellingPrice
Real number (R)

Distinct	350
Distinct (%)	9.4%
Missing	0
Missing (%)	0.0%
Infinite	0
Infinite (%)	0.0%
Mean	14192.835

Minimum	0
Maximum	139900
Zeros	1
Zeros (%)	< 0.1%
Negative	0
Negative (%)	0.0%
Memory size	29.3 KiB



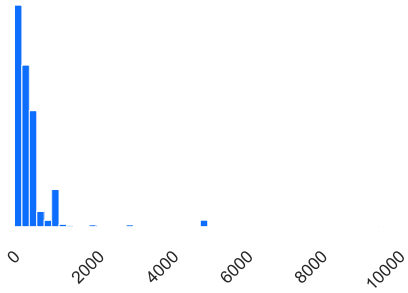
More details

weightlnGms

Real number (R)

Distinct	158
Distinct (%)	4.2%
Missing	0
Missing (%)	0.0%
Infinite	0
Infinite (%)	0.0%
Mean	387.84378

Minimum	0
Maximum	10000
Zeros	4
Zeros (%)	0.1%
Negative	0
Negative (%)	0.0%
Memory size	29.3 KiB



[More details](#)

outOfStock
Boolean

Distinct	2
Distinct (%)	0.1%
Missing	0
Missing (%)	0.0%
Memory size	3.8 KiB

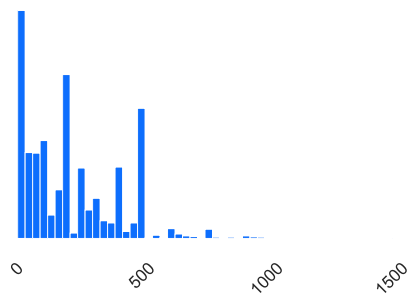


[More details](#)

quantity
Real number (R)

Distinct	143
Distinct (%)	3.8%
Missing	0
Missing (%)	0.0%
Infinite	0
Infinite (%)	0.0%
Mean	213.2709

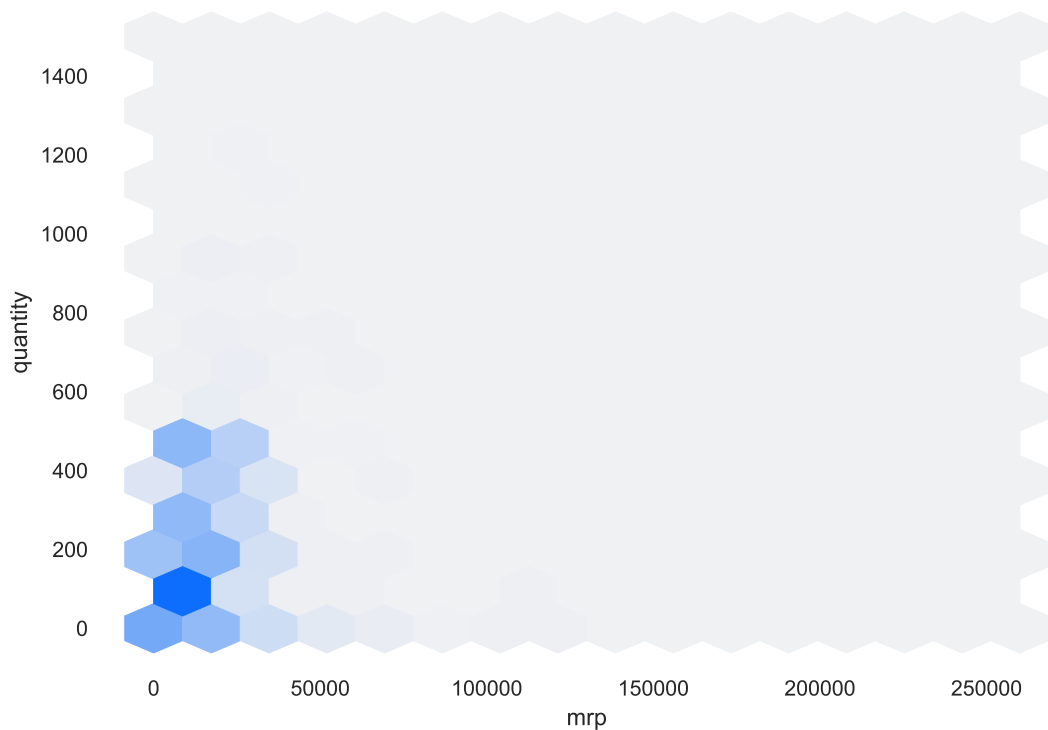
Minimum	0
Maximum	1500
Zeros	6
Zeros (%)	0.2%
Negative	0
Negative (%)	0.0%
Memory size	29.3 KiB



More details

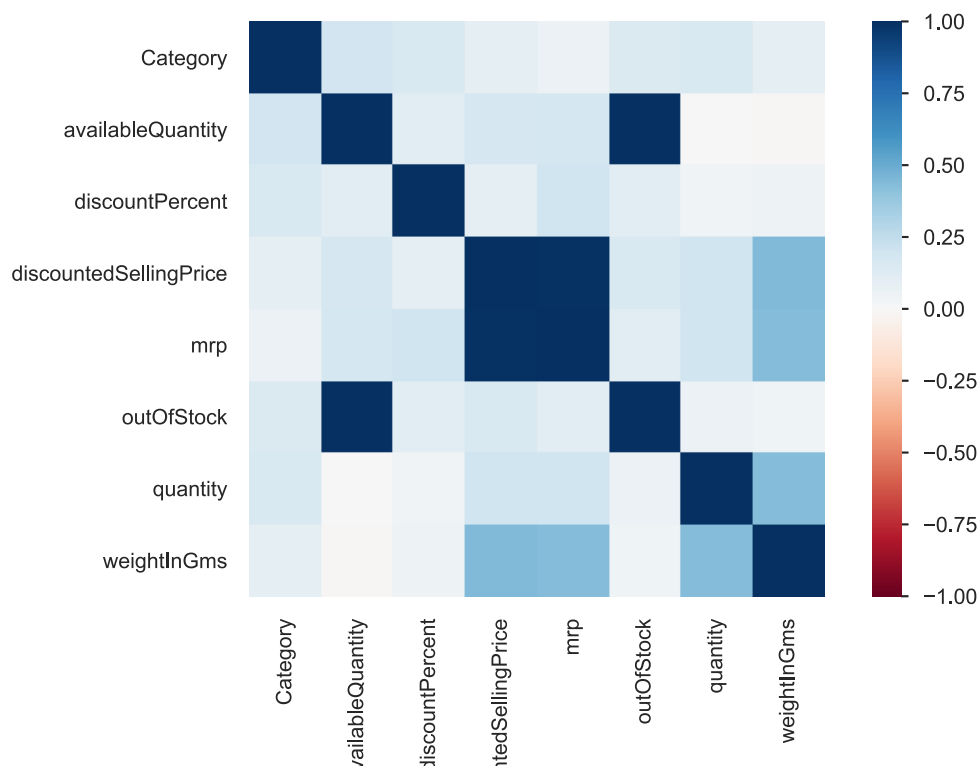
Interactions

mrp
discountPercent
availableQuantity
discountedSellingPrice
weightInGms
quantity
quantity
mrp
discountPercent
availableQuantity
discountedSellingPrice
weightInGms



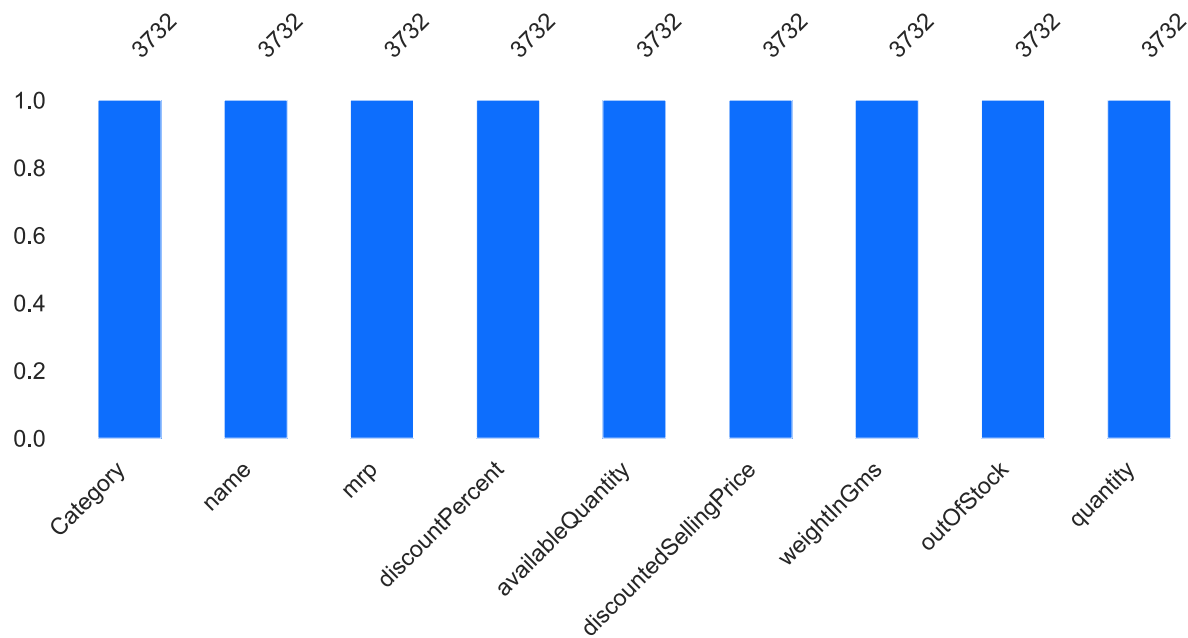
Correlations

Auto
Heatmap
Table



Missing values

Count
Matrix



A simple visualization of nullity by column.

Sample

First rows
Last rows

	Category	name	mrp	discountPercent	availableQuantity	discountedSellingPrice	weightInGms	outC
0	Fruits & Vegetables	Onion	2500	16	3	2100	1000	False
1	Fruits & Vegetables	Tomato Hybrid	4200	16	3	3500	1000	False
2	Fruits & Vegetables	Tender Coconut	5100	15	3	4300	58	False
3	Fruits & Vegetables	Coriander Leaves	2000	15	3	1700	100	False
4	Fruits & Vegetables	Ladies Finger	1400	14	3	1200	250	False
5	Fruits & Vegetables	Potato	3500	17	3	2900	1000	False
6	Fruits & Vegetables	Lemon	7500	16	3	6300	200	False
7	Fruits & Vegetables	Watermelon	5800	15	3	4900	58	False
8	Fruits & Vegetables	Capsicum Green	2300	17	3	1900	250	False
9	Fruits & Vegetables	Chilli Green	1900	15	3	1600	100	False

◀		▶
---	--	---

Duplicate rows

Most frequently occurring

	Category	name	mrp	discountPercent	availableQuantity	discountedSellingPrice	weightInGms	outOfStock	qua
0	Paan Corner	Listerine Cool Mint Mouthwash - Mild Taste	15000	10	6	13500	250	False	250
1	Personal Care	Listerine Cool Mint Mouthwash - Mild Taste	15000	10	6	13500	250	False	250

◀		▶
---	--	---