

CHAPTER 1

S2

LIST, QUOTES
NESTED ELEMENTS



OBJECTIVES FOR TODAY



- ✓ Lists
- ✓ Line breaks
- ✓ Quotes
- ✓ Nested elements.





5 MIN




CLASS

**Let's see your work on
Google Classroom...**



5MIN



CLASS

WHAT IS MISSING ?

```
<!DOCTYPE html>
<html>
  <head>
    <title>My title<title>
  </head>
  <body>
    This is my body
</html>
```



5MIN



CLASS

WHAT IS MISSING ?

```
<!DOCTYPE html>
<html>
  <head>
    <title>My title</title>
  </head>
  <body>
    <p>This is my body</p>
  </body>
</html>
```



30 MIN



2

Search on the internet how to make in html

- List (ordered and unordered)
- Line break
- Quote

On which website are you looking for information ?

My favorite drinks:

- Juice
- Tea
- Milk

Here is a
break line

And my favorite colors:

1. Red
2. Pink
3. Blue

And here is «a quote»



5 MIN



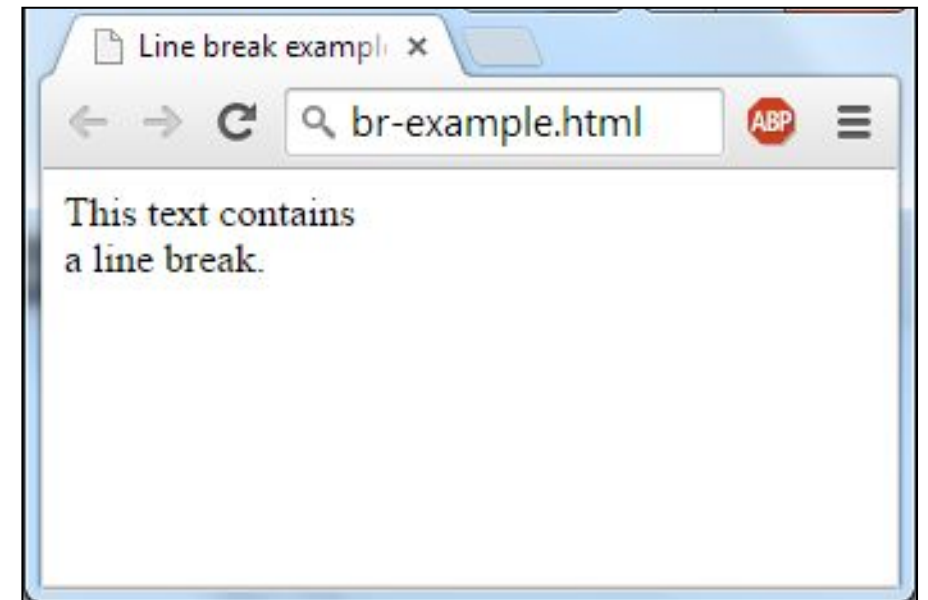
CLASS

Break line

The `
` tag inserts a single line break.

Note : The break line has no end tag.

This text contains`
`a line break





5 MIN



CLASS

Unordered List

```
<ul>
  <li>Coffee</li>
  <li>Tea</li>
  <li>Milk</li>
</ul>
```

- Coffee
- Tea
- Milk

Ordered List

```
<ol>
  <li>Coffee</li>
  <li>Tea</li>
  <li>Milk</li>
</ol>
```

1. Coffee
2. Tea
3. Milk



5 MIN



CLASS

Ordered List Type

```
<ol type=" " >  
  <li>Coffee</li>  
  <li>Tea</li>  
  <li>Milk</li>  
</ol>
```

Default

1

1. Coffee
2. Tea
3. Milk

A

A. Coffee
B. Tea
C. Milk

a

a. Coffee
b. Tea
c. Milk

I

I. Coffee
II. Tea
III. Milk

i

i. Coffee
ii. Tea
iii. Milk



5 MIN



CLASS

Unordered List Type

```
<ul style="list-style-type:         ;">  
  <li>Coffee</li>  
  <li>Tea</li>  
  <li>Milk</li>  
</ul>
```

Default

disc

- Coffee
- Tea
- Milk

circle

- Coffee
- Tea
- Milk

square

- Coffee
- Tea
- Milk

none

Coffee
Tea
Milk



10MIN



1

Write an HTML page with :

- Your 5 favorite animals (*unordered*)
- Your 5 favorite foods (*ordered*)



30MIN



1

Write an HTML page with :

Exercise 1 – OL + UL

I. Cambodia Food

- សម្លរកក្ខិរ
- ស្លាជ្រកមាន់
- ក្តាមប្រៃ

II. French Food

- Pizza
- សាច់គោអាំង
- Humbergur

III. Chines Food

- គុយទាវ
- ជ្រូកខ្ចី
- ទាអាំង

Exercise 2 – Only UL

01. Rady Y
02. Ronan
03. Mengheang
04. Sim
05. Yon
06. Lavy



5 MIN



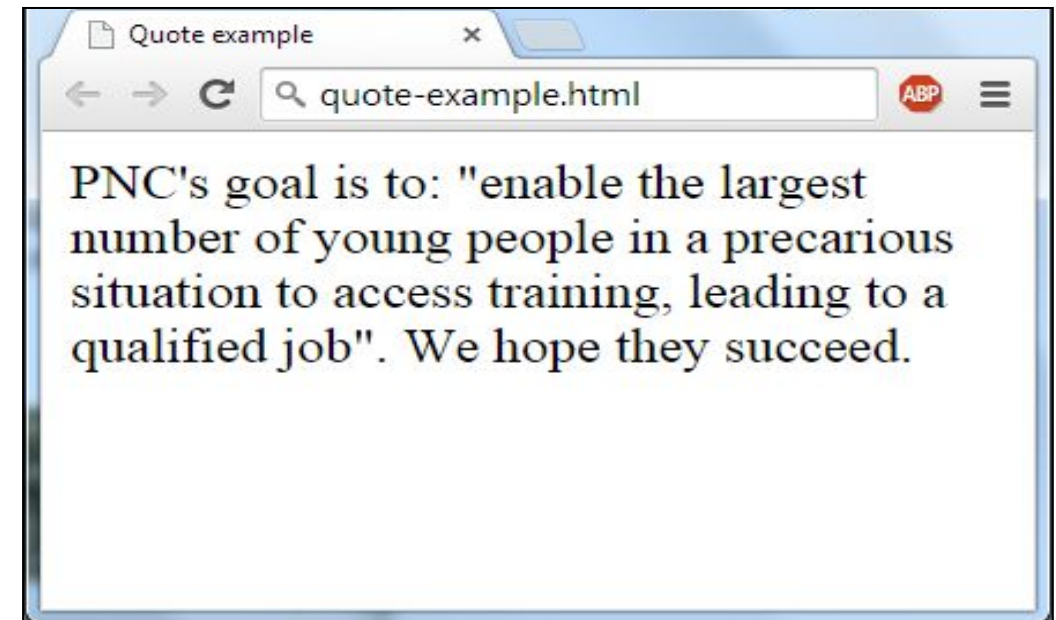
CLASS

Quote tag

The `<q>` tag defines a short **quotation**.

Note : `<q>` is an **inline** element because it can be put inside a line of text without affecting it

```
<p>PNC's goal is to: <q> enable  
the largest number of young  
people in a precarious situation  
to access training, leading to a  
qualified job </q>. We hope they  
succeed.</p>
```



Nested elements





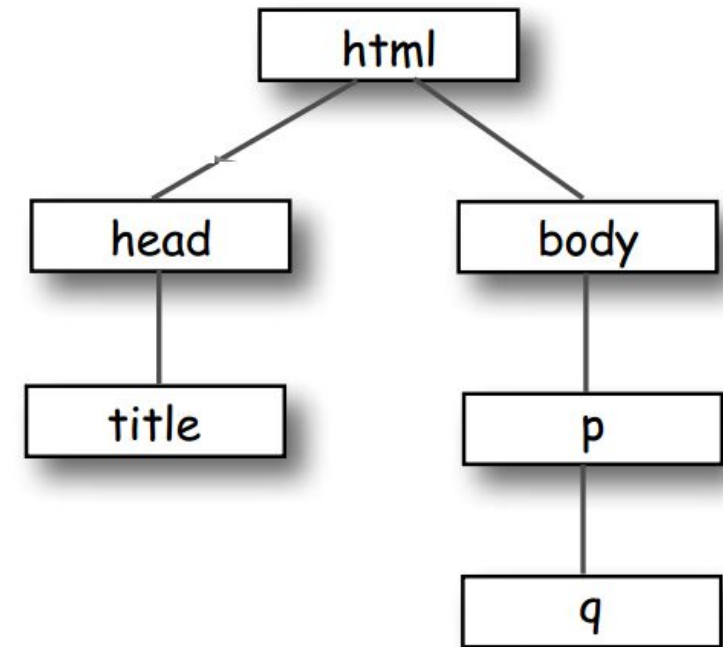
5 MIN



CLASS

Draw a picture of nested elements !

```
<html>
  <head>
    <title>Musings</title>
  </head>
  <body>
    <p>
      To quote Buckaroo,
      <q>The only reason
      for time is so
      that everything
      doesn't happen
      at once.</q>
    </p>
  </body>
</html>
```





10MIN



1

Draw a picture of nested elements !

```
<!DOCTYPE html>
<html lang="en">
<head>
  <title>Document</title>
</head>
<body>
  <p>Learning web design <i>is easy</i> and <span>funny</span></p>
  <h1>Welcome to new page</h1>
  <div>
    <div>
      <p>Hello world</p>
    </div>
    <div>
      <h2>Yes</h2>
    </div>
  </div>
</body>
</html>
```




20 MIN



2

Nested element

Look at the file: nested-elements-errors

Some elements are not well nested : **fix errors !**

Draw a picture of the nested elements on paper



After class

1. Complete the **handout** I give you now.

2. Do the required **homework**

3. Send your homework to **Google Classroom**