



Formação Power BI Analyst

Desafio de Projeto da DIO

Report de Vendas

Selecione a data

01/09/2013



01/12/2014



118,73 Mi

Total de Vendas

1 Mi

Unidades Vendidas

101,83 Mi

Soma de COGS

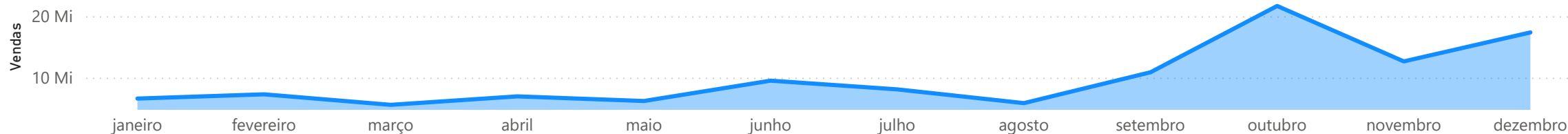
9,21 Mi

Soma de Descontos

16,89 Mi

Lucro

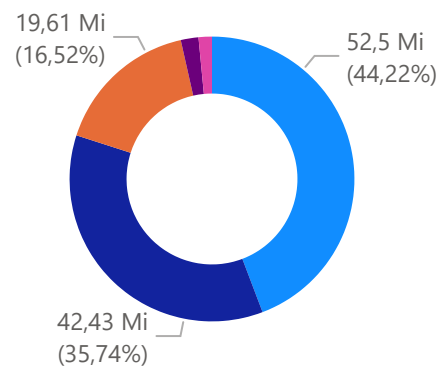
Soma de Vendas por Mês



Vendas X Segmento

Bar Chart

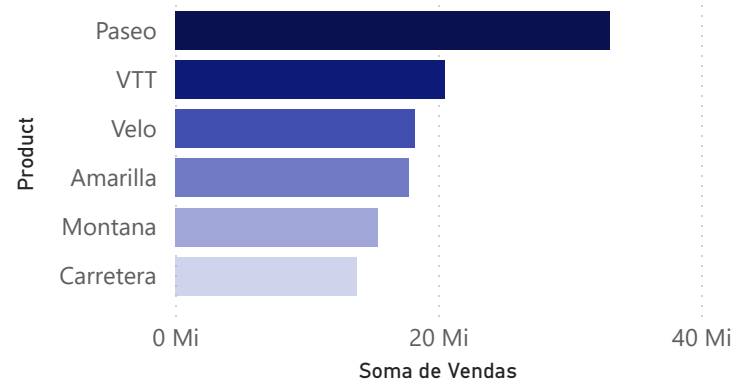
Donut...



Segment

- Government
- Small Business
- Enterprise
- Midmarket
- Channel Partners

Vendas X Produto



Vendas X País

Treemap...

Map Chart





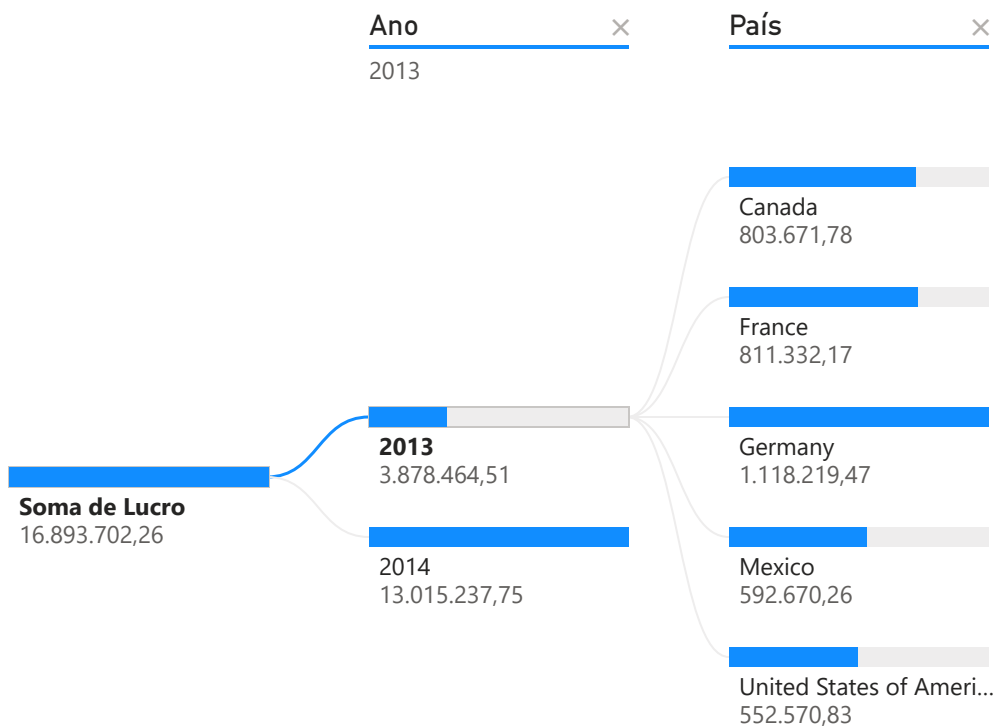
Formação Power BI Analyst

Desafio de Projeto da DIO

Report de Lucro Detalhado

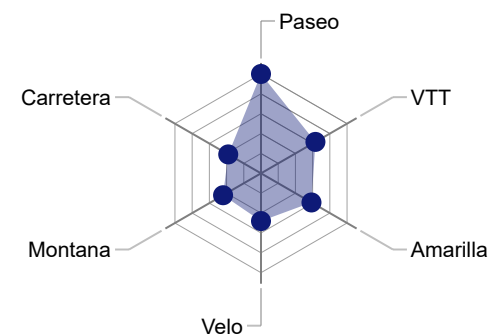
2013

2014

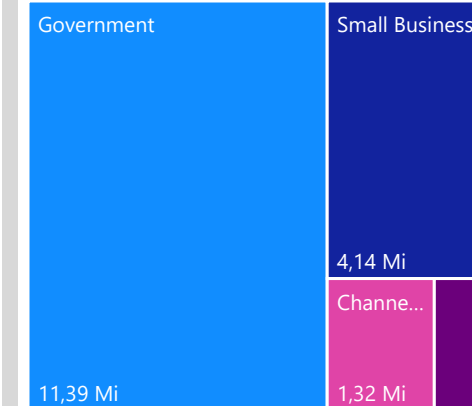


Lucro X Produto

● Lucro



Lucro X Segmento



Lucro X Trimestre

● Aumentar ● Diminuir ● Total

