

# Crypto Price Prediction App

Select dataset for prediction

BNB

Years of prediction:

3

-

+

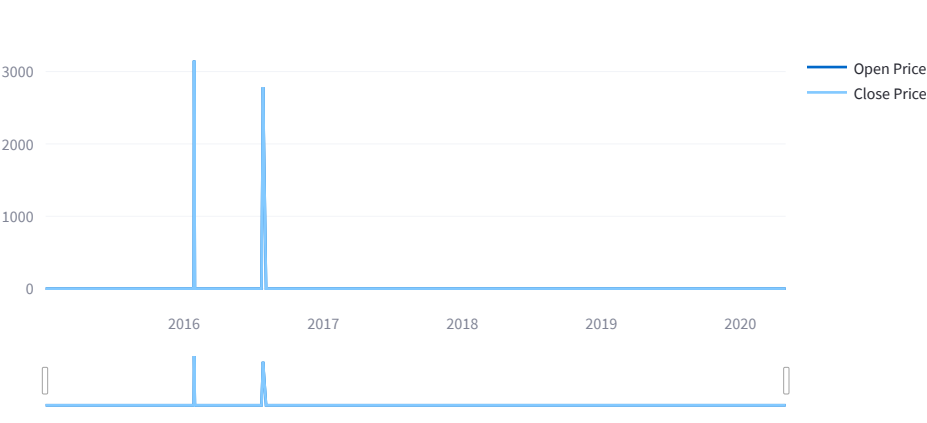
Start Date

2015/01/16

## Raw data

	Date	Open	High	Low	Close	Adj Close	Volume
717	2020-04-22 00:00:00	0.825	0.825	0.82	0.825	0.825	0
718	2020-04-24 00:00:00	0.83	0.835	0.83	0.835	0.835	0
719	2020-04-27 00:00:00	0.825	0.83	0.825	0.83	0.83	0
720	2020-04-28 00:00:00	0.83	0.83	0.83	0.83	0.83	0
721	2020-04-29 00:00:00	0.835	0.835	0.83	0.835	0.835	0

## Time Series Data

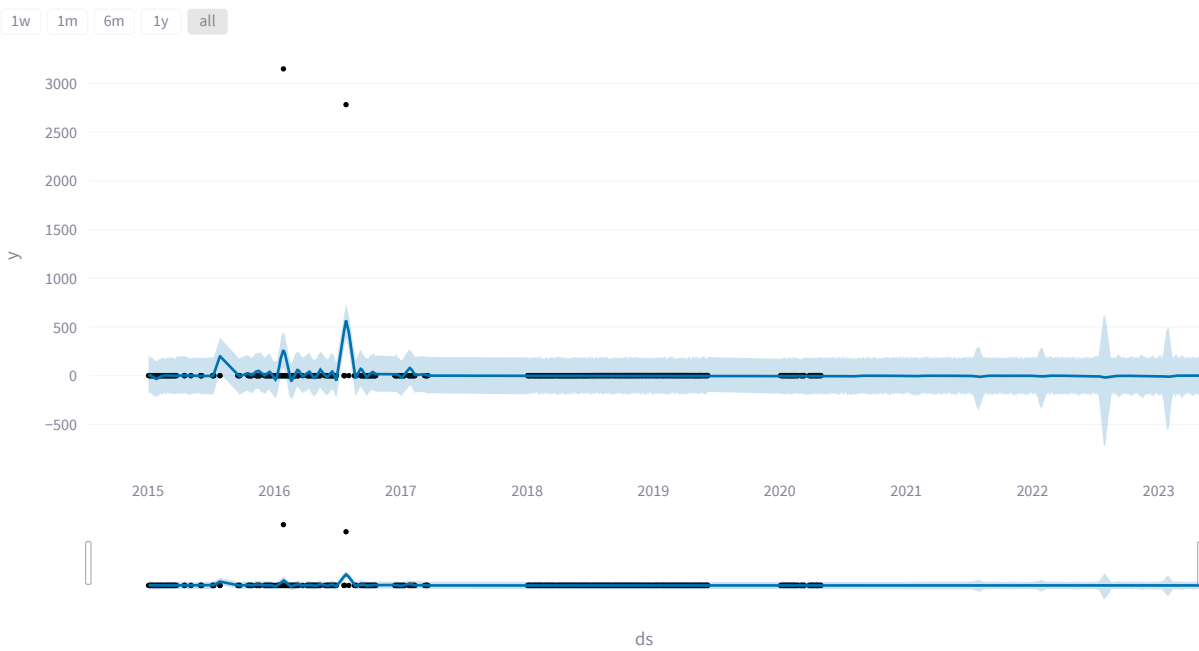


Predict

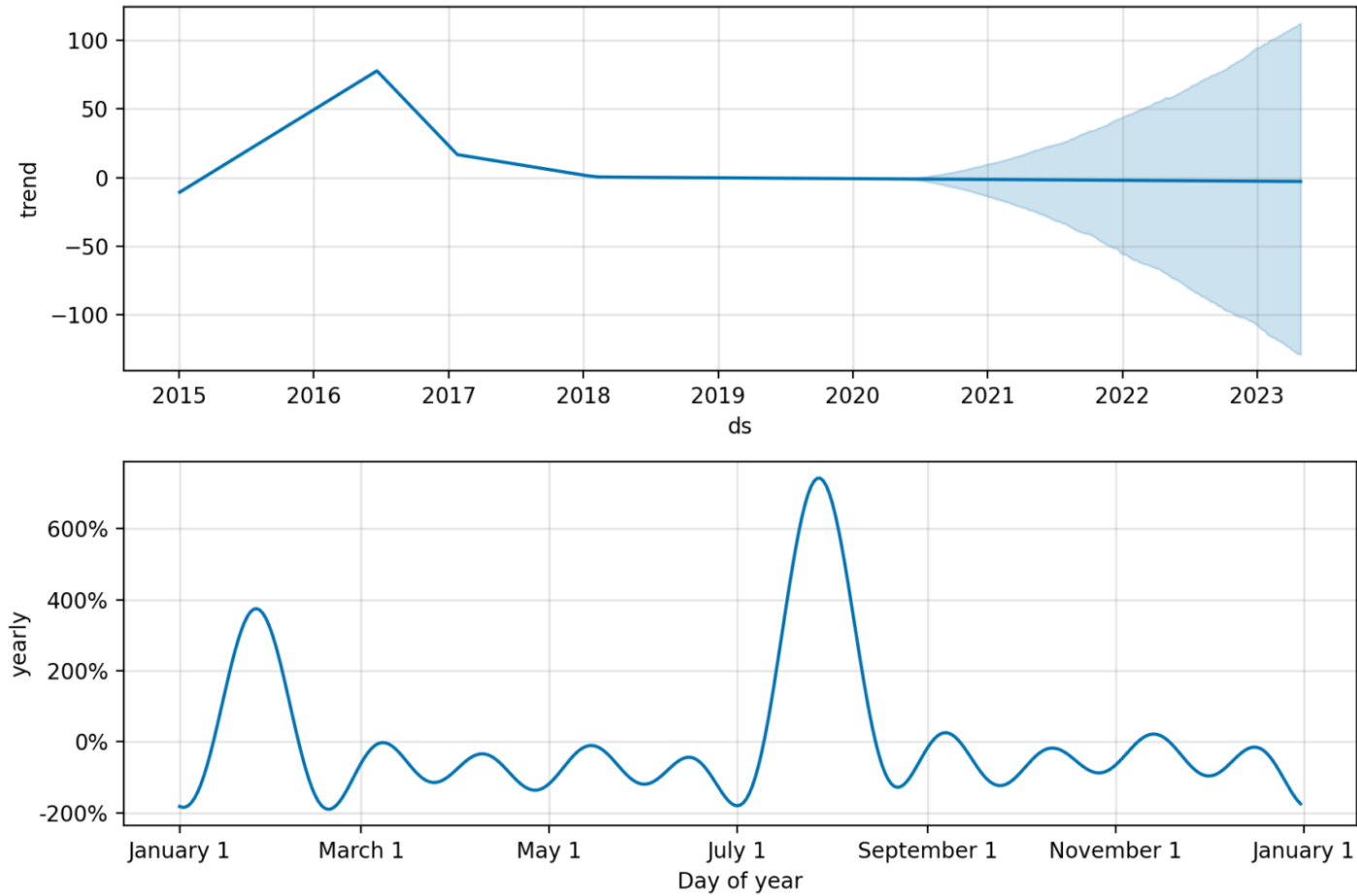
## Forecast Data

	ds	trend	yhat_lower	yhat_upper	trend_lower	trend_upper	multiplicative_terms	multiplicative_terms_lower	multiplicative_terms_upper
1,812	2023-04-25 00:00:00	-2.7601	-206.5763	189.9934	-128.3928	111.7716	-1.3358	-1.3358	-1.33
1,813	2023-04-26 00:00:00	-2.7618	-184.161	198.0395	-128.4586	111.7522	-1.3606	-1.3606	-1.36
1,814	2023-04-27 00:00:00	-2.7635	-201.886	191.4337	-128.5244	111.7863	-1.3679	-1.3679	-1.36
1,815	2023-04-28 00:00:00	-2.7652	-186.0757	187.1865	-128.5902	112.0225	-1.3571	-1.3571	-1.35
1,816	2023-04-29 00:00:00	-2.7669	-177.5078	198.5159	-128.656	112.2484	-1.3283	-1.3283	-1.32

Forecast Chart



Forecast Components



Prediction generated successfully!