



**INDIAN
PREMIER
LEAGUE**

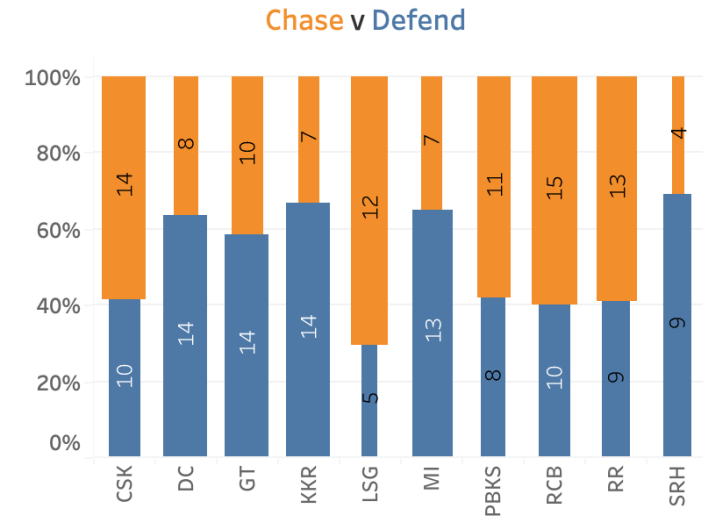
यत्र प्रतिभा अवसर प्राप्नोति

Analysis - IPL (2020-2024)
Potential Top Teams & XI
Based on IPL & T20I

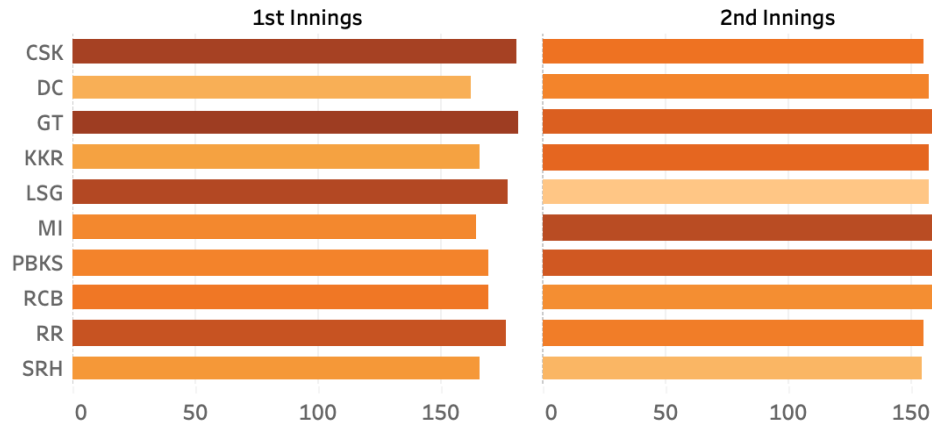
Presented By
Milan Gabriel Macwan

IPL - Teams (2020-2023)

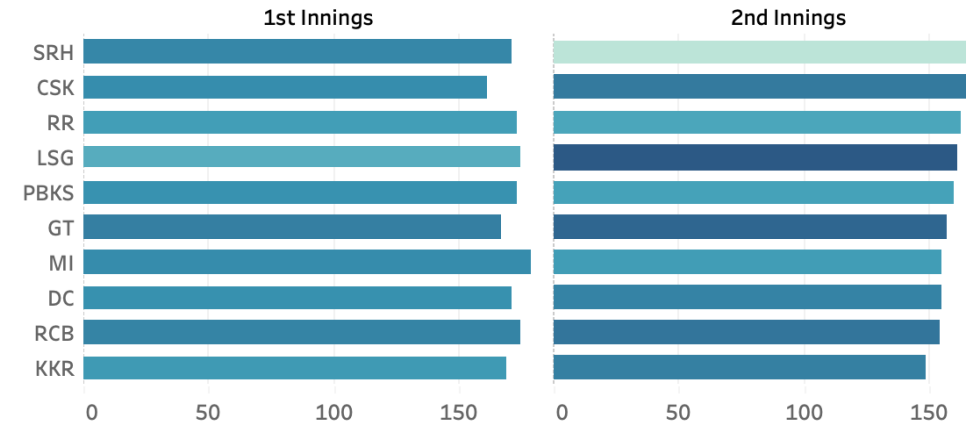
	CSK	DC	GT	KKR	LSG	MI	PBKS	RCB	RR	SRH
CSK		4	1	4	1	4	1	4	1	4
DC	2		1	4		3	5	1	2	4
GT	4	2		2	4	2	2	2	4	2
KKR	2	2	1			3	3	4	2	4
LSG	1	3		3		3	2	1	1	3
MI	2	2	2	2	1		2	1	4	4
PBKS	4	1	1	2	1	3		3	2	2
RCB	1	4	1	2	3	4	2		5	3
RR	4	3	1	3	2	1	3	2		3
SRH	1	1	1	2		1	3	2	2	



Runs Scored




Runs Conceded




Batsman (2020-2023)

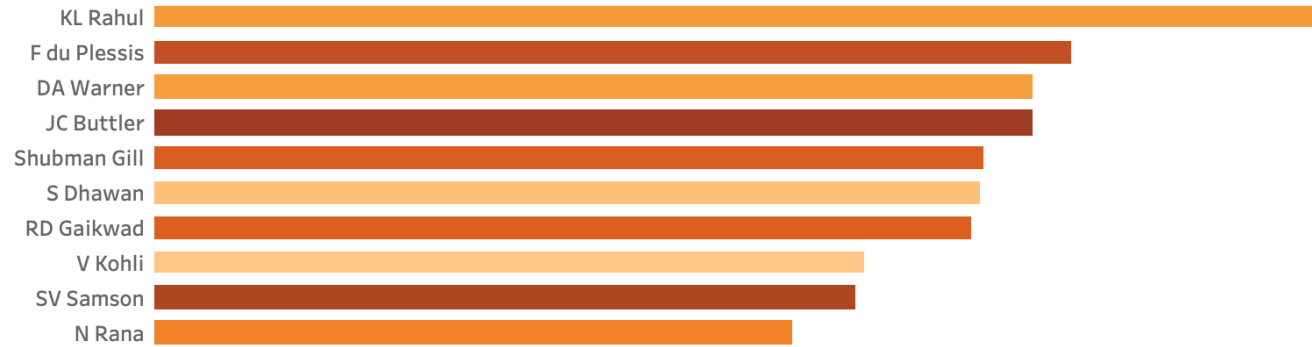
Top Runs



Top Boundry % (Balls Faced > 350)



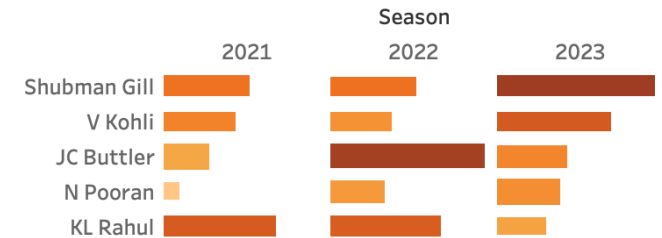
Bat AVG (Min 180 Balls)



Strike Rate (Min 180 Balls)




ORANGE CAP - 4S

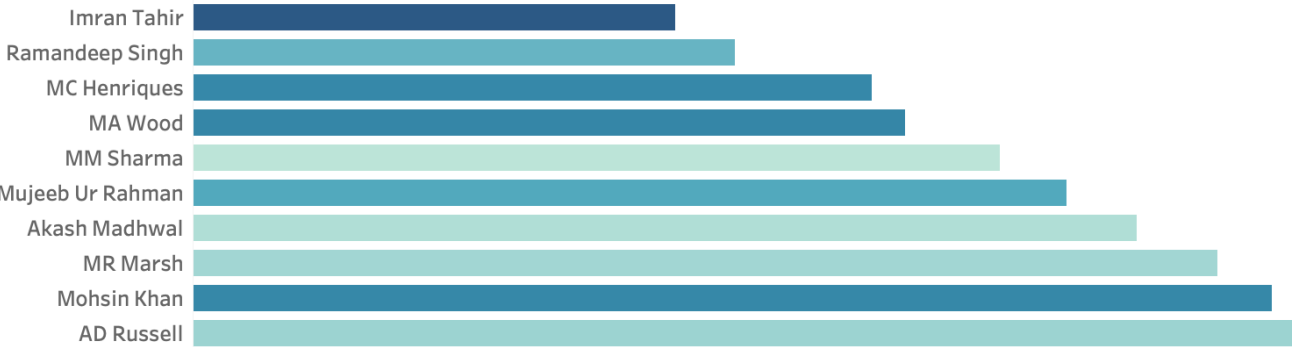


Bowlers (2020-2023)

Top 10 Wicket Takers



Top Bowling AVG



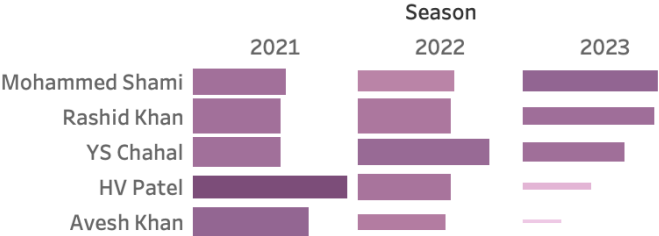
Dot Ball % (Ball per Season > 120)



Top 10 Economical Bowler




PURPLE CAP - 4S




All Rounder (2020-2023)

Batting



Bowling



R Ashwin(Bowling All - Rounder)



RA Jadeja (Bowling All - Rounder)



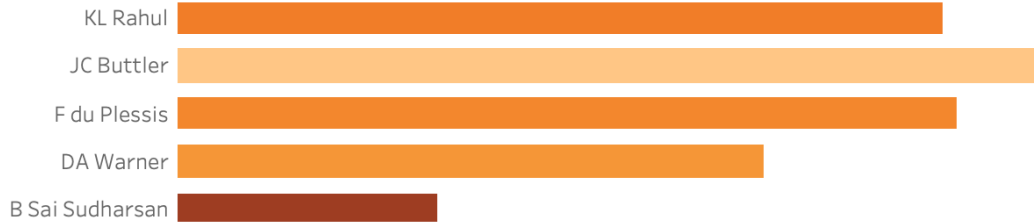
AR Patel(Bowling All - Rounder)

Potential Stars - IPL 2024

Individual Specialists

Batsman

Potential Orange Cap




Bowler

Potential Purple Cap



Top Boundry % (Balls Faced > 350)




Dot Ball % (Ball per Season > 120)



All Rounders

Batting

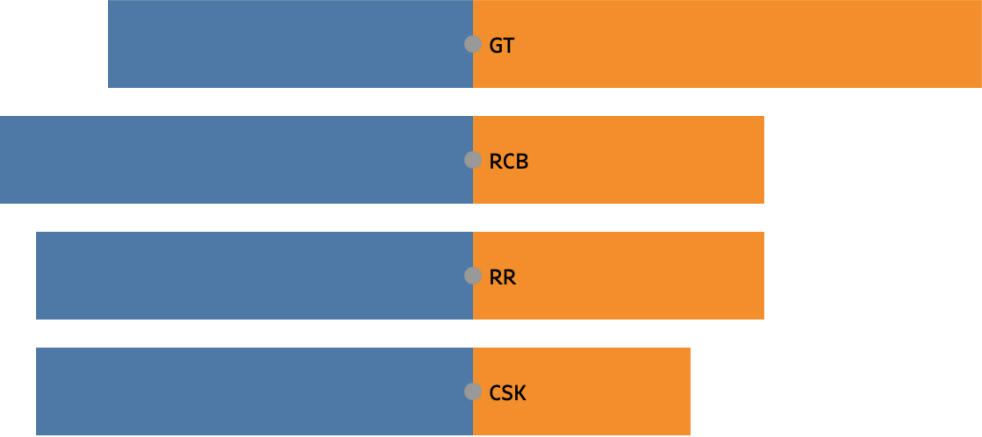


Bowling

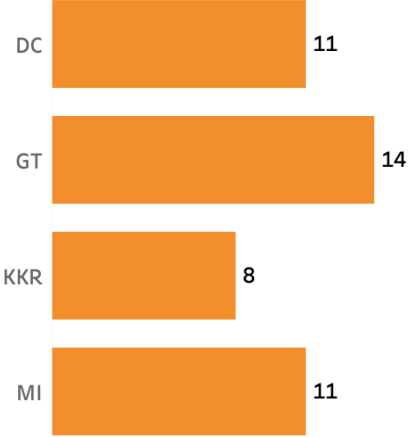


Top 4 Potential Teams - IPL 2024 (India)

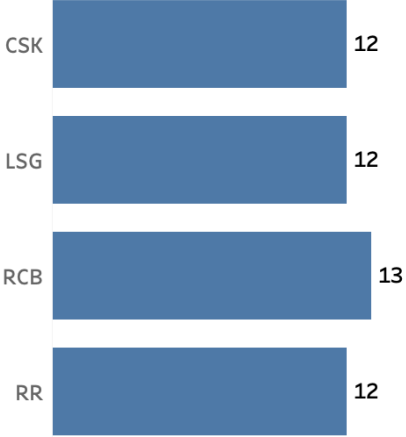
Total Matches Won



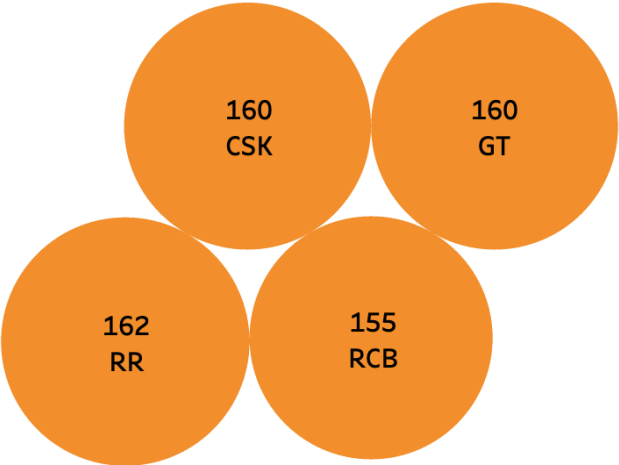
Matches Won Chasing



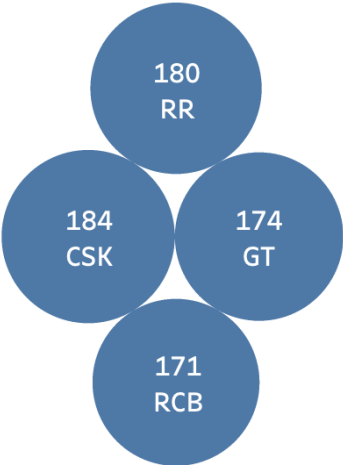
Matches Won Defending



Avg Runs Chased



AVG Runs Defended



Best Playing XI

Top Order Batsman



V Kohli(C)



Shibhman Gill



SA Yadav

Middle Order



H Klaasen (F)(WK)



Dhruv Jurel (WK)



C Green(F)

Pace Bowling



JJ Bumrah(VC)

Finisher & Spin Bowling



DA Miller(F)



Rashid Khan(F)



R Ashwin



B Kumar



Runs Scored

Ball Faced	127.0
Bat SR	145%
Boundry %	62%
Runs Scored	242

RUNS CONCEDEED

Dot Ball%	42.43%
Bowl SR	21.11
Runs Concead	142
Wickets	5

Best Playing XI									
Batting First					Bowling First				
1st Innings									
Runs Scored					Runs Conceeded				
Ball Faced	Bat SR	Boundry %	Runs Scored	Dot Ball%	Bowl SR	Runs Conceed	Wickets		
120.0	146%	61%	224	42.41%	20.63	147	6		
Player	Ball Faced	Runs Scored	Bat SR	Boundry %		Dot Ball%	Bowl SR	Runs Conceed	Wickets
V Kohli (C)	27.00	38	124%	52%	C Green (F)	41.18%	27.63	39	1
Shubman Gill	25.00	38	147%	59%	Rashid Khan (F)	36.76%	18.89	26	1
SA Yadav	21.00	43	167%	70%	R Ashwin	37.67%	34.35	28	1
H Klaasen (F)(WK)	14.00	28	152%	59%	JJ Bumrah	51.00%	14.76	25	2
Dhruv Jurel (WK)	7.00	19	163%	60%	B Kumar	47.59%	20.71	29	1
C Green (F)	11.00	21	164%	67%					
DA Miller (F)	15.00	37	144%	56%					
2nd Innings									
Runs Conceeded					Runs Scored				
Dot Ball%	Bowl SR	Runs Conceed	Wickets		Bat SR	Boundry %	Runs Scored		
42.45%	21.60	137	5		143%	63%	261		
	Dot Ball%	Bowl SR	Runs Conceed	Wickets	Player	Ball Faced	Runs Scored	Bat SR	Boundry %
					V Kohli (C)	24.00	39	134%	58%
					Shubman Gill	25.00	33	128%	60%
					SA Yadav	21.00	37	156%	69%
					H Klaasen (F)(WK)	16.00	31	159%	65%
					Dhruv Jurel (WK)	9.00	31	164%	67%
					C Green (F)	18.00	44	158%	70%
					DA Miller (F)	18.00	46	139%	58%