

Credit card Transaction Report

week_start_date

All

Gold

743.60M

Silver

743.56M

Blue

742.60M

Platinum

729.88M

Total Revenue

57M

Interest Sum

7.98M

Total Transaction

46M

Total Transaction
Count

667K

Q4

806.45M

Q3

734.04M

Q2

715.38M

Q1

710.63M

F

742.66M

M

742.51M

Low

742.84M

Medium

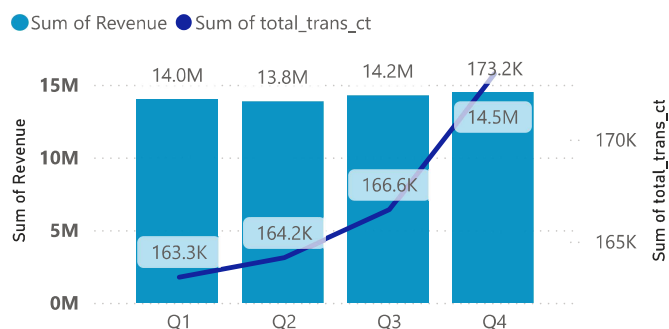
742.80M

High

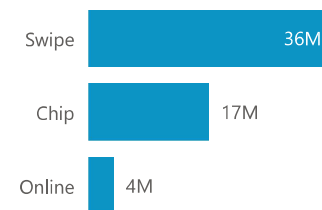
742.06M

card_category	Sum of Revenue	Sum of total_trans_amt	Sum of interest_earned
Blue	47188612	37840749	66,14,172.62
Gold	2533682	2091362	3,84,755.16
Platinum	1135608	953314	1,61,629.05
Silver	5659109	4647596	8,21,922.98
Total	56517011	45533021	79,82,479.81

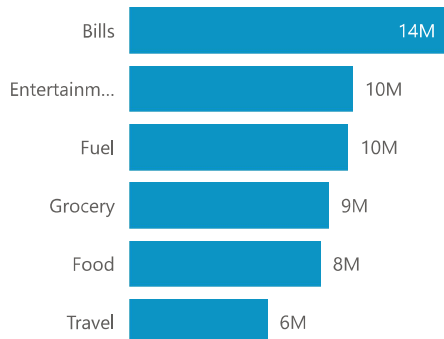
QTR Revenue and Total trans count



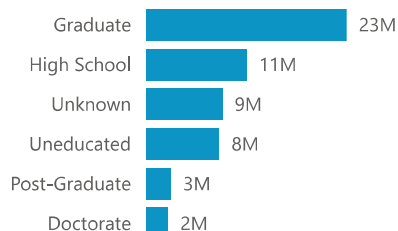
Revenue by Use Chip



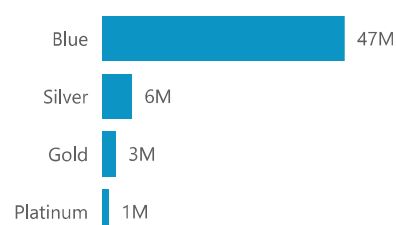
Revenue by Expenditure Type



Revenue by Education Level



Revenue by Card Type



Revenue by Customer Job

