



Chocolate Sales Dashboard

Total Sales

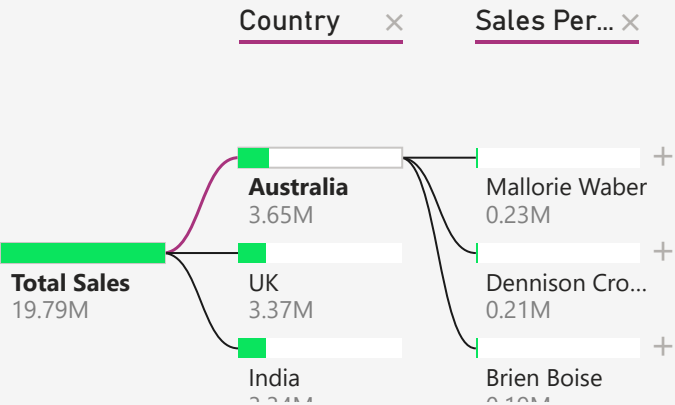
19.79M

YoY Growth

54.30%

Average Sales

6.03K



Year

All

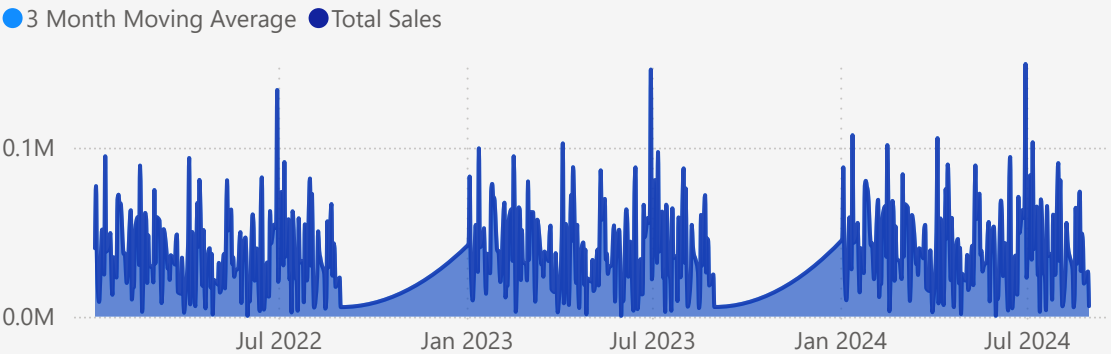
Product

All

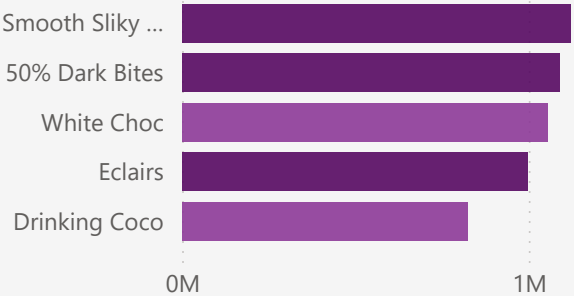
Country

All

Sales Trend & 3-Month Moving Average



Top 5 Products by Sales



Product	Total Sales	YoY Sales Growth %	Country	Top 5 Product Flag	Sales Person
50% Dark Bites	14749.97	54.78%	Australia	Yes	Andria Kimptor
50% Dark Bites	2189.79	53.65%	Australia	No	Beverie Moffet
50% Dark Bites	1655.82	57.42%	Australia	No	Curtice Advani
50% Dark Bites	22280.17	51.97%	Australia	Yes	Dennison Cross
50% Dark Bites	2700.00	51.35%	Australia	No	Dennison Cross
Total	19791571.86	54.30%		Yes	

Top Performer Sales up by 54.3%

Best Sales Person Name *Ches Bonnell*