

Cucumber Report

May 3, 2022, 2:18:19 AM

Start : May 03, 2:08:30.983 AM

End : May 03, 2:18:05.726 AM

Duration : 9 m 34.743 s

Features

Scenarios

Steps

PASSED - 1

FAILED - 4

SKIPPED - 0

PASSED - 5

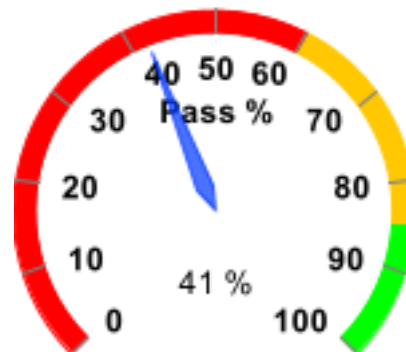
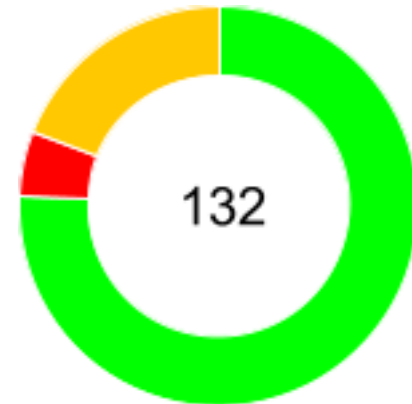
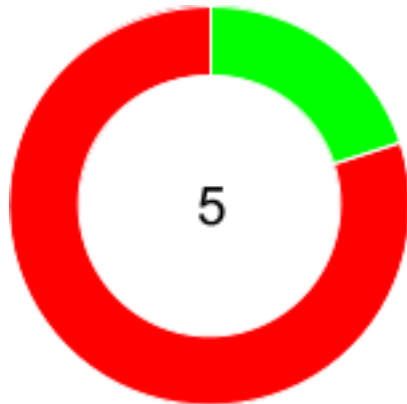
FAILED - 7

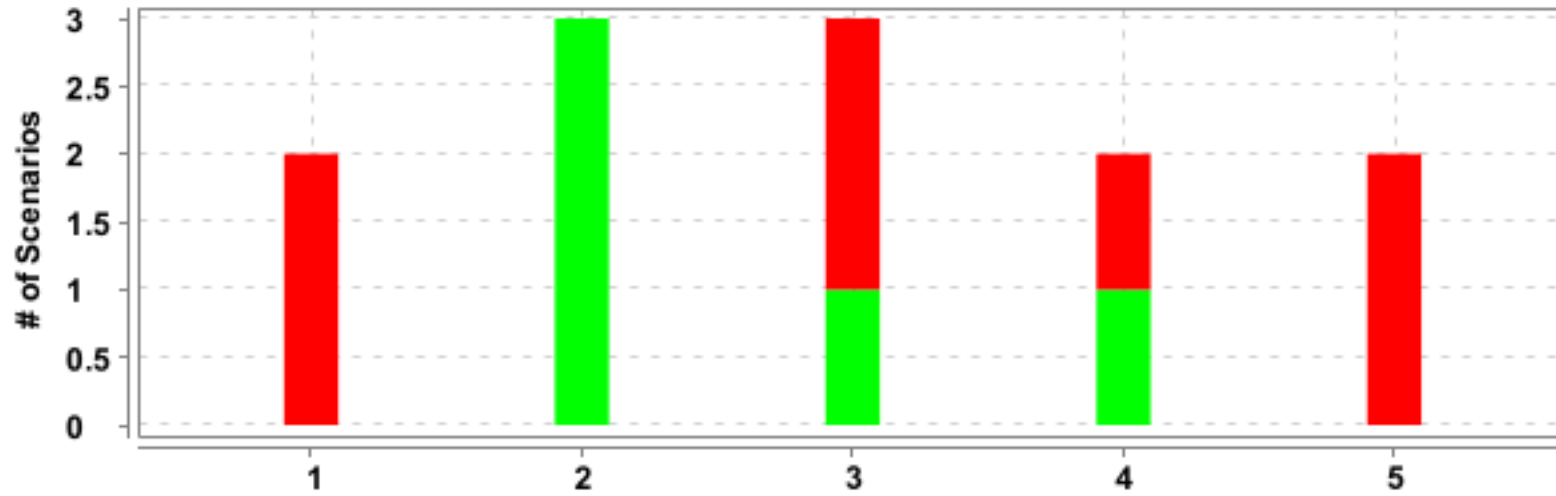
SKIPPED - 0

PASSED - 100

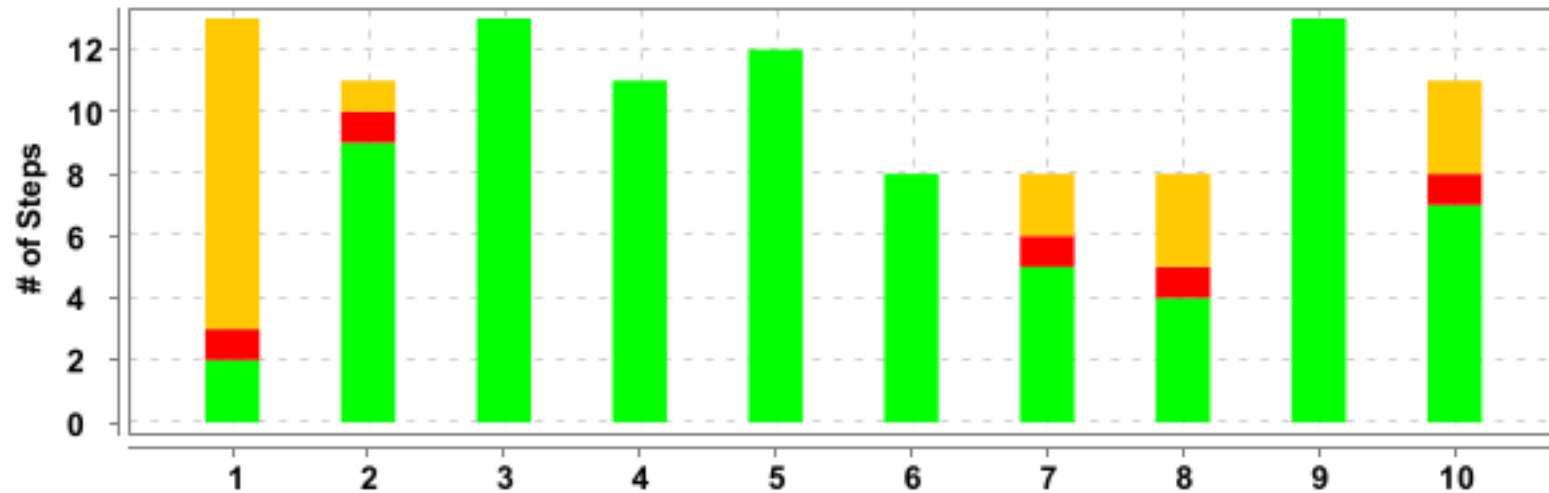
FAILED - 7

SKIPPED - 25

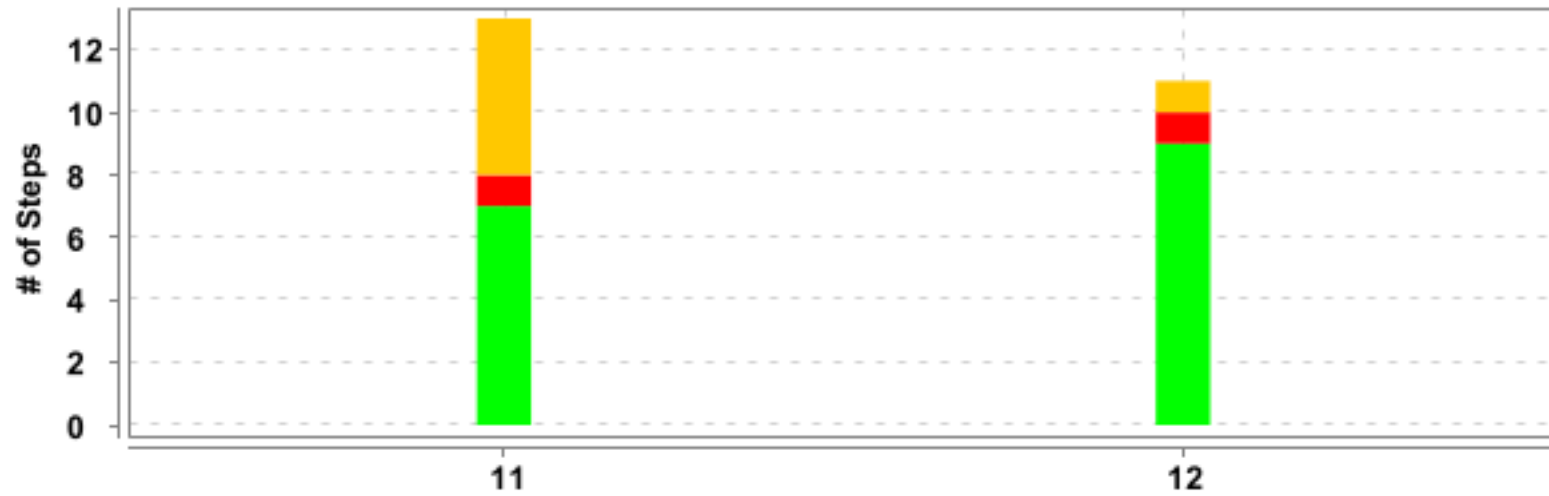




#	Feature Name	T	P	F	S	Duration
1	<u>Categories</u>	2	0	2	0	1 m 13.090 s
2	<u>Customers</u>	3	3	0	0	2 m 5.010 s
3	<u>Login</u>	3	1	2	0	1 m 46.954 s
4	<u>Manufacturers</u>	2	1	1	0	2 m 11.886 s
5	<u>Products</u>	2	0	2	0	2 m 17.621 s





#	Feature Name	Scenario Name	T	P	F	S	Duration
1	<u>Categories</u>	<u>Add a New Category</u>	13	2	1	10	38.866 s
2	<u>Categories</u>	<u>Search Category by Name</u>	11	9	1	1	34.168 s
3	<u>Customers</u>	<u>Add a New Customer</u>	13	13	0	0	46.448 s
4	<u>Customers</u>	<u>Search Customer by EmailID</u>	11	11	0	0	30.240 s
5	<u>Customers</u>	<u>Search Customer by Name</u>	12	12	0	0	48.180 s
6	<u>Login</u>	<u>Successfull Login with Valid credentials</u>	8	8	0	0	53.208 s
7	<u>Login</u>	<u>Login Data Driven</u>	8	5	1	2	42.156 s
8	<u>Login</u>	<u>Login Data Driven</u>	8	4	1	3	11.499 s
9	<u>Manufacturers</u>	<u>Add a New Manufacturer</u>	13	13	0	0	34.582 s
10	<u>Manufacturers</u>	<u>Search Manufacturer by Name</u>	11	7	1	3	1 m 37.284 s

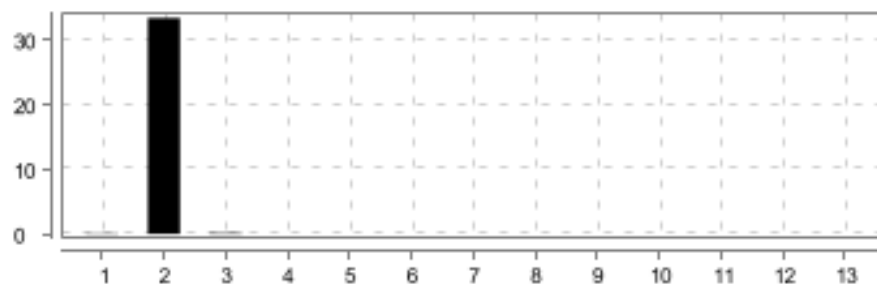
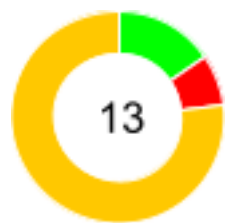


#	Feature Name	Scenario Name	T	P	F	S	Duration
11	<u>Products</u>	<u>Add a New Product</u>	13	7	1	5	1 m 59.318 s
12	<u>Products</u>	<u>Search Product by Name</u>	11	9	1	1	18.278 s

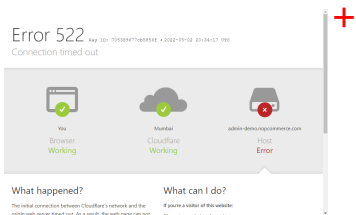
(F)- Categories

FAILED	DURATION - 1 m 13.090 s	Scenarios		Steps	
/ 2:08:30.983 AM // 2:09:44.073 AM /		Total - 2		Total - 24	
		Pass - 0		Pass - 11	
		Fail - 2		Fail - 2	
		Skip - 0		Skip - 11	

(S)- Add a New Category

<div>FAILED</div> <div>DURATION - 38.866 s</div>		<div></div>	<div>Steps</div> <div>Total - 13</div> <div>Pass - 2</div> <div>Fail - 1</div> <div>Skip - 10</div>	<div></div>
<div>/ 2:08:30.993 AM // 2:09:09.859 AM /</div>				
<div>Categories</div>				

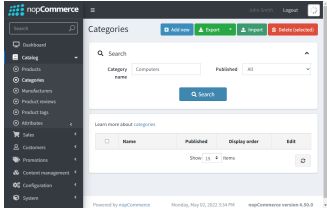
#	Step / Hook Details	Status	Duration
1	Given User launch chrome browser	PASSED	0.100 s
2	When User opens URL "https://admin-demo.nopcommerce.com/login"	PASSED	33.402 s
3	And User enters Email as "admin@yourstore.com" and Password as "admin"	FAILED	0.180 s
	<p>org.openqa.selenium.NoSuchElementException: no such element: Unable to locate element: {"method":"css selector","selector":"#Email"} (Session info: chrome=100.0.4896.127) For documentation on this error, please visit: https://selenium.dev/exceptions/#no_such_element Build info: version: '4.1.3', revision: '7b1ebf28ef' System info: host: 'DESKTOP-2PSTLR1', ip: '192.168.1.5', os.name: 'Windows 10', os.arch: 'amd64', os.version: '10.0', java.version: '11.0.14' Driver info: org.openqa.selenium.chrome.ChromeDriver Command: [1bf98b70aac0a0b3dd72ff5d3f60dc79, findElement {using=id, value=Email}] Capabilities {acceptInsecureCerts: false, browserName: chrome, browserVersion: 100.0.4896.127, chrome: {chromedriverVersion: 99.0.4844.51 (d537ec02474b5..., userDataDir: C:\WINDOWS\TEMP\scoped_dir1..., goog:chromeOptions: {debuggerAddress: localhost:62688}, javascriptEnabled: true, networkConnectionEnabled: false, pageLoadStrategy: normal, platform: WINDOWS, platformName: WINDOWS, proxy: Proxy(), se:cdp: ws://localhost:62688/devtoo..., se:cdpVersion: 100.0.4896.127, setWindowRect: true, strictFileInteractability: false, timeouts: {implicit: 0, pageLoad: 300000, script: 30000}, unhandledPromptBehavior: dismiss and notify, webauthn:extension:credBlob: true, webauthn:extension:largeBlob: true, webauthn:virtualAuthenticators: true} Session ID: 1bf98b70aac0a0b3dd72ff5d3f60dc79 at java.base/jdk.internal.reflect.NativeConstructorAccessorImpl.newInstance0(Native Method) at java.base/jdk.internal.reflect.NativeConstructorAccessorImpl.newInstance(NativeConstructorAccessorImpl.java:62) at java.base/jdk.internal.reflect.DelegatingConstructorAccessorImpl.newInstance(DelegatingConstructorAccessorImpl.java:45) at java.base/java.lang.reflect.Constructor.newInstance(Constructor.java:490) at org.openqa.selenium.remote.codec.w3c.W3CHttpResponseCodec.createException(W3CHttpResponseCodec.java:200)</p>		

#	Step / Hook Details	Status	Duration
	<pre> at org.openqa.selenium.remote.codec.w3c.W3CHttpResponseCodec.decode(W3CHttpResponseCodec.java:133) at org.openqa.selenium.remote.codec.w3c.W3CHttpResponseCodec.decode(W3CHttpResponseCodec.java:53) at org.openqa.selenium.remote.HttpCommandExecutor.execute(HttpCommandExecutor.java:184) at org.openqa.selenium.remote.service.DriverCommandExecutor.invokeExecute(DriverCommandExecutor.java:167) at org.openqa.selenium.remote.service.DriverCommandExecutor.execute(DriverCommandExecutor.java:142) at org.openqa.selenium.remote.RemoteWebDriver.execute(RemoteWebDriver.java:567) at org.openqa.selenium.remote.ElementLocation\$ElementFinder\$2.findElement(ElementLocation.java:162) at org.openqa.selenium.remote.ElementLocation.findElement(ElementLocation.java:66) at org.openqa.selenium.remote.RemoteWebDriver.findElement(RemoteWebDriver.java:385) at org.openqa.selenium.remote.RemoteWebDriver.findElement(RemoteWebDriver.java:377) at org.openqa.selenium.support.pagefactory.DefaultElementLocator.findElement(DefaultElementLocator.java:70) at org.openqa.selenium.support.pagefactory.internal.LocatingElementHandler.invoke(LocatingElementHandler.java:39) at com.sun.proxy.\$Proxy26.clear(Unknown Source) at com.nopcommerce.pageObjects.LoginPage.setUserName(LoginPage.java:38) at com.nopcommerce.stepDefinitions.Steps.user_enters_email_as_and_password_as(Steps.java:114) at ?.User enters Email as "admin@yourstore.com" and Password as "admin"(file:///C:/Users/Akshay%20More/eclipse-workspace/ demonopcommerceBddCucumber/./features/Categories.feature:6) * Not displayable characters are replaced by '?'. </pre>		
4	And Click on Login	SKIPPED	0.002 s
5	Then User can view Dashboard	SKIPPED	0.000 s
6	When User click on catalog menu	SKIPPED	0.000 s
7	And click on Categories	SKIPPED	0.000 s
8	And Click on Add New button	SKIPPED	0.001 s
9	Then User can view add new Category page	SKIPPED	0.001 s
10	When user enter category info	SKIPPED	0.001 s
11	And Click on Save button	SKIPPED	0.001 s
12	Then User can view category added confirmation message "The new category has been added successfully."	SKIPPED	0.000 s
13	And close browser	SKIPPED	0.000 s
	AFTER - com.nopcommerce.stepDefinitions.Steps.tearDown(io.cucumber.java.Scenario)	PASSED	0.144 s
	Add_a_New_Category		
	 <p>Error 522 Connection timed out</p> <p>What happened? The initial connection between Cloudflare's network and the origin web server timed out. As a result, the web page can not be reached.</p> <p>What can I do? If you're a visitor of this website, please try again later.</p>		


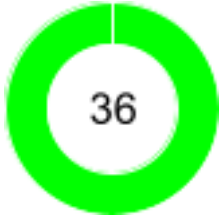
(S)- Search Category by Name

FAILED	DURATION - 34.168 s		Steps Total - 11 Pass - 9 Fail - 1 Skip - 1	
/ 2:09:09.905 AM // 2:09:44.073 AM /				
Categories				

#	Step / Hook Details	Status	Duration
1	Given User launch chrome browser	PASSED	0.006 s
2	When User opens URL "https://admin-demo.nopcommerce.com/login"	PASSED	17.970 s
3	And User enters Email as "admin@yourstore.com" and Password as "admin"	PASSED	0.781 s
4	And Click on Login	PASSED	9.335 s
5	Then User can view Dashboard	PASSED	0.030 s
6	When User click on catalog menu	PASSED	0.156 s
7	And click on Categories	PASSED	2.327 s
8	And Enter Category Name	PASSED	0.158 s
9	When Click on Category Search button	PASSED	0.089 s
10	Then User should found Category Name in the search table	FAILED	0.027 s
	java.lang.AssertionError: expected:<true> but was:<false> at org.junit.Assert.fail(Assert.java:88) at org.junit.Assert.failNotEquals(Assert.java:834) at org.junit.Assert.assertEquals(Assert.java:118) at org.junit.Assert.assertEquals(Assert.java:144) at com.nopcommerce.stepDefinitions.Steps.user_should_found_category_name_in_the_search_table(Steps.java:401) at ?.User should found Category Name in the search table(file:///C:/Users/Akshay%20More/eclipse-workspace/demonopcommerceBddCucumber/./features/Categories.feature:27) * Not displayable characters are replaced by '?'.		
11	And close browser	SKIPPED	0.001 s
	AFTER - com.nopcommerce.stepDefinitions.Steps.tearDown(io.cucumber.java.Scenario)	PASSED	0.307 s
	Search_Category_by_Name		

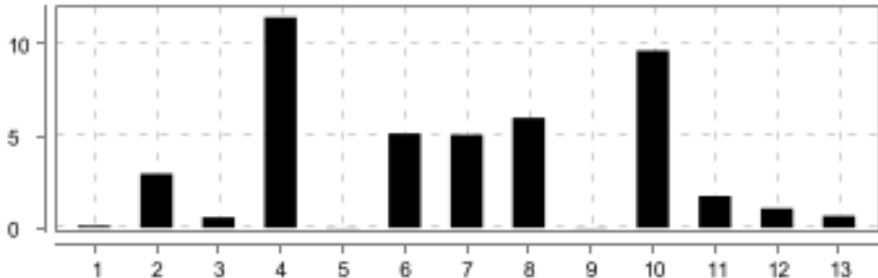
#	Step / Hook Details	Status	Duration
			

(F)- Customers

PASSED	DURATION - 2 m 5.010 s	Scenarios		Steps	
/ 2:09:44.100 AM // 2:11:49.110 AM /		Total - 3		Total - 36	
		Pass - 3		Pass - 36	
		Fail - 0		Fail - 0	
		Skip - 0		Skip - 0	

(S)- Add a New Customer

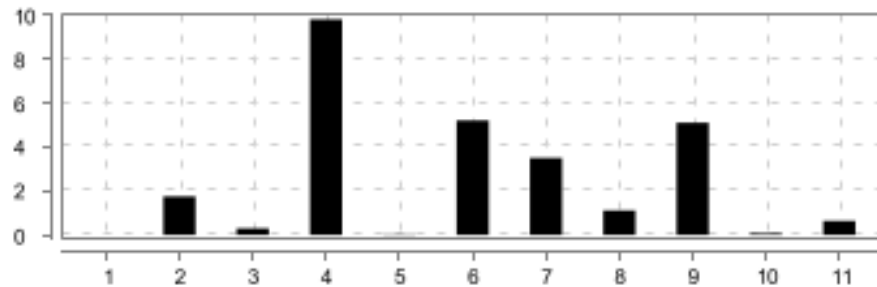

PASSED		DURATION - 46.448 s		<div><div>Steps</div><div>Total - 13</div><div>Pass - 13</div><div>Fail - 0</div><div>Skip - 0</div></div> <div><div>13</div></div>
/ 2:09:44.101 AM // 2:10:30.549 AM /				
Customers				

	
1	0
2	3
3	1
4	11
5	0
6	5
7	5
8	6
9	0
10	10
11	2
12	1
13	1

#	Step / Hook Details	Status	Duration
1	Given User launch chrome browser	PASSED	0.107 s
2	When User opens URL "https://admin-demo.nopcommerce.com/login"	PASSED	2.939 s
3	And User enters Email as "admin@yourstore.com" and Password as "admin"	PASSED	0.566 s
4	And Click on Login	PASSED	11.445 s
5	Then User can view Dashboard	PASSED	0.013 s
6	When User click on customers Menu	PASSED	5.127 s
7	And Click on customers Menu Item	PASSED	5.062 s
8	And Click on Add New button	PASSED	5.986 s

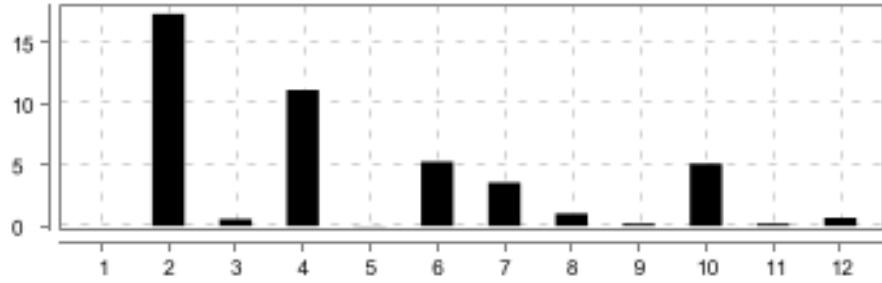

#	Step / Hook Details	Status	Duration
9	Then User can view Add New Customer Page	PASSED	0.026 s
10	When User enter customer Info	PASSED	9.630 s
11	And Click on Save button	PASSED	1.734 s
12	Then User can view confirmation message "The new customer has been added successfully."	PASSED	1.061 s
13	And close browser	PASSED	0.639 s

(S)- Search Customer by EmailID

PASSED		DURATION - 30.240 s			Steps Total - 11 Pass - 11 Fail - 0 Skip - 0	
/ 2:10:30.610 AM // 2:11:00.850 AM /						
Customers						


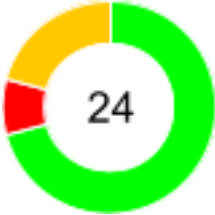
#	Step / Hook Details	Status	Duration
1	Given User launch chrome browser	PASSED	0.002 s
2	When User opens URL "https://admin-demo.nopcommerce.com/login"	PASSED	1.748 s
3	And User enters Email as "admin@yourstore.com" and Password as "admin"	PASSED	0.305 s
4	And Click on Login	PASSED	9.799 s
5	Then User can view Dashboard	PASSED	0.027 s
6	When User click on customers Menu	PASSED	5.202 s
7	And Click on customers Menu Item	PASSED	3.508 s
8	And Enter Customer Email	PASSED	1.114 s
9	When Click on Search button	PASSED	5.100 s
10	Then User should found Email in the search table	PASSED	0.078 s
11	And close browser	PASSED	0.638 s

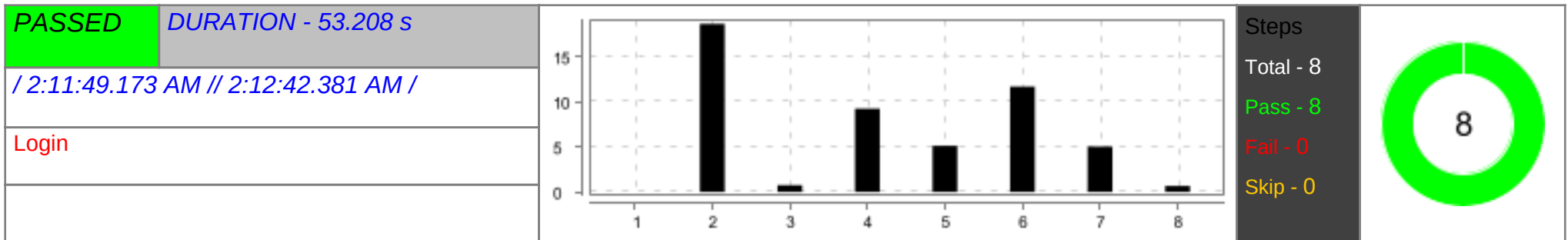
(S)- Search Customer by Name

<div>PASSED</div>	<div>DURATION - 48.180 s</div>	<div></div>	<div>Steps</div> <div>Total - 12</div> <div>Pass - 12</div> <div>Fail - 0</div> <div>Skip - 0</div>	<div></div>
<div>/ 2:11:00.930 AM // 2:11:49.110 AM /</div>				
<div>Customers</div>				

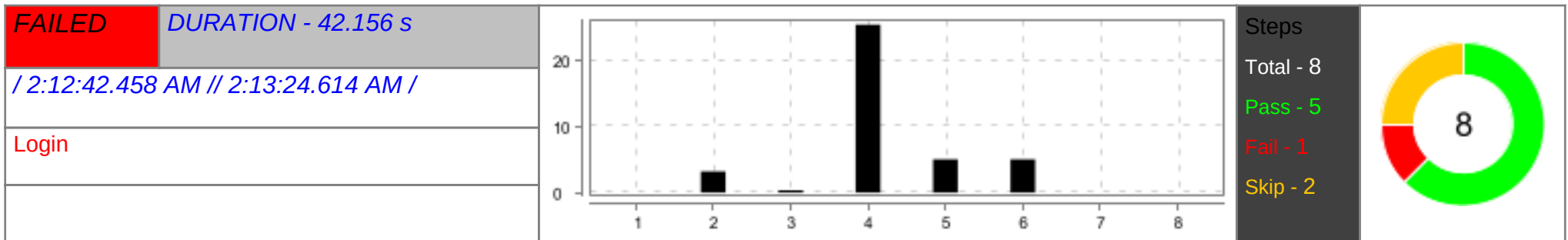
#	Step / Hook Details	Status	Duration
1	Given User launch chrome browser	PASSED	0.001 s
2	When User opens URL "https://admin-demo.nopcommerce.com/login"	PASSED	17.349 s
3	And User enters Email as "admin@yourstore.com" and Password as "admin"	PASSED	0.565 s
4	And Click on Login	PASSED	11.145 s
5	Then User can view Dashboard	PASSED	0.042 s
6	When User click on customers Menu	PASSED	5.252 s
7	And Click on customers Menu Item	PASSED	3.564 s
8	And Enter Customer FirstName	PASSED	1.005 s
9	And Enter Customer LastName	PASSED	0.194 s
10	When Click on Search button	PASSED	5.098 s
11	Then User should found Name in the search table	PASSED	0.200 s
12	And close browser	PASSED	0.670 s

(F)- Login

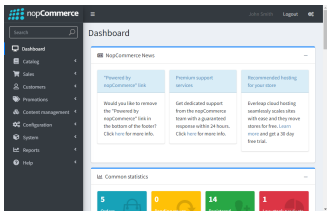
<div>FAILED</div> <div>DURATION - 1 m 46.954 s</div>		<div>Scenarios</div> <div>Total - 3</div> <div>Pass - 1</div> <div>Fail - 2</div> <div>Skip - 0</div>	<div></div>	<div>Steps</div> <div>Total - 24</div> <div>Pass - 17</div> <div>Fail - 2</div> <div>Skip - 5</div>	<div></div>
/ 2:11:49.173 AM // 2:13:36.127 AM /					

(S)- Successfull Login with Valid credentials

#	Step / Hook Details	Status	Duration
1	Given User launch chrome browser	PASSED	0.001 s
2	When User opens URL "https://admin-demo.nopcommerce.com/login"	PASSED	18.658 s
3	And User enters Email as "admin@yourstore.com" and Password as "admin"	PASSED	0.753 s
4	And Click on Login	PASSED	9.242 s
5	Then page title should be "Dashboard / nopCommerce administration"	PASSED	5.130 s
6	When User click on Logout link	PASSED	11.709 s
7	Then page title should be "Your store. Login"	PASSED	5.053 s
8	And close browser	PASSED	0.678 s

(S)- Login Data Driven

#	Step / Hook Details	Status	Duration
1	Given User launch chrome browser	PASSED	0.003 s
2	When User opens URL "https://admin-demo.nopcommerce.com/login"	PASSED	3.220 s
3	And User enters Email as "admin@yourstore.com" and Password as "admin"	PASSED	0.357 s
4	And Click on Login	PASSED	25.436 s
5	Then page title should be "Dashboard / nopCommerce administration"	PASSED	5.048 s

#	Step / Hook Details	Status	Duration
6	<p>When User click on Logout link</p> <p>org.openqa.selenium.UnhandledAlertException: unexpected alert open: {Alert text : DataTables warning: table id=bestsellers-byamount-grid - Ajax error. For more information about this error, please see http://datatables.net/tn/7} (Session info: chrome=100.0.4896.127): DataTables warning: table id=bestsellers-byamount-grid - Ajax error. For more information about this error, please see http://datatables.net/tn/7 Build info: version: '4.1.3', revision: '7b1ebf28ef' System info: host: 'DESKTOP-2PSTLR1', ip: '192.168.1.5', os.name: 'Windows 10', os.arch: 'amd64', os.version: '10.0', java.version: '11.0.14' Driver info: org.openqa.selenium.chrome.ChromeDriver Command: [98c9b9a9429d006a969e4b71593bd72f, findElement {using=link text, value=Logout}] Capabilities {acceptInsecureCerts: false, browserName: chrome, browserVersion: 100.0.4896.127, chrome: {chromedriverVersion: 99.0.4844.51 (d537ec02474b5..., userDataDir: C:\WINDOWS\TEMP\scoped_dir8..., goog:chromeOptions: {debuggerAddress: localhost:62818}, javascriptEnabled: true, networkConnectionEnabled: false, pageLoadStrategy: normal, platform: WINDOWS, platformName: WINDOWS, proxy: Proxy(), se:cdp: ws://localhost:62818/devtoo..., se:cdpVersion: 100.0.4896.127, setWindowRect: true, strictFileInteractability: false, timeouts: {implicit: 0, pageLoad: 300000, script: 30000}, unhandledPromptBehavior: dismiss and notify, webauthn:extension:credBlob: true, webauthn:extension:largeBlob: true, webauthn:virtualAuthenticators: true} Session ID: 98c9b9a9429d006a969e4b71593bd72f</p> <p>at org.openqa.selenium.remote.codec.w3c.W3CHttpResponseCodec.decode(W3CHttpResponseCodec.java:131) at org.openqa.selenium.remote.codec.w3c.W3CHttpResponseCodec.decode(W3CHttpResponseCodec.java:53) at org.openqa.selenium.remote.HttpCommandExecutor.execute(HttpCommandExecutor.java:184) at org.openqa.selenium.remote.service.DriverCommandExecutor.invokeExecute(DriverCommandExecutor.java:167) at org.openqa.selenium.remote.service.DriverCommandExecutor.execute(DriverCommandExecutor.java:142) at org.openqa.selenium.remote.RemoteWebDriver.execute(RemoteWebDriver.java:567) at org.openqa.selenium.remote.ElementLocation\$ElementFinder\$2.findElement(ElementLocation.java:162) at org.openqa.selenium.remote.ElementLocation.findElement(ElementLocation.java:60) at org.openqa.selenium.remote.RemoteWebDriver.findElement(RemoteWebDriver.java:385) at org.openqa.selenium.remote.RemoteWebDriver.findElement(RemoteWebDriver.java:377) at org.openqa.selenium.support.pagefactory.DefaultElementLocator.findElement(DefaultElementLocator.java:70) at org.openqa.selenium.support.pagefactory.internal.LocatingElementHandler.invoke(LocatingElementHandler.java:39) at com.sun.proxy.\$Proxy26.click(Unknown Source) at com.nopcommerce.pageObjects.LoginPage.clickLogout(LoginPage.java:52) at com.nopcommerce.stepDefinitions.Steps.user_click_on_logout_link(Steps.java:144) at ?.User click on Logout link(file:///C:/Users/Akshay%20More/eclipse-workspace/demonopcommerceBddCucumber/.//features/Login.feature:23)</p> <p>* Not displayable characters are replaced by '?'. </p>	FAILED	5.020 s
7	Then page title should be "Your store. Login"	SKIPPED	0.001 s
8	And close browser	SKIPPED	0.000 s
	AFTER - com.nopcommerce.stepDefinitions.Steps.tearDown(io.cucumber.java.Scenario)	PASSED	0.181 s
	Login_Data_Driven		
			


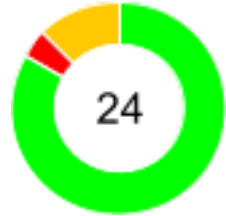
(S)- Login Data Driven

<div><div>FAILED</div><div>DURATION - 11.499 s</div></div>		<div><table><thead><tr><th>Step</th><th>Duration (s)</th></tr></thead><tbody><tr><td>1</td><td>0.000</td></tr><tr><td>2</td><td>3.277</td></tr><tr><td>3</td><td>0.508</td></tr><tr><td>4</td><td>5.690</td></tr><tr><td>5</td><td>0.110</td></tr><tr><td>6</td><td>0.000</td></tr><tr><td>7</td><td>0.000</td></tr><tr><td>8</td><td>0.000</td></tr></tbody></table></div>	Step	Duration (s)	1	0.000	2	3.277	3	0.508	4	5.690	5	0.110	6	0.000	7	0.000	8	0.000	<div><div>Steps</div><div>Total - 8</div><div>Pass - 4</div><div>Fail - 1</div><div>Skip - 3</div></div>	<div><div>8</div></div>
Step	Duration (s)																					
1	0.000																					
2	3.277																					
3	0.508																					
4	5.690																					
5	0.110																					
6	0.000																					
7	0.000																					
8	0.000																					
/ 2:13:24.628 AM // 2:13:36.127 AM /																						
Login																						

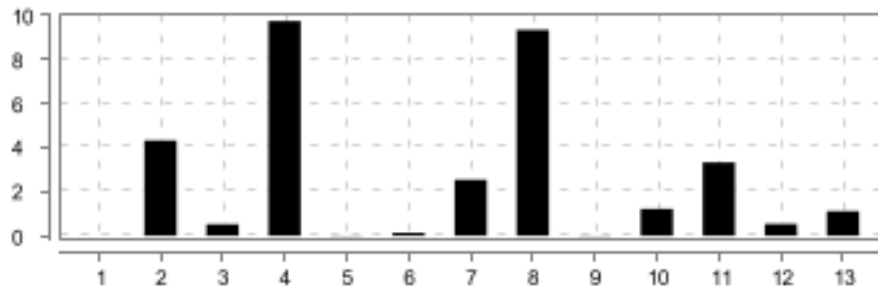

#	Step / Hook Details	Status	Duration
1	Given User launch chrome browser	PASSED	0.001 s
2	When User opens URL "https://admin-demo.nopcommerce.com/login"	PASSED	3.277 s
3	And User enters Email as "admin123@yourstore.com" and Password as "admin123"	PASSED	0.508 s
4	And Click on Login	PASSED	5.690 s
5	Then page title should be "Dashboard / nopCommerce administration" <pre>java.lang.AssertionError at org.junit.Assert.fail(Assert.java:86) at org.junit.Assert.assertTrue(Assert.java:41) at org.junit.Assert.assertTrue(Assert.java:52) at com.nopcommerce.stepDefinitions.Steps.page_title_should_be(Steps.java:131) at ?.page title should be "Dashboard / nopCommerce administration"(file:///C:/Users/Akshay%20More/eclipse-workspace/demonopcommerceBddCucumber/./features/Login.feature:22) * Not displayable characters are replaced by '?'. </pre>	FAILED	0.110 s
6	When User click on Logout link	SKIPPED	0.000 s
7	Then page title should be "Your store. Login"	SKIPPED	0.000 s
8	And close browser	SKIPPED	0.001 s
	AFTER - com.nopcommerce.stepDefinitions.Steps.tearDown(io.cucumber.java.Scenario) <pre>org.openqa.selenium.NoSuchSessionException: invalid session id Build info: version: '4.1.3', revision: '7b1ebf28ef' System info: host: 'DESKTOP-2PSTLR1', ip: '192.168.1.5', os.name: 'Windows 10', os.arch: 'amd64', os.version: '10.0', java.version: '11.0.14' Driver info: org.openqa.selenium.chrome.ChromeDriver Command: [98638500821d5a64f5691b10a42eb425, screenshot {}] Capabilities {acceptInsecureCerts: false, browserName: chrome, browserVersion: 100.0.4896.127, chrome: {chromedriverVersion: 99.0.4844.51 (d537ec02474b5..., userDataDir: C:\WINDOWS\TEMP\scoped_dir1..., goog:chromeOptions: {debuggerAddress: localhost:62837}, javascriptEnabled: true, networkConnectionEnabled: false, pageLoadStrategy: normal, platform: WINDOWS, platformName: WINDOWS, proxy: Proxy(), se:cdp: ws://localhost:62837/devtoo..., se:cdpVersion: 100.0.4896.127, setWindowRect: true, strictFileInteractability: false, timeouts: {implicit: 0, pageLoad: 300000, script: 30000}, unhandledPromptBehavior: dismiss and notify, webauthn:extension:credBlob: true, webauthn:extension:largeBlob: true, webauthn:virtualAuthenticators: true} Session ID: 98638500821d5a64f5691b10a42eb425 at java.base/jdk.internal.reflect.NativeConstructorAccessorImpl.newInstance0(Native Method) at java.base/jdk.internal.reflect.NativeConstructorAccessorImpl.newInstance(NativeConstructorAccessorImpl.java:62) </pre>	FAILED	0.059 s

#	Step / Hook Details	Status	Duration
	<pre> at java.base/jdk.internal.reflect.DelegatingConstructorAccessorImpl.newInstance(DelegatingConstructorAccessorImpl.java:45) at java.base/java.lang.reflect.Constructor.newInstance(Constructor.java:490) at org.openqa.selenium.remote.codec.w3c.W3CHttpResponseCodec.createException(W3CHttpResponseCodec.java:200) at org.openqa.selenium.remote.codec.w3c.W3CHttpResponseCodec.decode(W3CHttpResponseCodec.java:133) at org.openqa.selenium.remote.codec.w3c.W3CHttpResponseCodec.decode(W3CHttpResponseCodec.java:53) at org.openqa.selenium.remote.HttpCommandExecutor.execute(HttpCommandExecutor.java:184) at org.openqa.selenium.remote.service.DriverCommandExecutor.invokeExecute(DriverCommandExecutor.java:167) at org.openqa.selenium.remote.service.DriverCommandExecutor.execute(DriverCommandExecutor.java:142) at org.openqa.selenium.remote.RemoteWebDriver.execute(RemoteWebDriver.java:567) at org.openqa.selenium.remote.RemoteWebDriver.execute(RemoteWebDriver.java:622) at org.openqa.selenium.remote.RemoteWebDriver.execute(RemoteWebDriver.java:626) at org.openqa.selenium.remote.RemoteWebDriver.getScreenshotAs(RemoteWebDriver.java:351) at com.nopcommerce.stepDefinitions.Steps.tearDown(Steps.java:89) </pre>		

(F)- Manufacturers

FAILED	DURATION - 2 m 11.886 s	Scenarios		Steps	
/ 2:13:36.147 AM // 2:15:48.033 AM /		Total - 2		Total - 24	
		Pass - 1		Pass - 20	
		Fail - 1		Fail - 1	
		Skip - 0		Skip - 3	

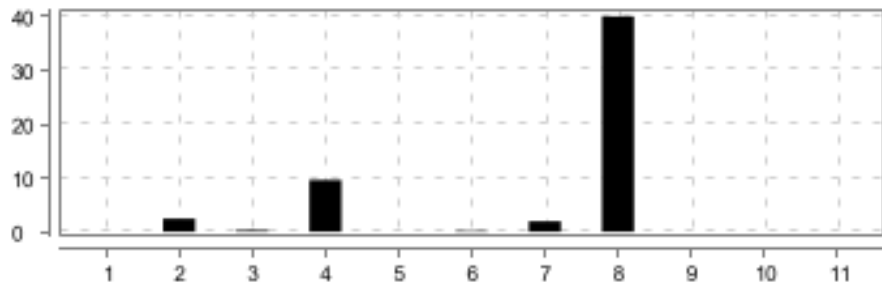
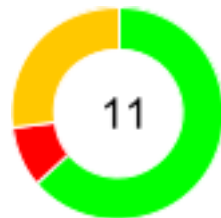
(S)- Add a New Manufacturer

<div>PASSED</div> <div>DURATION - 34.582 s</div>		<div></div>	Steps	<div></div>
<div>/ 2:13:36.147 AM // 2:14:10.729 AM /</div>			Total - 13	
<div>Manufacturers</div>			Pass - 13	
			Fail - 0	
		Skip - 0		

#	Step / Hook Details	Status	Duration
1	Given User launch chrome browser	PASSED	0.002 s
2	When User opens URL "https://admin-demo.nopcommerce.com/login"	PASSED	4.313 s
3	And User enters Email as "admin@yourstore.com" and Password as "admin"	PASSED	0.524 s

#	Step / Hook Details	Status	Duration
4	And Click on Login	PASSED	9.724 s
5	Then User can view Dashboard	PASSED	0.022 s
6	When User click on catalog menu	PASSED	0.133 s
7	And click on Manufacturers	PASSED	2.538 s
8	And Click on Add New button	PASSED	9.333 s
9	Then User can view add new Manufacturer page	PASSED	0.017 s
10	When user enter Manufacturer info	PASSED	1.222 s
11	And Click on Save button	PASSED	3.328 s
12	Then User can view Manufacturer added confirmation message "The new manufacturer has been added successfully."	PASSED	0.542 s
13	And close browser	PASSED	1.110 s

(S)- Search Manufacturer by Name


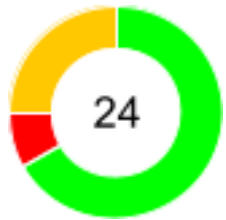
<div>FAILED</div> <div>DURATION - 1 m 37.284 s</div>			<div>Steps</div> <div>Total - 11</div> <div>Pass - 7</div> <div>Fail - 1</div> <div>Skip - 3</div>	
/ 2:14:10.749 AM // 2:15:48.033 AM /				
Manufacturers				

#	Step / Hook Details	Status	Duration
1	Given User launch chrome browser	PASSED	0.001 s
2	When User opens URL "https://admin-demo.nopcommerce.com/login"	PASSED	2.421 s
3	And User enters Email as "admin@yourstore.com" and Password as "admin"	PASSED	0.300 s
4	And Click on Login	PASSED	9.617 s
5	Then User can view Dashboard	PASSED	0.033 s
6	When User click on catalog menu	PASSED	0.210 s
7	And click on Manufacturers	PASSED	1.954 s
8	And Enter Manufacturer Name	FAILED	40.032 s
	org.openqa.selenium.TimeoutException: timeout: Timed out receiving message from renderer: 40.000 (Session info: chrome=100.0.4896.127) Build info: version: '4.1.3', revision: '7b1ebf28ef' System info: host: 'DESKTOP-2PSTLR1', ip: '192.168.1.5', os.name: 'Windows 10', os.arch: 'amd64', os.version: '10.0', java.version: '11.0.14' Driver info: org.openqa.selenium.chrome.ChromeDriver Command: [e38b1a67e6c3200a5580eb4256d3509b, findElement {using=xpath, value=//input[@id='SearchManufacturerName']}] Capabilities {acceptInsecureCerts: false, browserName: chrome, browserVersion: 100.0.4896.127, chrome: {chromedriverVersion: 99.0.4844.51 (d537ec02474b5..., userDataDir: C:\WINDOWS\TEMP\scoped_dir7...}, goog:chromeOptions: {debuggerAddress: localhost:62875},		

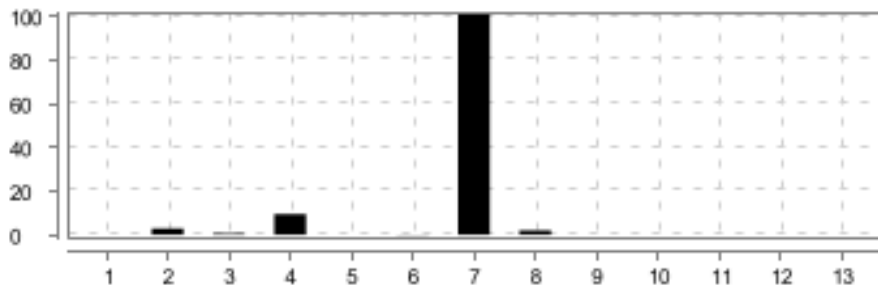
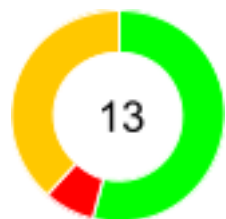
#	Step / Hook Details	Status	Duration
	<p>javascriptEnabled: true, networkConnectionEnabled: false, pageLoadStrategy: normal, platform: WINDOWS, platformName: WINDOWS, proxy: Proxy(), se:cdp: ws://localhost:62875/devtoo..., se:cdpVersion: 100.0.4896.127, setWindowRect: true, strictFileInteractability: false, timeouts: {implicit: 0, pageLoad: 300000, script: 30000}, unhandledPromptBehavior: dismiss and notify, webauthn:extension:credBlob: true, webauthn:extension:largeBlob: true, webauthn:virtualAuthenticators: true} Session ID: e38b1a67e6c3200a5580eb4256d3509b</p> <p>at java.base/jdk.internal.reflect.NativeConstructorAccessorImpl.newInstance0(Native Method) at java.base/jdk.internal.reflect.NativeConstructorAccessorImpl.newInstance(NativeConstructorAccessorImpl.java:62) at java.base/jdk.internal.reflect.DelegatingConstructorAccessorImpl.newInstance(DelegatingConstructorAccessorImpl.java:45) at java.base/java.lang.reflect.Constructor.newInstance(Constructor.java:490) at org.openqa.selenium.remote.codec.w3c.W3CHttpResponseCodec.createException(W3CHttpResponseCodec.java:200) at org.openqa.selenium.remote.codec.w3c.W3CHttpResponseCodec.decode(W3CHttpResponseCodec.java:133) at org.openqa.selenium.remote.codec.w3c.W3CHttpResponseCodec.decode(W3CHttpResponseCodec.java:53) at org.openqa.selenium.remote.HttpCommandExecutor.execute(HttpCommandExecutor.java:184) at org.openqa.selenium.remote.service.DriverCommandExecutor.invokeExecute(DriverCommandExecutor.java:167) at org.openqa.selenium.remote.service.DriverCommandExecutor.execute(DriverCommandExecutor.java:142) at org.openqa.selenium.remote.RemoteWebDriver.execute(RemoteWebDriver.java:567) at org.openqa.selenium.remote.ElementLocation\$ElementFinder\$2.findElement(ElementLocation.java:162) at org.openqa.selenium.remote.ElementLocation.findElement(ElementLocation.java:60) at org.openqa.selenium.remote.RemoteWebDriver.findElement(RemoteWebDriver.java:385) at org.openqa.selenium.remote.RemoteWebDriver.findElement(RemoteWebDriver.java:377) at org.openqa.selenium.support.pagefactory.DefaultElementLocator.findElement(DefaultElementLocator.java:70) at org.openqa.selenium.support.pagefactory.internal.LocatingElementHandler.invoke(LocatingElementHandler.java:39) at com.sun.proxy.\$Proxy26.sendKeys(Unknown Source) at com.nopcommerce.pageObjects.SearchManufacturerPage.enterManufacturerName(SearchManufacturerPage.java:45) at com.nopcommerce.stepDefinitions.Steps.enter_manufacturer_name(Steps.java:440) at ?.Enter Manufacturer Name(file:///C:/Users/Akshay%20More/eclipse-workspace/demonopcommerceBddCucumber/.features/Manufacturers.feature:25)</p> <p>* Not displayable characters are replaced by '?'. </p>		
9	When Click on Manufacturer Search button	SKIPPED	0.001 s
10	Then User should found Manufacturer Name in the search table	SKIPPED	0.001 s
11	And close browser	SKIPPED	0.001 s
	<p>AFTER - com.nopcommerce.stepDefinitions.Steps.tearDown(io.cucumber.java.Scenario)</p> <p>org.openqa.selenium.TimeoutException: timeout: Timed out receiving message from renderer: 40.000 (Session info: chrome=100.0.4896.127) Build info: version: '4.1.3', revision: '7b1ebf28ef' System info: host: 'DESKTOP-2PSTLR1', ip: '192.168.1.5', os.name: 'Windows 10', os.arch: 'amd64', os.version: '10.0', java.version: '11.0.14' Driver info: org.openqa.selenium.chrome.ChromeDriver Command: [e38b1a67e6c3200a5580eb4256d3509b, screenshot {}] Capabilities {acceptInsecureCerts: false, browserName: chrome, browserVersion: 100.0.4896.127, chrome: {chromedriverVersion: 99.0.4844.51 (d537ec02474b5..., userDataDir: C:\WINDOWS\TEMP\scoped_dir7...}, goog:chromeOptions: {debuggerAddress: localhost:62875}, javascriptEnabled: true, networkConnectionEnabled: false, pageLoadStrategy: normal, platform: WINDOWS, platformName: WINDOWS, proxy: Proxy(), se:cdp: ws://localhost:62875/devtoo..., se:cdpVersion: 100.0.4896.127, setWindowRect: true, strictFileInteractability: false, timeouts: {implicit: 0, pageLoad: 300000, script: 30000}, unhandledPromptBehavior: dismiss and notify, webauthn:extension:credBlob: true, webauthn:extension:largeBlob: true, webauthn:virtualAuthenticators: true} Session ID: e38b1a67e6c3200a5580eb4256d3509b</p> <p>at java.base/jdk.internal.reflect.NativeConstructorAccessorImpl.newInstance0(Native Method)</p>	FAILED	40.034 s

#	Step / Hook Details	Status	Duration
	<pre> at java.base/jdk.internal.reflect.NativeConstructorAccessorImpl.newInstance(NativeConstructorAccessorImpl.java:62) at java.base/jdk.internal.reflect.DelegatingConstructorAccessorImpl.newInstance(DelegatingConstructorAccessorImpl.java:45) at java.base/java.lang.reflect.Constructor.newInstance(Constructor.java:490) at org.openqa.selenium.remote.codec.w3c.W3CHttpResponseCodec.createException(W3CHttpResponseCodec.java:200) at org.openqa.selenium.remote.codec.w3c.W3CHttpResponseCodec.decode(W3CHttpResponseCodec.java:133) at org.openqa.selenium.remote.codec.w3c.W3CHttpResponseCodec.decode(W3CHttpResponseCodec.java:53) at org.openqa.selenium.remote.HttpCommandExecutor.execute(HttpCommandExecutor.java:184) at org.openqa.selenium.remote.service.DriverCommandExecutor.invokeExecute(DriverCommandExecutor.java:167) at org.openqa.selenium.remote.service.DriverCommandExecutor.execute(DriverCommandExecutor.java:142) at org.openqa.selenium.remote.RemoteWebDriver.execute(RemoteWebDriver.java:567) at org.openqa.selenium.remote.RemoteWebDriver.execute(RemoteWebDriver.java:622) at org.openqa.selenium.remote.RemoteWebDriver.execute(RemoteWebDriver.java:626) at org.openqa.selenium.remote.RemoteWebDriver.getScreenshotAs(RemoteWebDriver.java:351) at com.nopcommerce.stepDefinitions.Steps.tearDown(Steps.java:89) </pre>		

(F)- Products

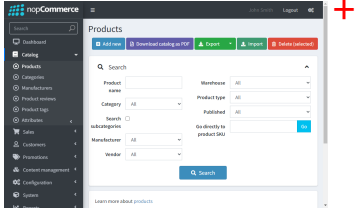
FAILED	DURATION - 2 m 17.621 s	Scenarios		Steps	
/ 2:15:48.105 AM // 2:18:05.726 AM /		Total - 2	2	Total - 24	24
		Pass - 0		Pass - 16	
		Fail - 2		Fail - 2	
		Skip - 0		Skip - 6	

(S)- Add a New Product

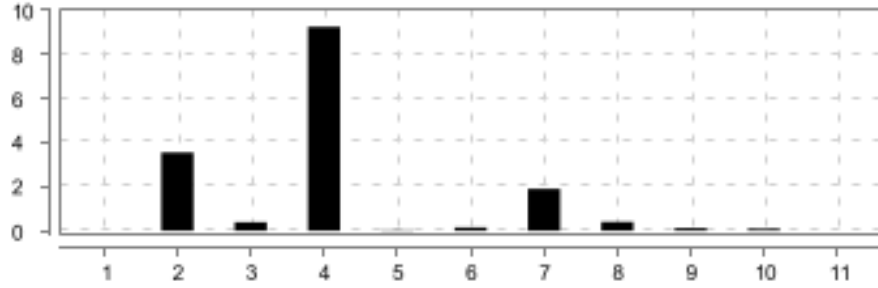
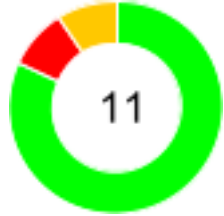
FAILED	DURATION - 1 m 59.318 s		Steps	
/ 2:15:48.105 AM // 2:17:47.423 AM /			Total - 13	13
Products			Pass - 7	
			Fail - 1	
			Skip - 5	

#	Step / Hook Details	Status	Duration
1	Given User launch chrome browser	PASSED	0.001 s
2	When User opens URL "https://admin-demo.nopcommerce.com/login"	PASSED	2.911 s

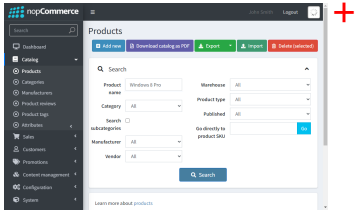
#	Step / Hook Details	Status	Duration
3	And User enters Email as "admin@yourstore.com" and Password as "admin"	PASSED	0.687 s
4	And Click on Login	PASSED	9.482 s
5	Then User can view Dashboard	PASSED	0.006 s
6	When User click on catalog menu	PASSED	0.115 s
7	And click on products	PASSED	1 m 40.886 s
8	And Click on Add New button org.openqa.selenium.UnhandledAlertException: unexpected alert open: {Alert text : DataTables warning: table id=products-grid - Ajax error. For more information about this error, please see http://datatables.net/tn/7} (Session info: chrome=100.0.4896.127): DataTables warning: table id=products-grid - Ajax error. For more information about this error, please see http://datatables.net/tn/7 Build info: version: '4.1.3', revision: '7b1ebf28ef' System info: host: 'DESKTOP-2PSTLR1', ip: '192.168.1.5', os.name: 'Windows 10', os.arch: 'amd64', os.version: '10.0', java.version: '11.0.14' Driver info: org.openqa.selenium.chrome.ChromeDriver Command: [a015d751a6b4aaef1af13881b2ddf540, findElement {using=xpath, value=//a[@class='btn btn-primary']}] Capabilities {acceptInsecureCerts: false, browserName: chrome, browserVersion: 100.0.4896.127, chrome: {chromedriverVersion: 99.0.4844.51 (d537ec02474b5..., userDataDir: C:\WINDOWS\TEMP\scoped_dir5..., goog:chromeOptions: {debuggerAddress: localhost:62899}, javascriptEnabled: true, networkConnectionEnabled: false, pageLoadStrategy: normal, platform: WINDOWS, platformName: WINDOWS, proxy: Proxy(), se.cdp: ws://localhost:62899/devtoo..., se.cdpVersion: 100.0.4896.127, setWindowRect: true, strictFileInteractability: false, timeouts: {implicit: 0, pageLoad: 300000, script: 30000}, unhandledPromptBehavior: dismiss and notify, webauthn:extension:credBlob: true, webauthn:extension:largeBlob: true, webauthn:virtualAuthenticators: true} Session ID: a015d751a6b4aaef1af13881b2ddf540 at org.openqa.selenium.remote.codec.w3c.W3CHttpResponseCodec.decode(W3CHttpResponseCodec.java:131) at org.openqa.selenium.remote.codec.w3c.W3CHttpResponseCodec.decode(W3CHttpResponseCodec.java:53) at org.openqa.selenium.remote.HttpCommandExecutor.execute(HttpCommandExecutor.java:184) at org.openqa.selenium.remote.service.DriverCommandExecutor.invokeExecute(DriverCommandExecutor.java:167) at org.openqa.selenium.remote.service.DriverCommandExecutor.execute(DriverCommandExecutor.java:142) at org.openqa.selenium.remote.RemoteWebDriver.execute(RemoteWebDriver.java:567) at org.openqa.selenium.remote.ElementLocation\$ElementFinder\$2.findElement(ElementLocation.java:162) at org.openqa.selenium.remote.ElementLocation.findElement(ElementLocation.java:60) at org.openqa.selenium.remote.RemoteWebDriver.findElement(RemoteWebDriver.java:385) at org.openqa.selenium.remote.RemoteWebDriver.findElement(RemoteWebDriver.java:377) at com.nopcommerce.pageObjects.AddcustomerPage.clickOnAddNew(AddcustomerPage.java:66) at com.nopcommerce.stepDefinitions.Steps.click_on_add_new_button(Steps.java:184) at ?.Click on Add New button(file:///C:/Users/Akshay%20More/eclipse-workspace/demonopcommerceBddCucumber/./features/Products.feature:13) * Not displayable characters are replaced by '?'. 	FAILED	2.032 s
9	Then User can view add new product page	SKIPPED	0.005 s
10	When user enter product info	SKIPPED	0.001 s
11	And Click on Save button	SKIPPED	0.000 s
12	Then User can view product added confirmation message "The new product has been added successfully."	SKIPPED	0.000 s
13	And close browser	SKIPPED	0.000 s
	AFTER - com.nopcommerce.stepDefinitions.Steps.tearDown(io.cucumber.java.Scenario)	PASSED	0.255 s
	Add_a_New_Product		

#	Step / Hook Details	Status	Duration
			

(S)- Search Product by Name

<div>FAILED</div> <div>DURATION - 18.278 s</div>		<div></div>	<div>Steps</div> <div>Total - 11</div> <div>Pass - 9</div> <div>Fail - 1</div> <div>Skip - 1</div>	<div></div>
/ 2:17:47.448 AM // 2:18:05.726 AM /				
Products				

#	Step / Hook Details	Status	Duration
1	Given User launch chrome browser	PASSED	0.001 s
2	When User opens URL "https://admin-demo.nopcommerce.com/login"	PASSED	3.552 s
3	And User enters Email as "admin@yourstore.com" and Password as "admin"	PASSED	0.391 s
4	And Click on Login	PASSED	9.240 s
5	Then User can view Dashboard	PASSED	0.033 s
6	When User click on catalog menu	PASSED	0.146 s
7	And click on products	PASSED	1.900 s
8	And Enter Product Name	PASSED	0.405 s
9	When Click on Product Search button	PASSED	0.121 s
10	Then User should found Product Name in the search table	FAILED	0.091 s
	<pre> java.lang.AssertionError: expected:<true> but was:<false> at org.junit.Assert.fail(Assert.java:88) at org.junit.Assert.failNotEquals(Assert.java:834) at org.junit.Assert.assertEquals(Assert.java:118) at org.junit.Assert.assertEquals(Assert.java:144) at com.nopcommerce.stepDefinitions.Steps.user_should_found_product_name_in_the_search_table(Steps.java:350) at ? User should found Product Name in the search table(file:///C:/Users/Akshay%20More/eclipse-workspace/demonopcommerceBddCucumber/.//features/Products.feature:26) </pre>		

#	Step / Hook Details	Status	Duration
	* Not displayable characters are replaced by '?'. And close browser		
11	And close browser	SKIPPED	0.000 s
	AFTER - com.nopcommerce.stepDefinitions.Steps.tearDown(io.cucumber.java.Scenario)	PASSED	0.334 s
	Search_Product_by_Name		
			

(Step) AFTER - com.nopcommerce.
stepDefinitions.Steps.tearDown(io.
cucumber.java.Scenario)

(S) Add a New Category

(F) Categories

Error 522

Ray ID: 705389677cb5856f • 2022-05-02 20:34:17 UTC

Connection timed out



You

Browser
Working



Mumbai

Cloudflare
Working



admin-demo.nopcommerce.com

Host
Error

What happened?

The initial connection between Cloudflare's network and the origin web server timed out. As a result, the web page can not

What can I do?

If you're a visitor of this website:
Please try again in a few minutes

(Step) AFTER - com.nopcommerce.
stepDefinitions.Steps.tearDown(io.
cucumber.java.Scenario)

(S) Search Category by Name

(F) Categories

Categories

Search

Category name: Computers Published: All

Search

Learn more about categories

	Name	Published	Display order	Edit
--	------	-----------	---------------	------

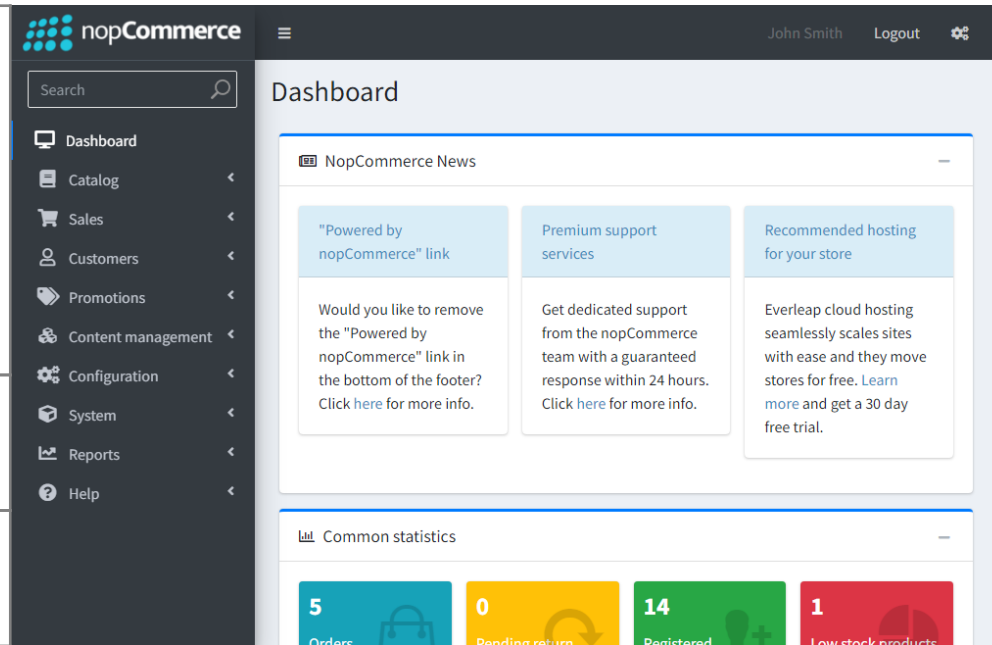
Show 15 items

Powered by nopCommerce Monday, May 02, 2022 3:34 PM nopCommerce version 4.50.0

(Step) AFTER - com.nopcommerce.
stepDefinitions.Steps.tearDown(io.
cucumber.java.Scenario)

(S) Login Data Driven

(F) Login

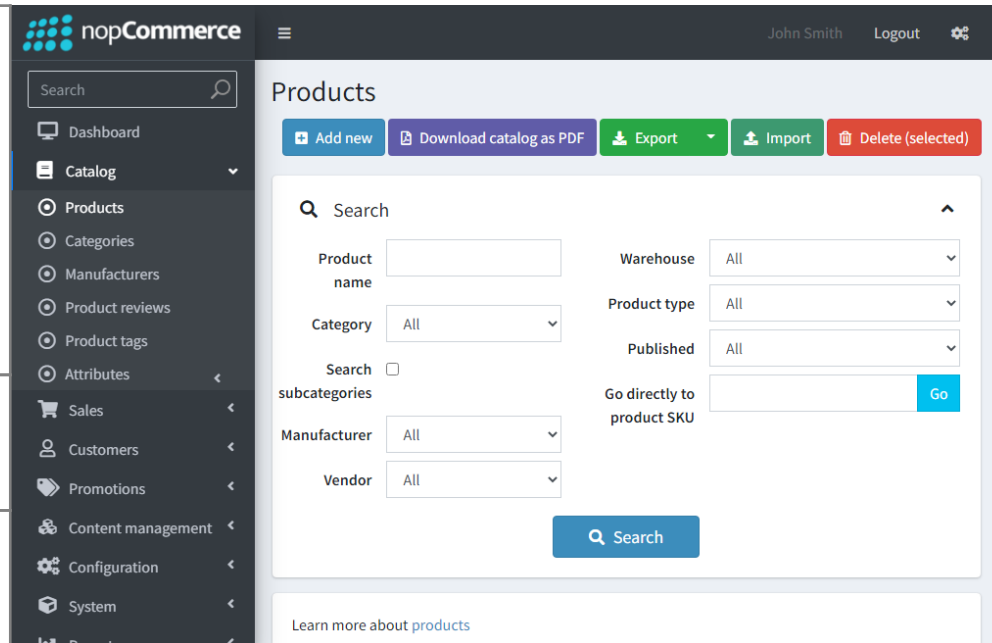


The screenshot shows the nopCommerce Dashboard. The left sidebar contains a search bar and a menu with items: Dashboard, Catalog, Sales, Customers, Promotions, Content management, Configuration, System, Reports, and Help. The main content area is titled "Dashboard" and features a "NopCommerce News" section with three cards: "Powered by nopCommerce" link, Premium support services, and Recommended hosting for your store. Below this is a "Common statistics" section with four cards: 5 Orders, 0 Pending return, 14 Registered, and 1 Low stock products.

(Step) AFTER - com.nopcommerce.
stepDefinitions.Steps.tearDown(io.
cucumber.java.Scenario)

(S) Add a New Product

(F) Products



The screenshot shows the nopCommerce Products page. The left sidebar contains a search bar and a menu with items: Dashboard, Catalog, Products, Categories, Manufacturers, Product reviews, Product tags, Attributes, Sales, Customers, Promotions, Content management, Configuration, System, Reports, and Help. The main content area is titled "Products" and features a search bar and several filters: Product name, Category, Warehouse, Product type, Published, Manufacturer, and Vendor. There are also buttons for "Add new", "Download catalog as PDF", "Export", "Import", and "Delete (selected)". A "Go" button is present next to the "Go directly to product SKU" field.

(Step) AFTER - com.nopcommerce.
stepDefinitions.Steps.tearDown(io.
cucumber.java.Scenario)

(S) Search Product by Name

(F) Products

The screenshot displays the nopCommerce admin dashboard. The top navigation bar includes the nopCommerce logo, a search bar, and user information (John Smith, Logout). The left sidebar contains a menu with options: Dashboard, Catalog, Products, Categories, Manufacturers, Product reviews, Product tags, Attributes, Sales, Customers, Promotions, Content management, Configuration, and System. The main content area is titled 'Products' and features a toolbar with buttons: Add new, Download catalog as PDF, Export, Import, and Delete (selected). Below the toolbar is a search filter section with the following fields: Product name (Windows 8 Pro), Warehouse (All), Product type (All), Published (All), Category (All), Manufacturer (All), and Vendor (All). There is also a checkbox for 'Search subcategories' and a 'Go directly to product SKU' field with a 'Go' button. A 'Search' button is located at the bottom of the filter section. At the bottom of the main content area, there is a link to 'Learn more about products'.