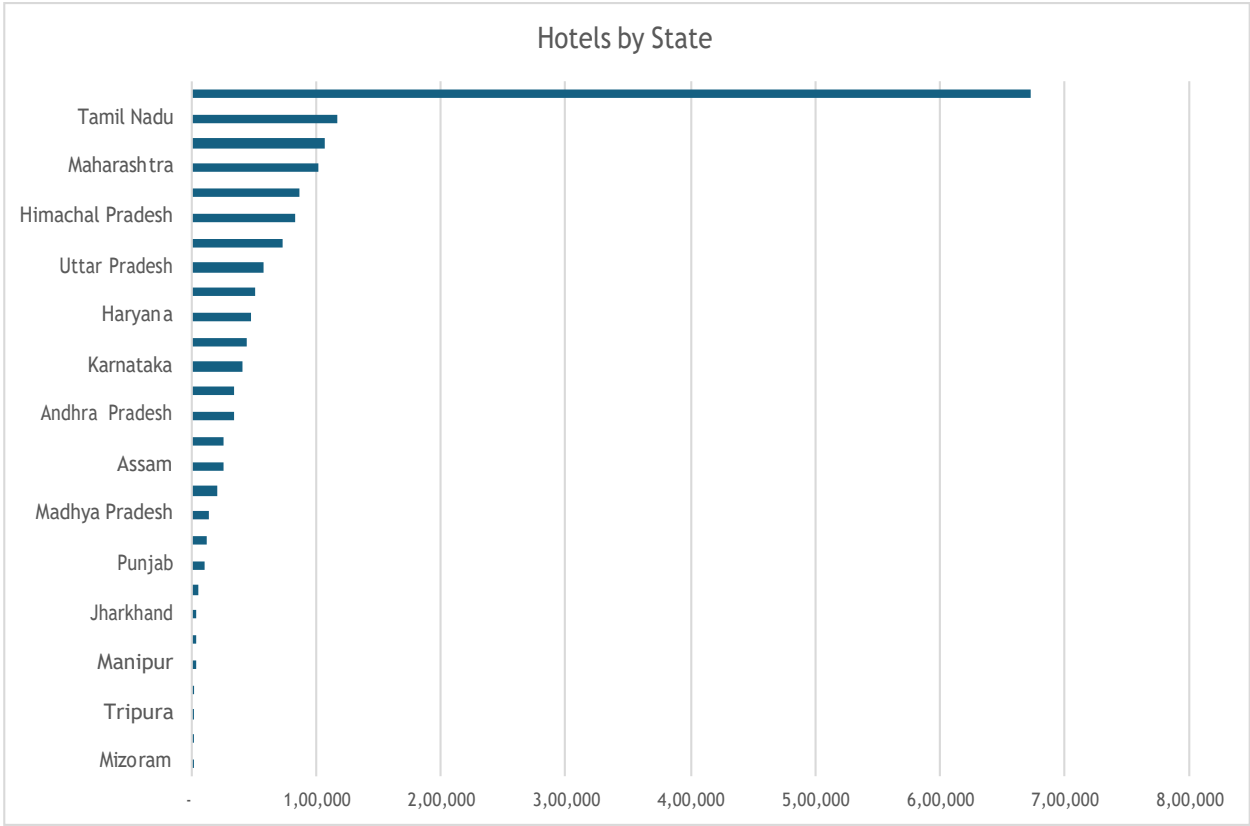


**Project 2-Finlatics Business Analyst Program:**



No.	States	No of Hotels
1	Mizoram	1,000
2	Nagaland	1,000
3	Tripura	1,000
4	Meghalaya	2,000
5	Manipur	3,000
6	Bihar	4,000
7	Jharkhand	4,000
8	Arunachal Pradesh	5,000
9	Punjab	11,000
10	Sikkim	12,000
11	Madhya Pradesh	14,000
12	Odisha	20,000
13	Assam	25,000
14	Chhattisgarh	25,000
15	Andhra Pradesh	34,000
16	Telangana	34,000
17	Karnataka	40,000
18	Goa	44,000
19	Haryana	48,000
20	Uttarakhand	50,000
21	Uttar Pradesh	58,000
22	Rajasthan	72,000
23	Himachal Pradesh	83,000
24	West Bengal	87,000
25	Maharashtra	1,02,000
26	Gujarat	1,07,000
27	Tamil Nadu	1,16,000
28	Kerala	6,72,000

State with Maximum Number of Hotels: **Kerala**  
Number of Hotels in Kerala: **6,72,000**

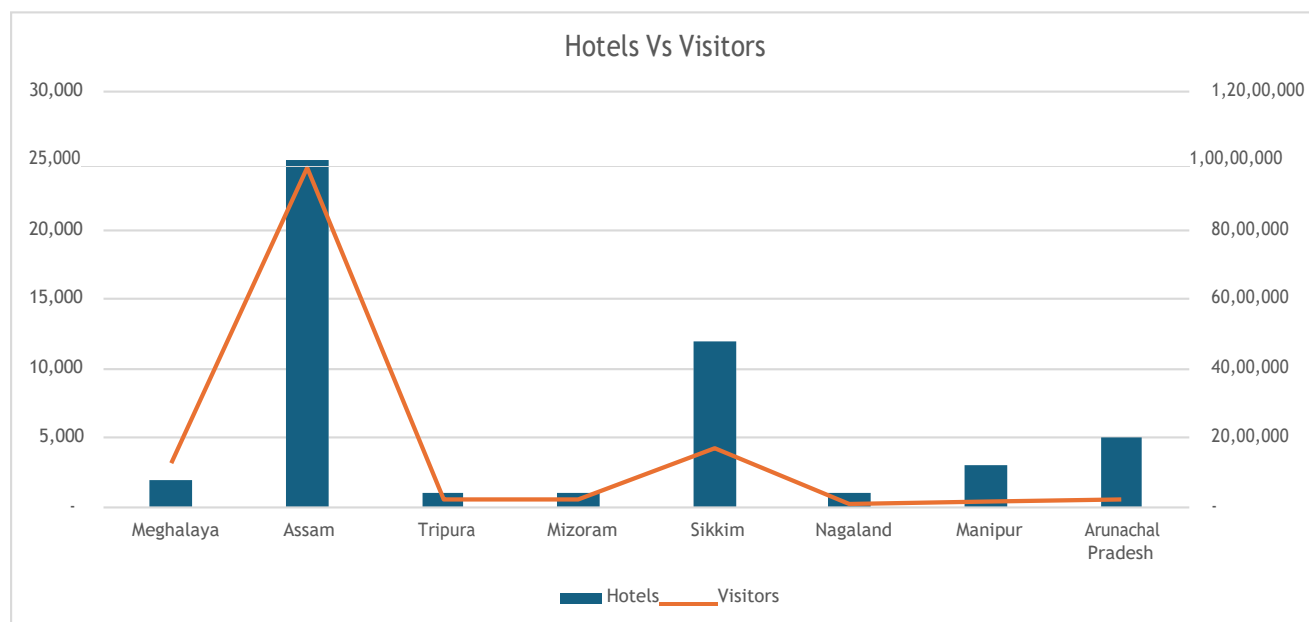
States	No of Climate Types
Himachal Pradesh	3
Maharashtra	3
Tamil Nadu	3
Andhra Pradesh	2
Arunachal Pradesh	2
Chhattisgarh	2
Gujarat	2
Haryana	2
Jharkhand	2
Karnataka	2
Madhya Pradesh	2
Odisha	2
Punjab	2
Telangana	2
Uttar Pradesh	2
Uttarakhand	2
West Bengal	2
Assam	1
Bihar	1
Goa	1
Kerala	1
Manipur	1
Meghalaya	1
Mizoram	1
Nagaland	1
Rajasthan	1
Sikkim	1
Tripura	1

The Following States  
have 3 Climate Types

- 1 Himachal Pradesh
- 2 Maharashtra
- 3 Tamil Nadu

NE State	Hotels	Visitors	Ratio
Meghalaya	2,000	12,70,000	635
Assam	25,000	98,00,000	392
Tripura	1,000	2,44,100	244
Mizoram	1,000	2,21,000	221
Sikkim	12,000	16,94,200	141
Nagaland	1,000	97,400	97
Manipur	3,000	1,43,400	48
Arunachal Pradesh	5,000	2,23,500	45

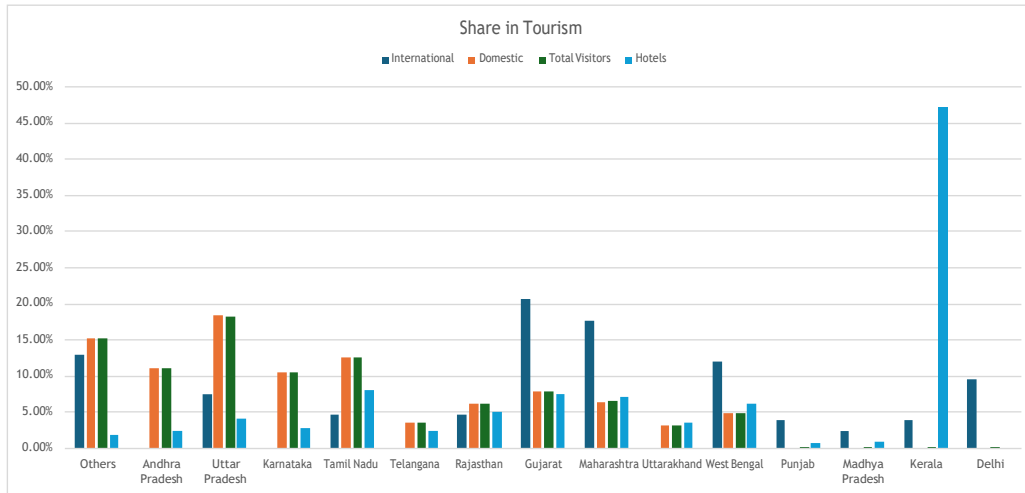
The best state to set up a hotel is  
Uttar Pradesh



Ratio

The ratio is defined as the ratio of the Total Visitors to the Number of Hotels  
A higher value of this ratio will indicate a good opportunity for a new hotel

State/UT	Ratio	Share in %				Values			
		Total Visitors	Hotels	International	Domestic	International (in Mil)	Domestic (in Mil)	Total Visitors (in Mil)	Hotels (Absolute)
Others	7.81	15.24%	1.95%	12.97%	15.25%	1.11	264.01	265.12	27,800
Andhra Pradesh	4.64	11.08%	2.39%	0.00%	11.13%		192.72	192.72	34,000
Uttar Pradesh	4.50	18.31%	4.07%	7.56%	18.37%	0.65	317.91	318.56	58,000
Karnataka	3.74	10.49%	2.81%	0.00%	10.54%		182.41	182.41	40,000
Tamil Nadu	1.55	12.59%	8.14%	4.74%	12.63%	0.41	218.58	218.99	1,16,000
Telangana	1.46	3.49%	2.39%	0.00%	3.51%		60.75	60.75	34,000
Rajasthan	1.24	6.25%	5.05%	4.62%	6.26%	0.40	108.33	108.73	72,000
Gujarat	1.05	7.91%	7.51%	20.70%	7.85%	1.78	135.81	137.59	1,07,000
Maharashtra	0.91	6.48%	7.16%	17.60%	6.43%	1.51	111.30	112.81	1,02,000
Uttarakhand	0.90	3.14%	3.51%	0.00%	3.16%		54.64	54.64	50,000
West Bengal	0.81	4.92%	6.11%	12.07%	4.87%	1.04	84.54	85.58	87,000
Punjab	0.02	0.02%	0.77%	3.84%	0.00%	0.33		0.33	11,000
Madhya Pradesh	0.01	0.01%	0.98%	2.38%	0.00%	0.20		0.20	14,000
Kerala	0.00	0.02%	47.16%	4.02%	0.00%	0.35		0.35	6,72,000
Delhi	-	0.05%	0.00%	9.50%	0.00%	0.82		0.82	
Total		100.00%	100.00%	100.00%	100.00%	8.60	1,731.00	1,739.60	14,24,800



The best state to set up a hotel is

Uttar Pradesh

This is because

- It has very large inflow of tourists
- It has low number of hotels
- Andhra Pradesh has a slightly higher value for the ratio, but UP has a lower number of ra

Ratio

The ratio is defined as the ratio of the % share of Total Visitors to the % Share of the number of Hot  
A higher value of this ratio will indicate a good opportunity for a new hotel

States	Onset Date	Retreat Date	No.of Monsoon Days
Kerala	01 June	15 October	136
Manipur	01 June	15 October	136
Meghalaya	01 June	15 October	136
Mizoram	01 June	15 October	136
Tamil Nadu	01 June	15 October	136
Tripura	01 June	15 October	136
Andhra Pradesh	05 June	15 October	132
Assam	05 June	15 October	132
Karnataka	05 June	15 October	132
Nagaland	05 June	15 October	132
Telangana	05 June	15 October	132
Goa	10 June	15 October	127
Maharashtra	10 June	15 October	127
Odisha	10 June	15 October	127
Sikkim	10 June	15 October	127
West Bengal	10 June	15 October	127
Bihar	15 June	15 October	122
Chhattisgarh	15 June	15 October	122
Jharkhand	15 June	15 October	122
Madhya Pradesh	15 June	15 October	122
Gujarat	15 June	01 October	108
Himachal Pradesh	01 July	01 October	92
Uttar Pradesh	01 July	01 October	92
Uttarakhand	01 July	01 October	92
Haryana	15 July	01 October	78
Punjab	01 July	15 September	76
Rajasthan	15 July	15 September	62
Arunachal Pradesh			
Ladakh			
Jammu & Kashmir			
<b>Total</b>	<b>13 June</b>	<b>10 October</b>	<b>118.48</b>

The Monsoon Season Lasts for an average of

118 Days