

# CREDIT CARD REPORTS

Average of Client Num by card category



Average of Client Num by Qtr



Total revenue

55M

Total interest earn

7.84M

Week Start Date

All

Avg of Client by Gender



Avg of Client by income



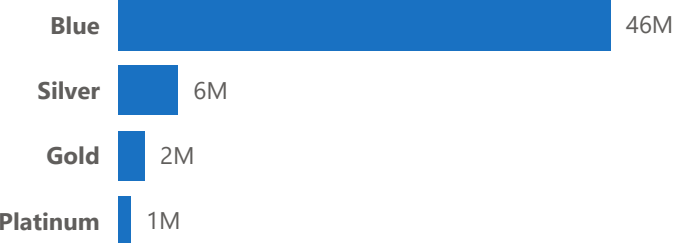
Total trans. amt

45M

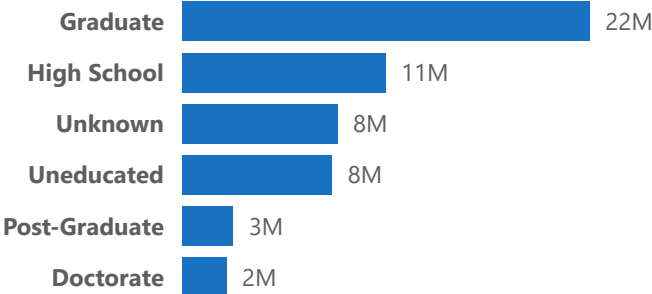
Total trans. vol

656K

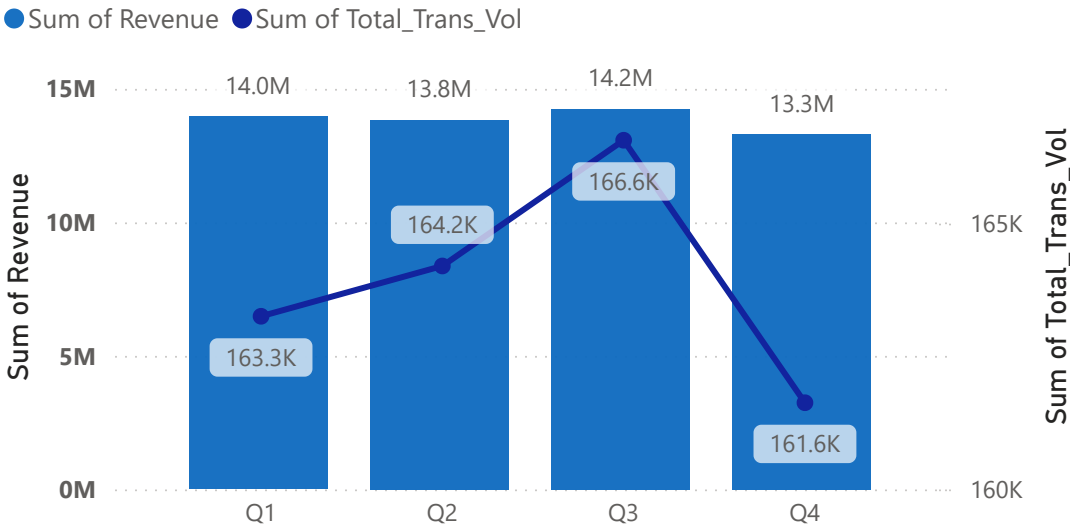
Revenue by Education Type



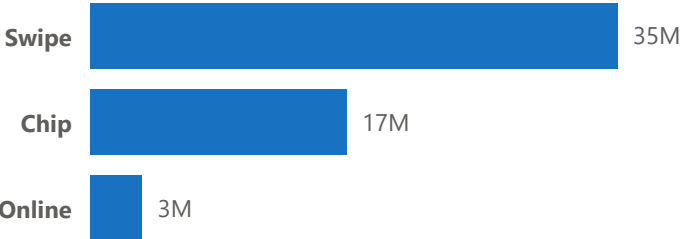
Revenue by Education Type



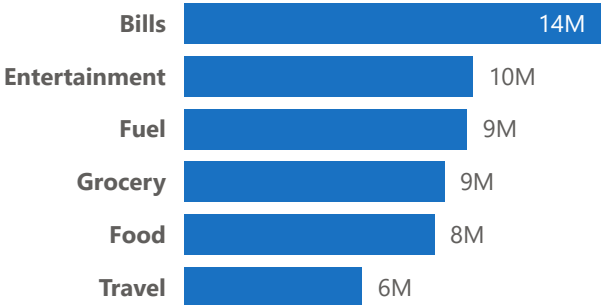
Qtr revenue and Total transaction count



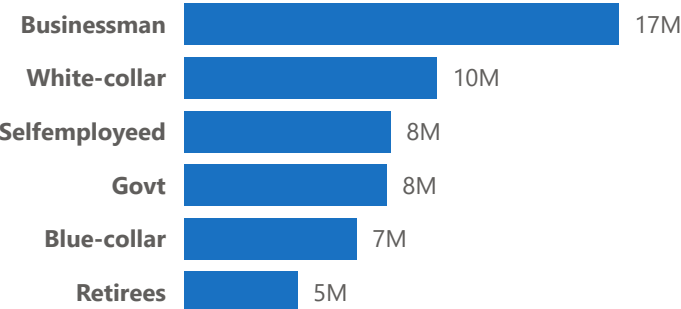
Revenue by Chip Type



Revenue by Expenditure Type



Revenue by Jobs Type



Card_Category	Sum of Total_Trans_Amt	Sum of Interest_Earned	Sum of Revenue
Blue	36957875	64,95,887.74	46139398
Gold	2024078	3,73,784.16	2454072
Platinum	953314	1,61,629.05	1135608
Silver	4586746	8,12,081.28	5586332
Total	44522013	78,43,382.23	55315410