

# Credit Card Transaction Report

F M

Q4

Q3

Q2

Q1

Week\_Start\_Date

All

Total Revenue

55M

Total Interest

7.8M

Amount

45...

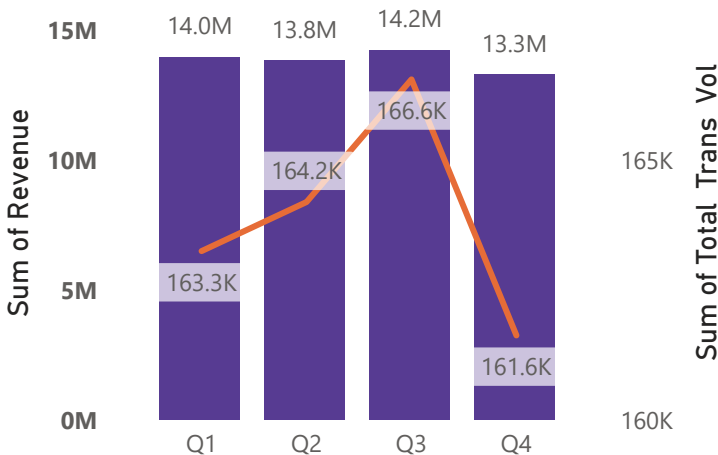
Count

656K

Card_Category	Sum of Revenue	Sum of Interest_Earned	Sum of Total_Trans_Amt
Blue	46139398	64,95,887.74	36957875
Gold	2454072	3,73,784.16	2024078
Platinum	1135608	1,61,629.05	953314
Silver	5586332	8,12,081.28	4586746
Total	55315410	78,43,382.23	44522013

## QTR Revenue and Sum of Total\_Trans\_Count

Sum of Revenue Sum of Total\_Trans\_Vol



Silver

740.41M

Blue

738.99M

Gold

738.42M

Platinum

729.88M

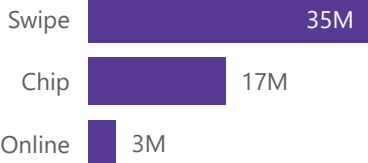
Low

739.10M

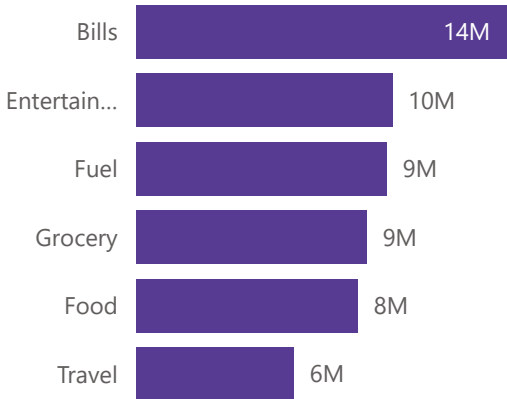
Med

738.95M

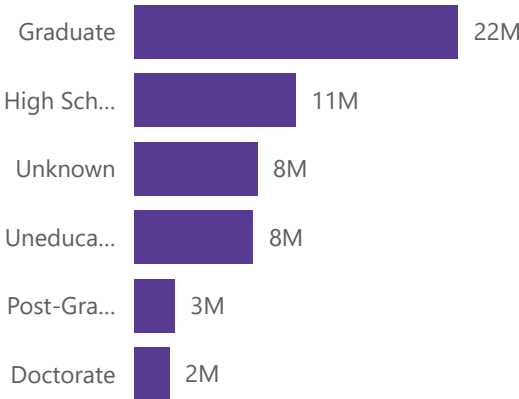
## Revenue by Card Category



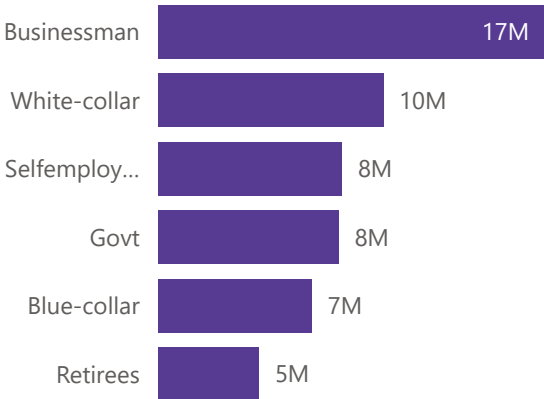
## Revenue by Expenditure Type



## Revenue by Education Type



## Revenue by Customer Job



## Revenue by Card Category

