

Recorded Steps

This file contains all the steps and information that was recorded to help you describe the recorded steps to others. Before sharing this file, you should verify the following:

- The steps below accurately describe the recording.
- There is no information below or on any screenshots that you do not want others to see.

Passwords or any other text you typed were not recorded, except for function and shortcut keys that you used.

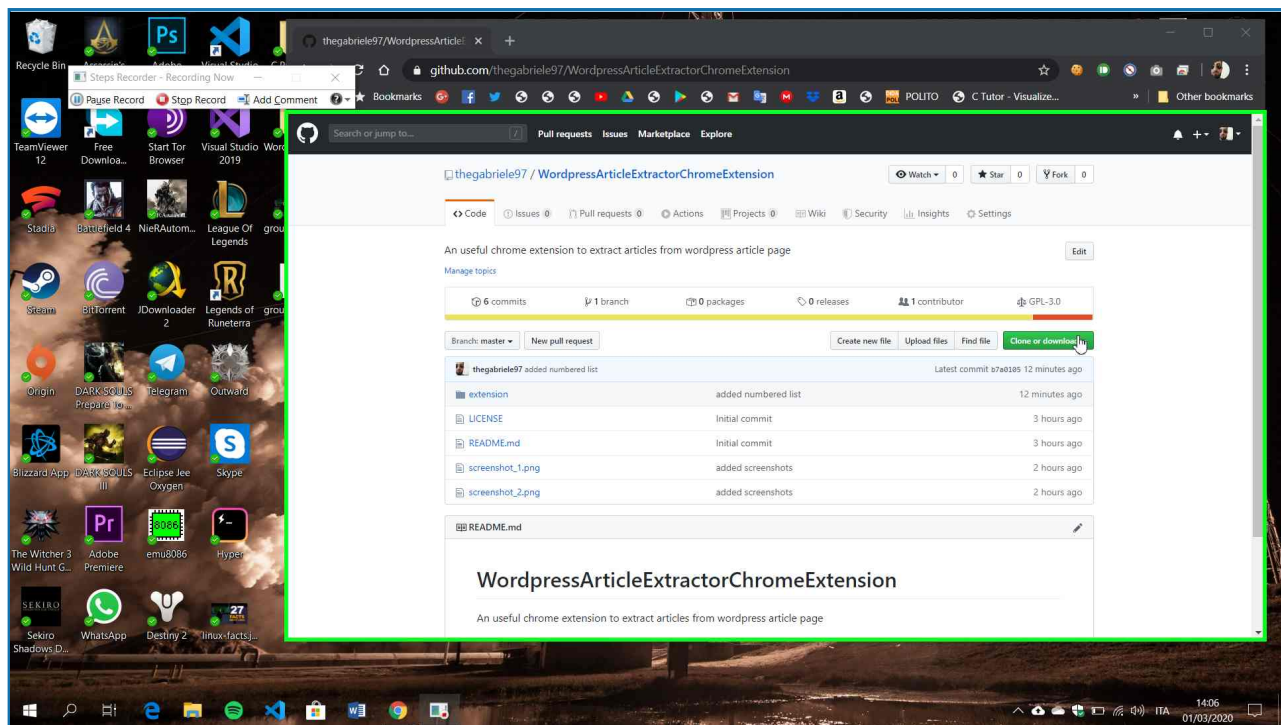
You can do the following:

- [Review the recorded steps](#)
- [Review the recorded steps as a slide show](#)
- [Review the additional details](#)

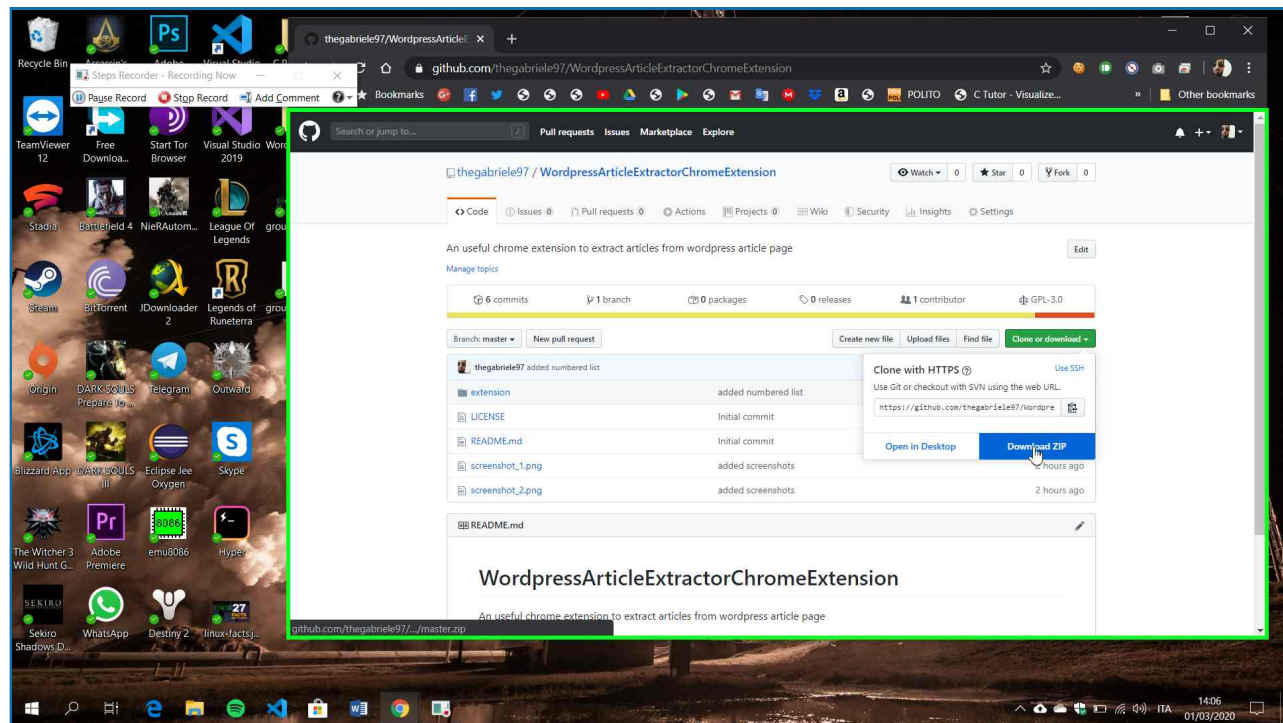
Steps

[Next](#)

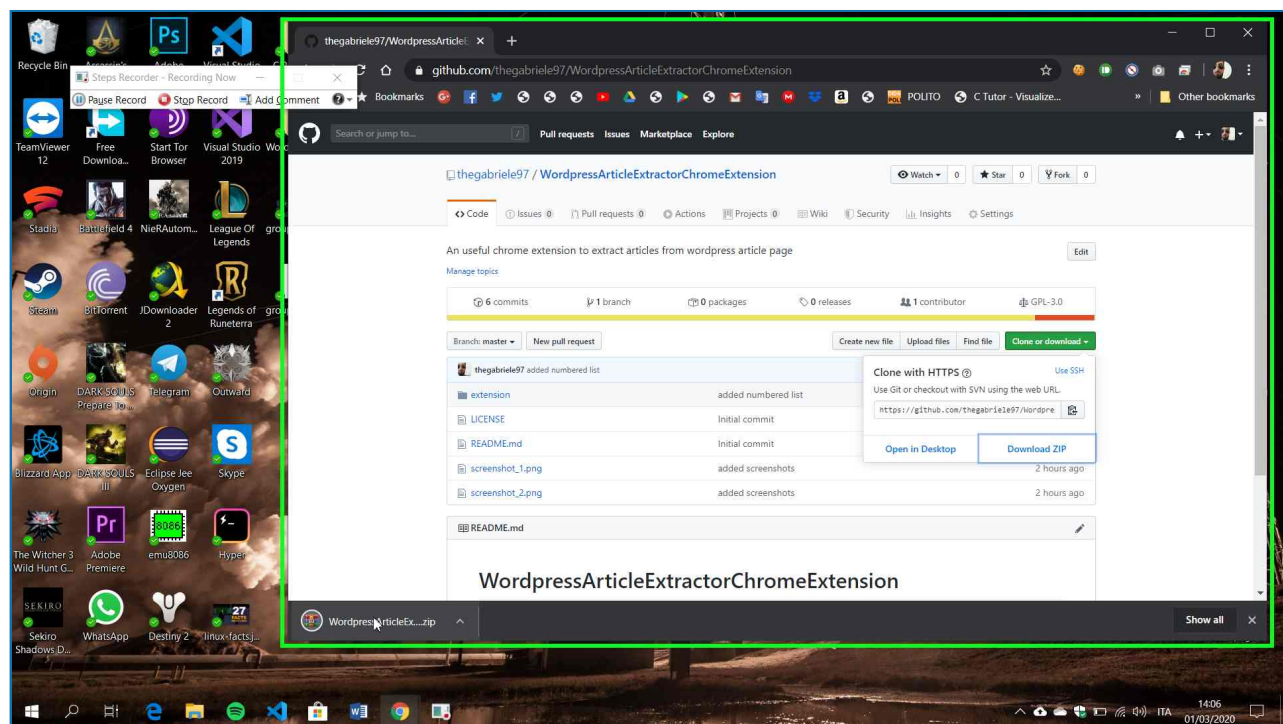
Step 1: (01/03/2020 14:06:40) User left click on "thegabriele97/WordpressArticleExtractorChromeExtension: An useful chrome extension to extract articles from wordpress article page (document)" in "the"

[Previous](#) [Next](#)

Step 2: (01/03/2020 14:06:41) User left click on "3 hours ago (item)" in "the"

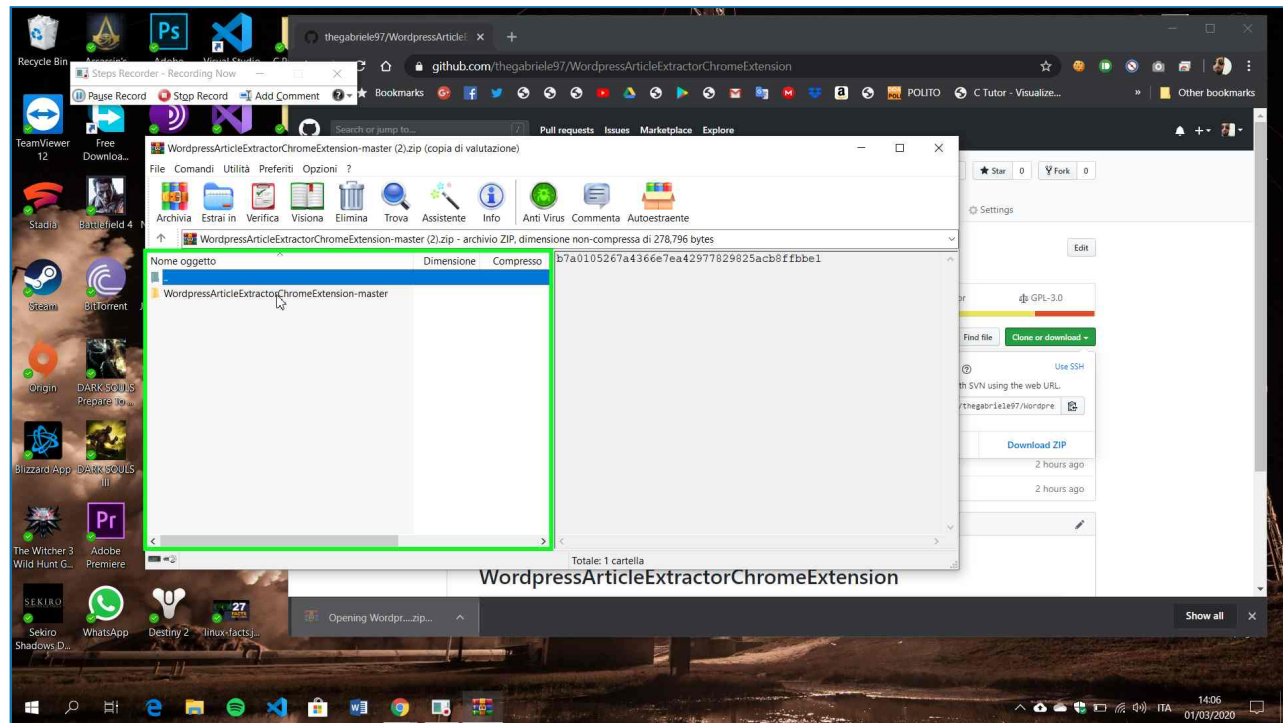
[Previous](#) [Next](#)

Step 3: (01/03/2020 14:06:44) User left click on "thegabriele97/WordpressArticleExtractorChromeExtension: An useful chrome extension to extract articles from wordpress article page - Google Chrome (pane)" in "the"

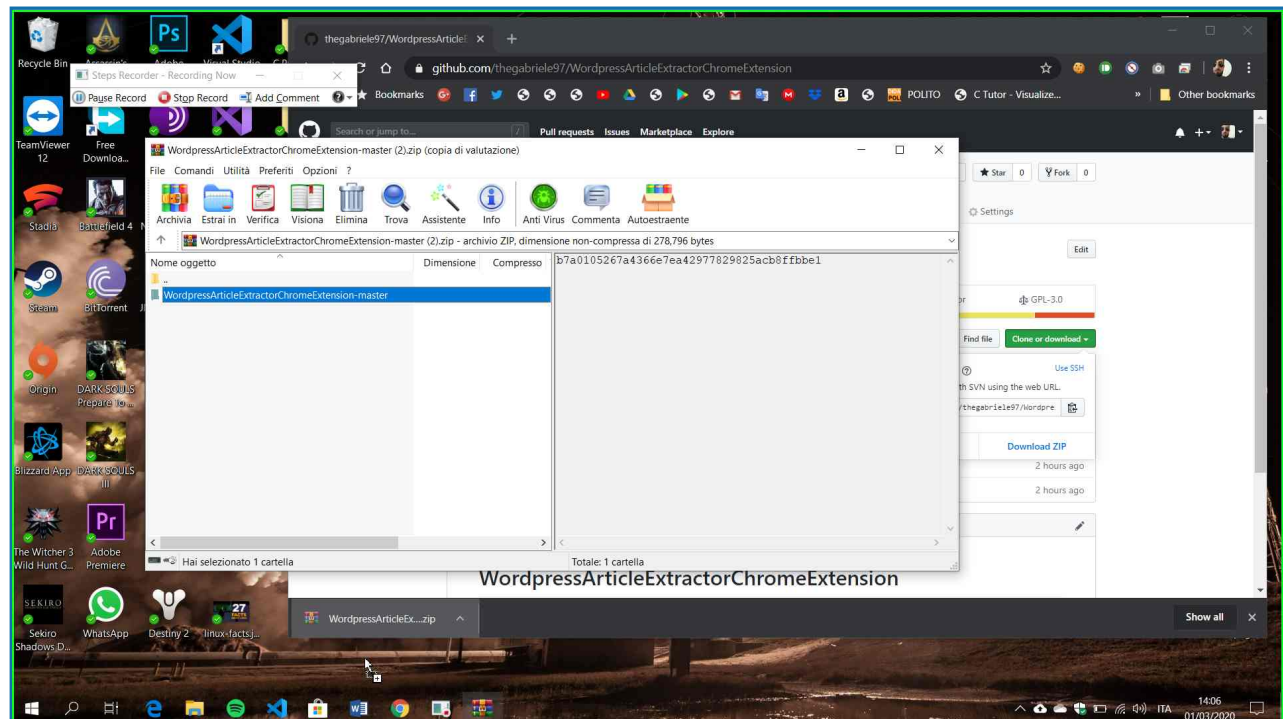


[Previous](#) [Next](#)

Step 4: (01/03/2020 14:06:46) User mouse drag start on "WordPressArticleExtractorChromeExtension-master (edit)" in "Wor"

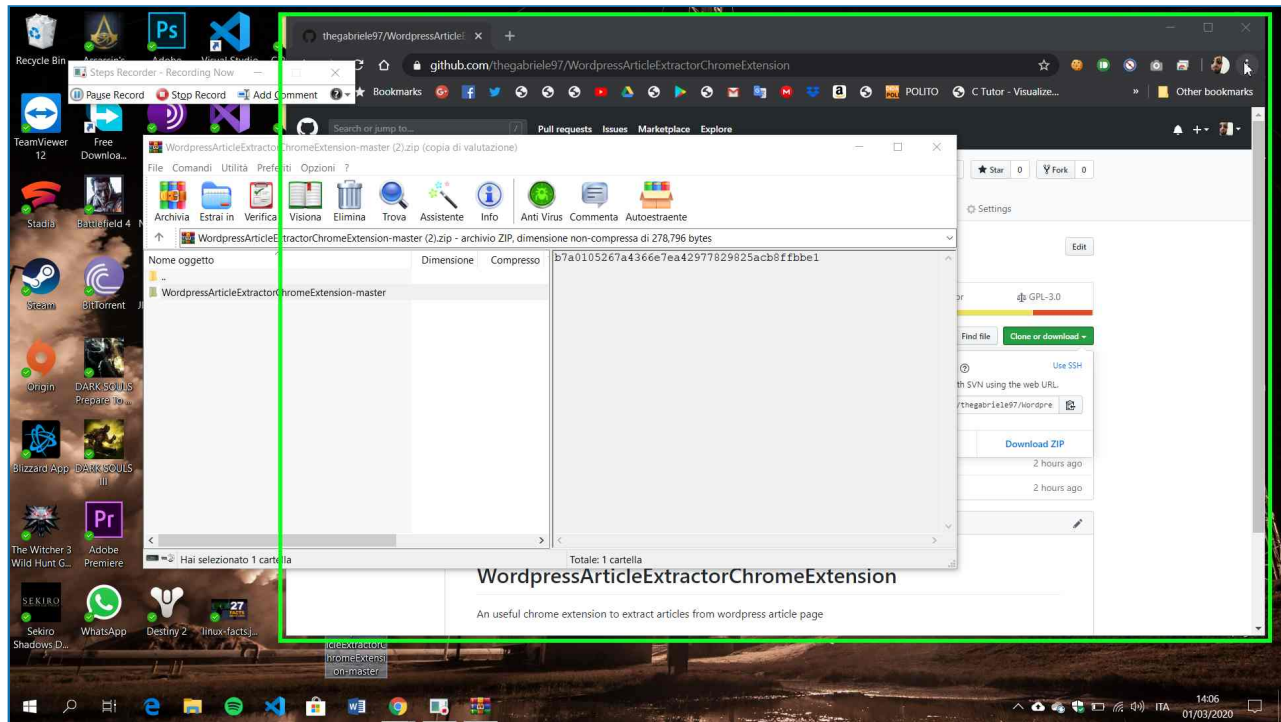
[Previous](#) [Next](#)

Step 5: (01/03/2020 14:06:47) User mouse drag end

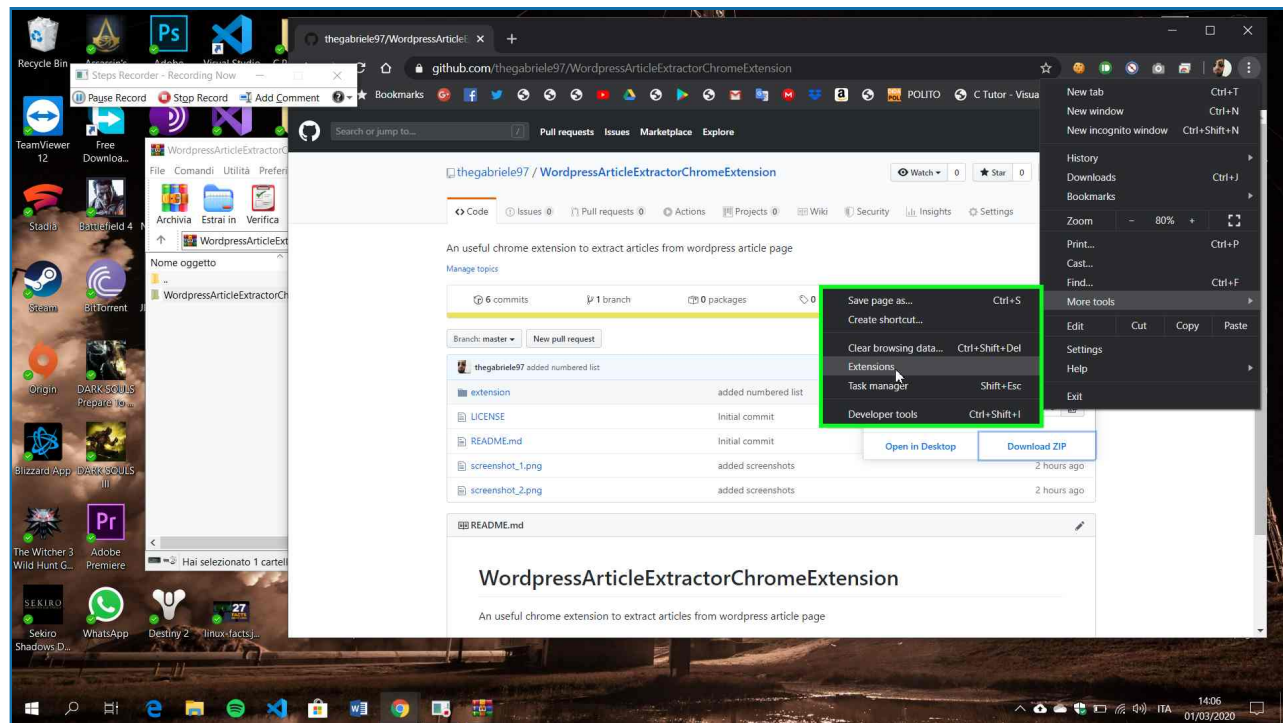


[Previous](#) [Next](#)

Step 6: (01/03/2020 14:06:52) User left click on "thegabriele97/WordpressArticleExtractorChromeExtension: An useful chrome extension to extract articles from wordpress article page - Google Chrome (pane)" in "the"

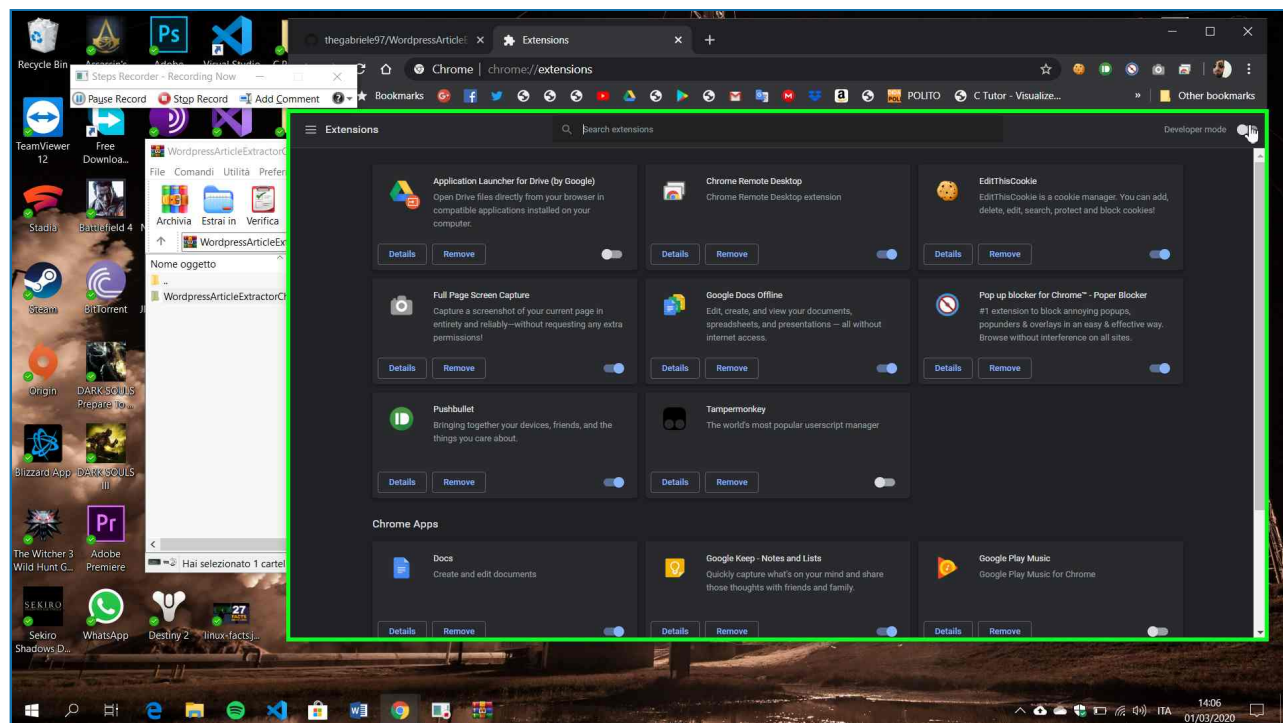
[Previous](#) [Next](#)

Step 7: (01/03/2020 14:06:55) User left click on "Extensions (menu item)"



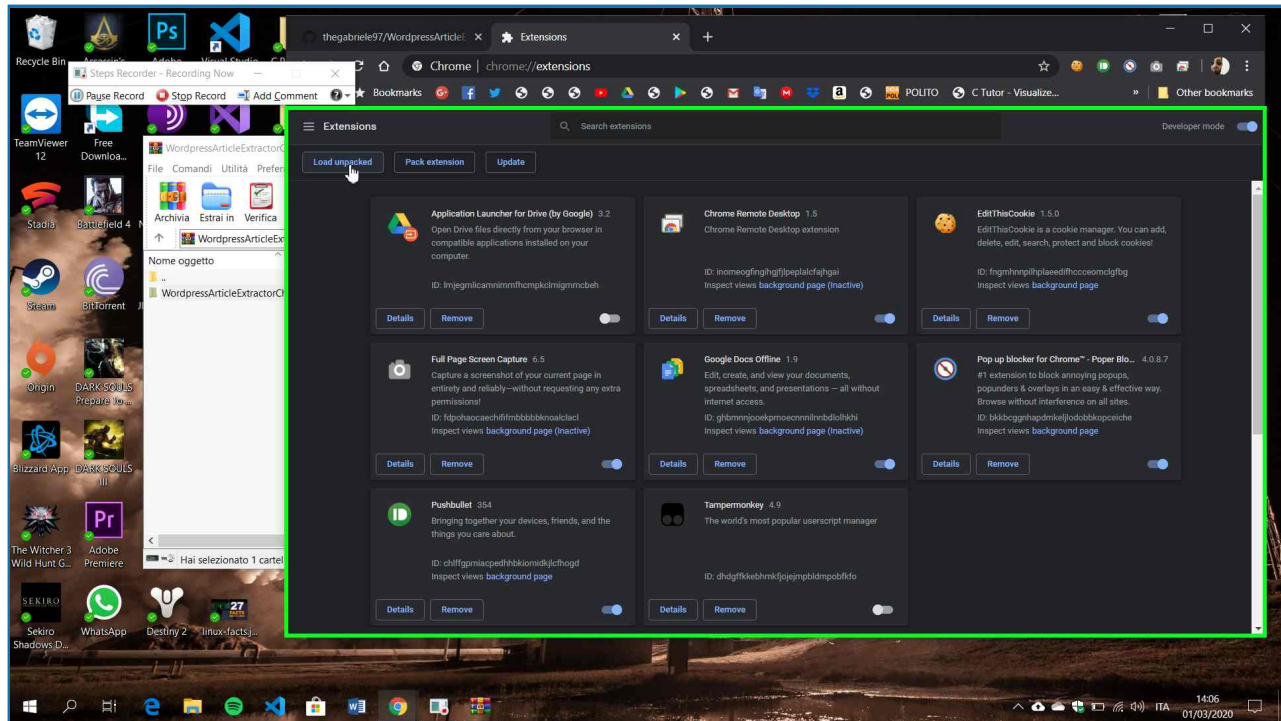
[Previous](#) [Next](#)

Step 8: (01/03/2020 14:06:57) User left click on "Developer mode (button)" in "Ext"



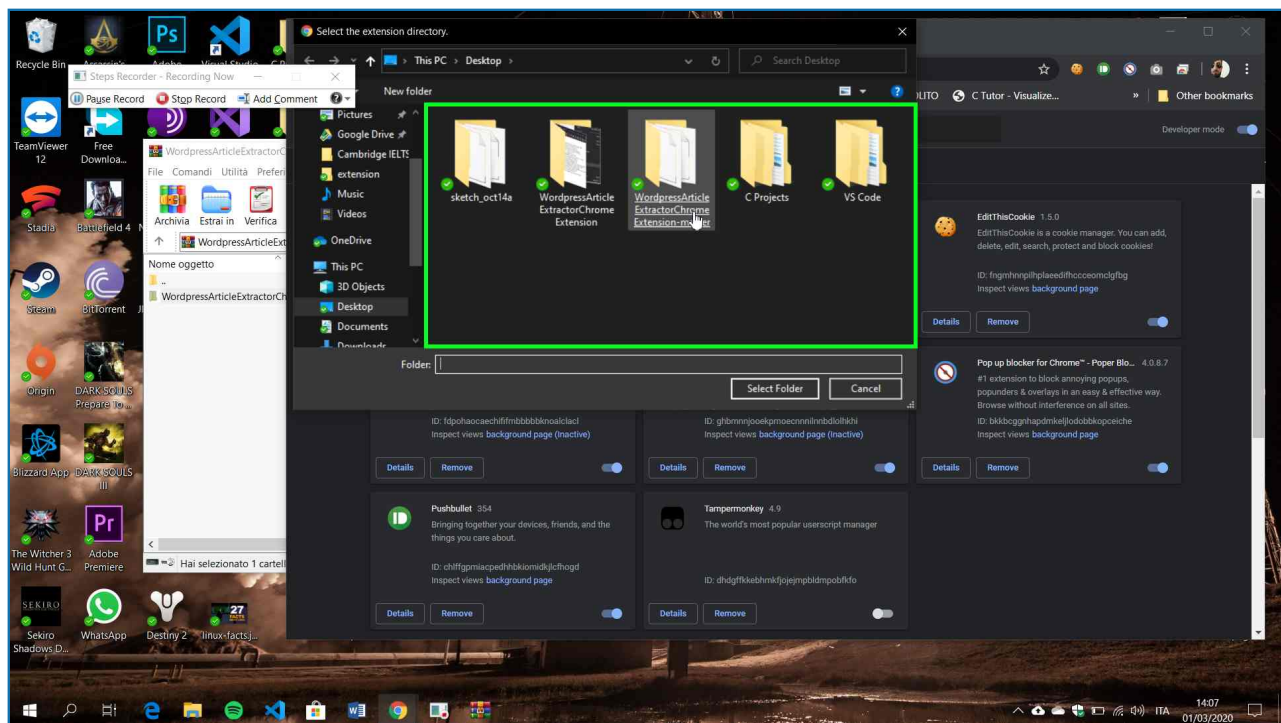
[Previous](#) [Next](#)

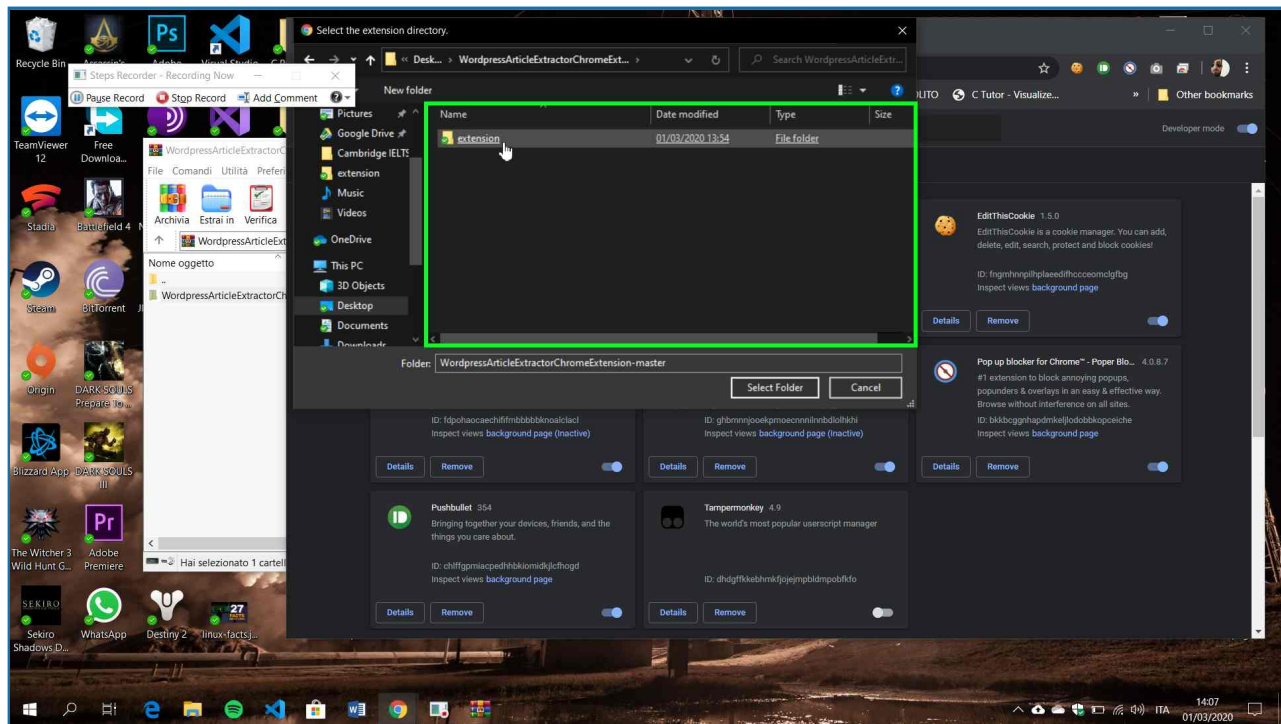
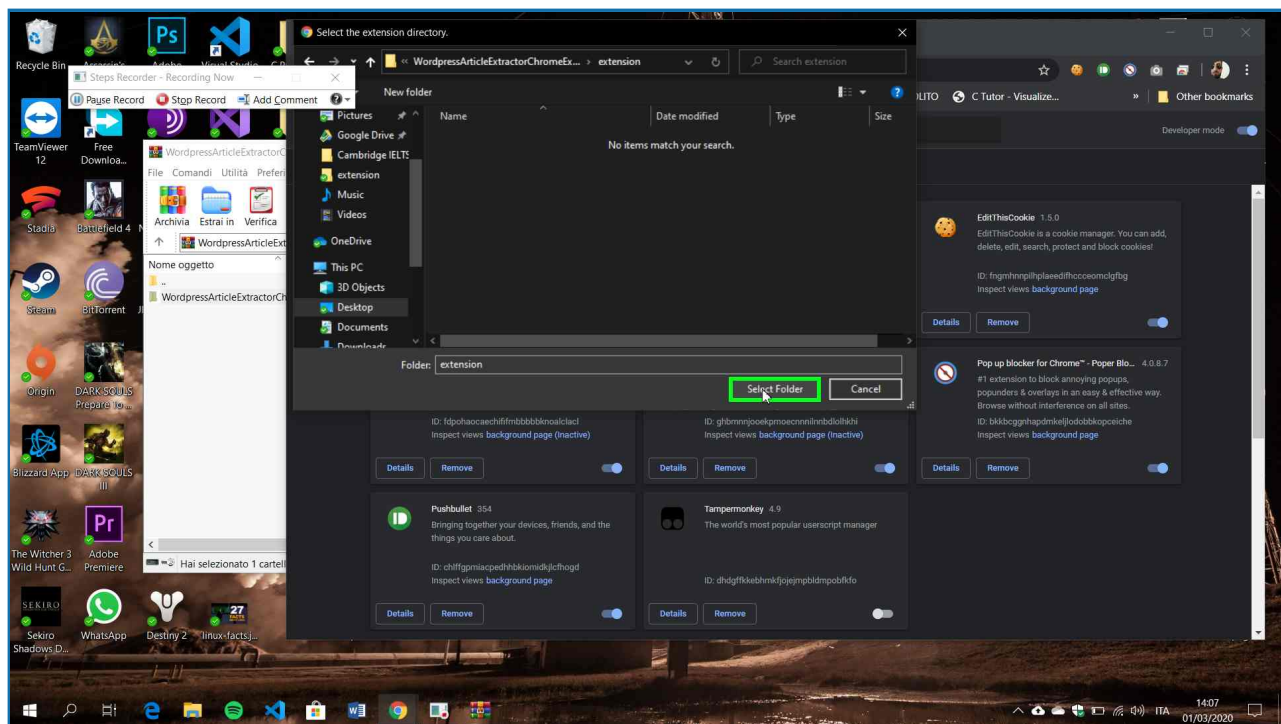
Step 9: (01/03/2020 14:07:00) User left click on "Extensions (document)" in "Ext"

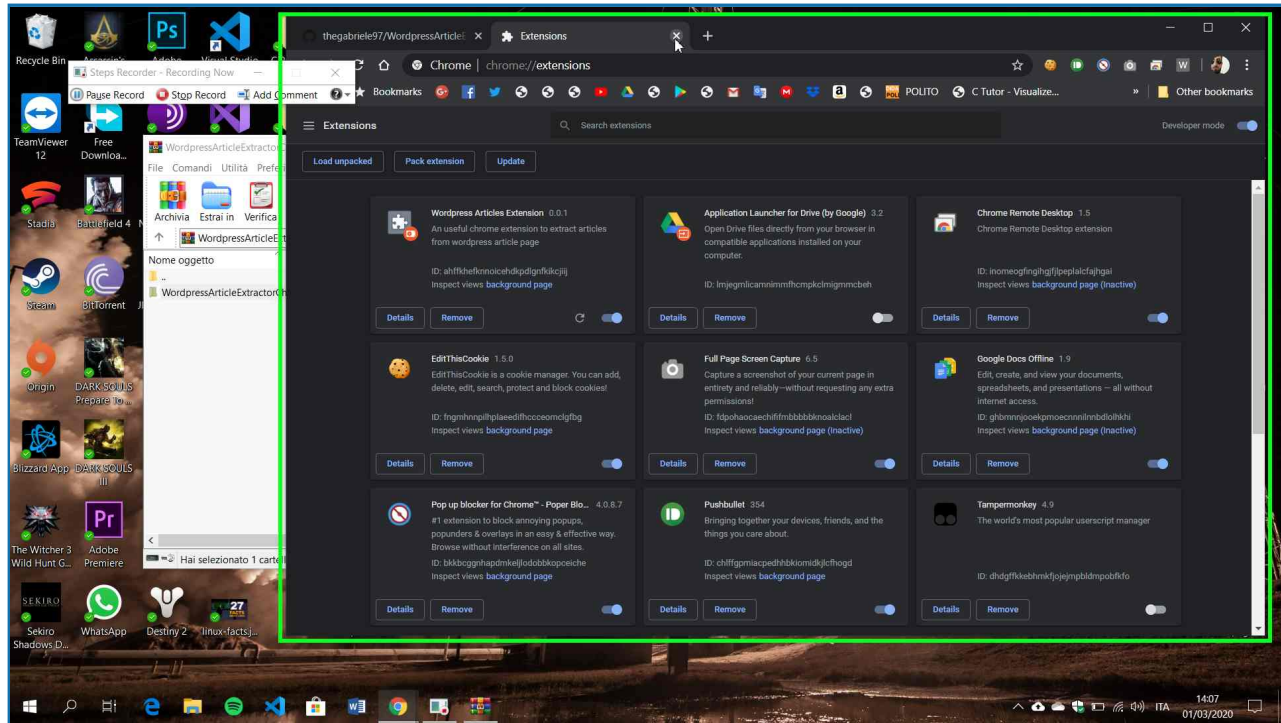
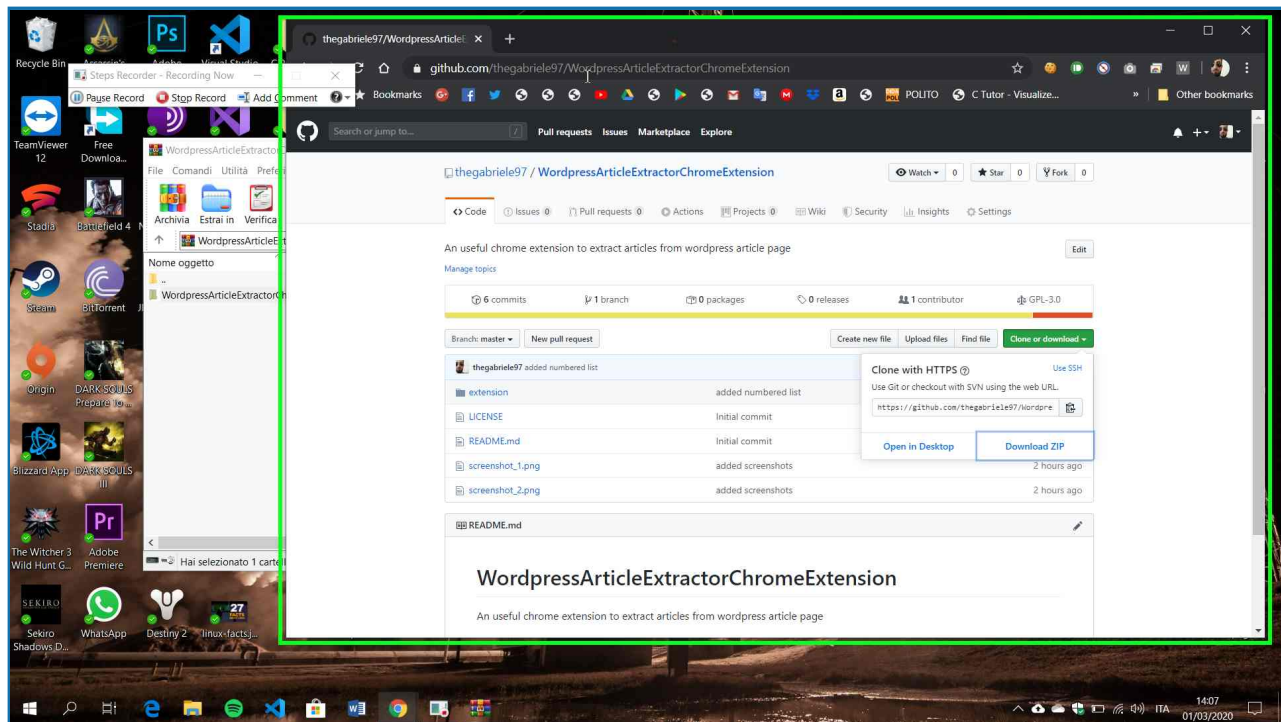


[Previous](#) [Next](#)

Step 10: (01/03/2020 14:07:03) User left double click on "Name (edit)" in "Sel"

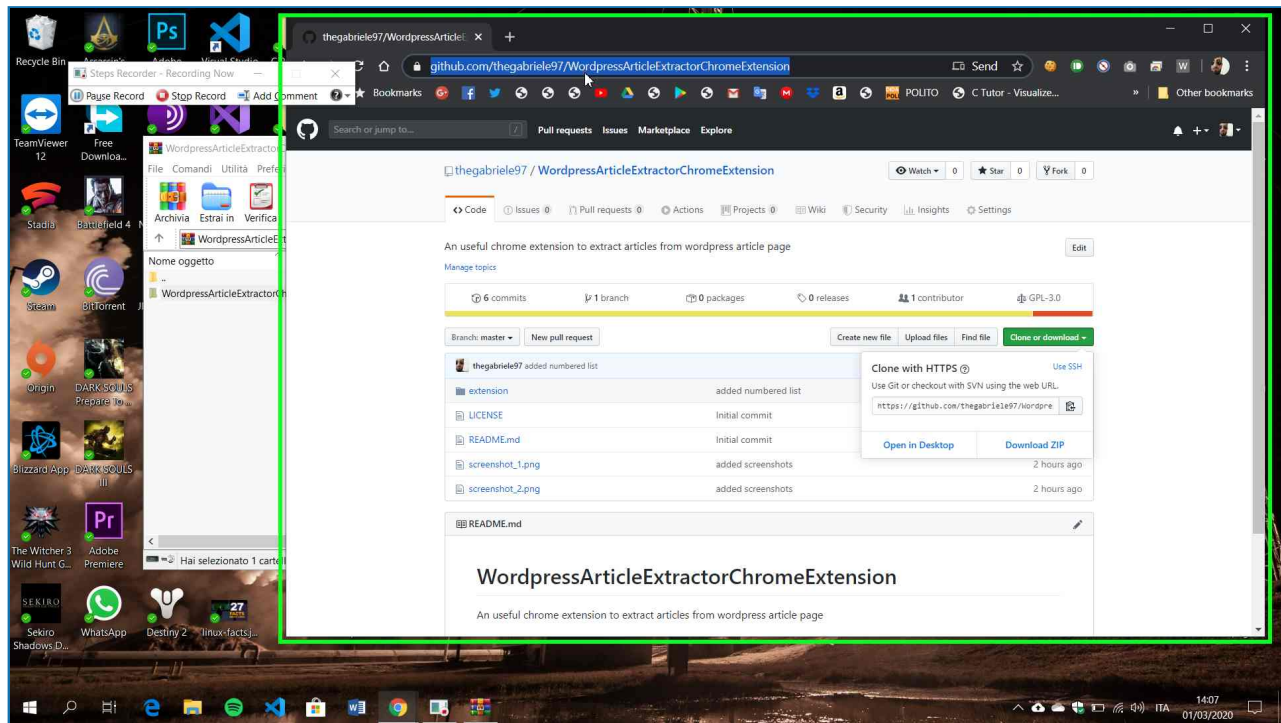


[Previous](#) [Next](#)**Step 11: (01/03/2020 14:07:05)** User left click on "Name (edit)" in "Sel"[Previous](#) [Next](#)**Step 12: (01/03/2020 14:07:06)** User left click on "Select Folder (button)" in "Sel"

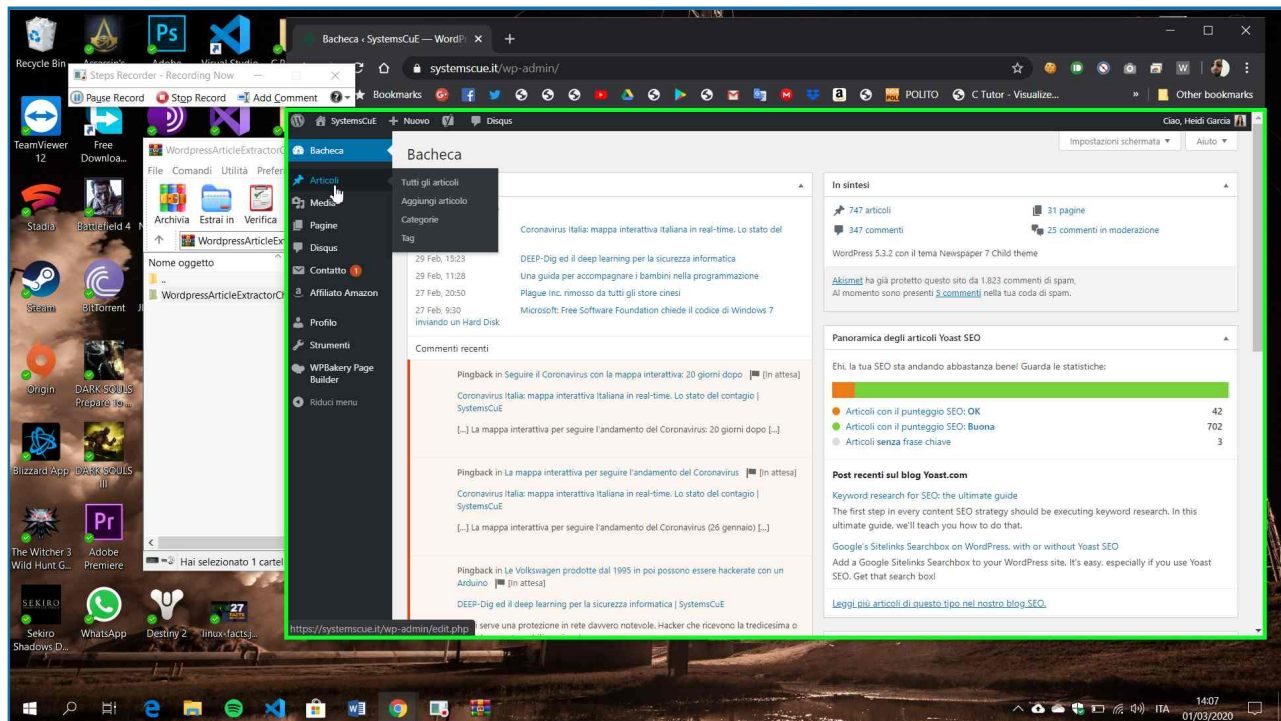
[Previous](#) [Next](#)**Step 13: (01/03/2020 14:07:11)** User left click on "Close (button)" in "Ext"[Previous](#) [Next](#)**Step 14: (01/03/2020 14:07:12)** User left click on "Address and search bar (edit)" in "the"

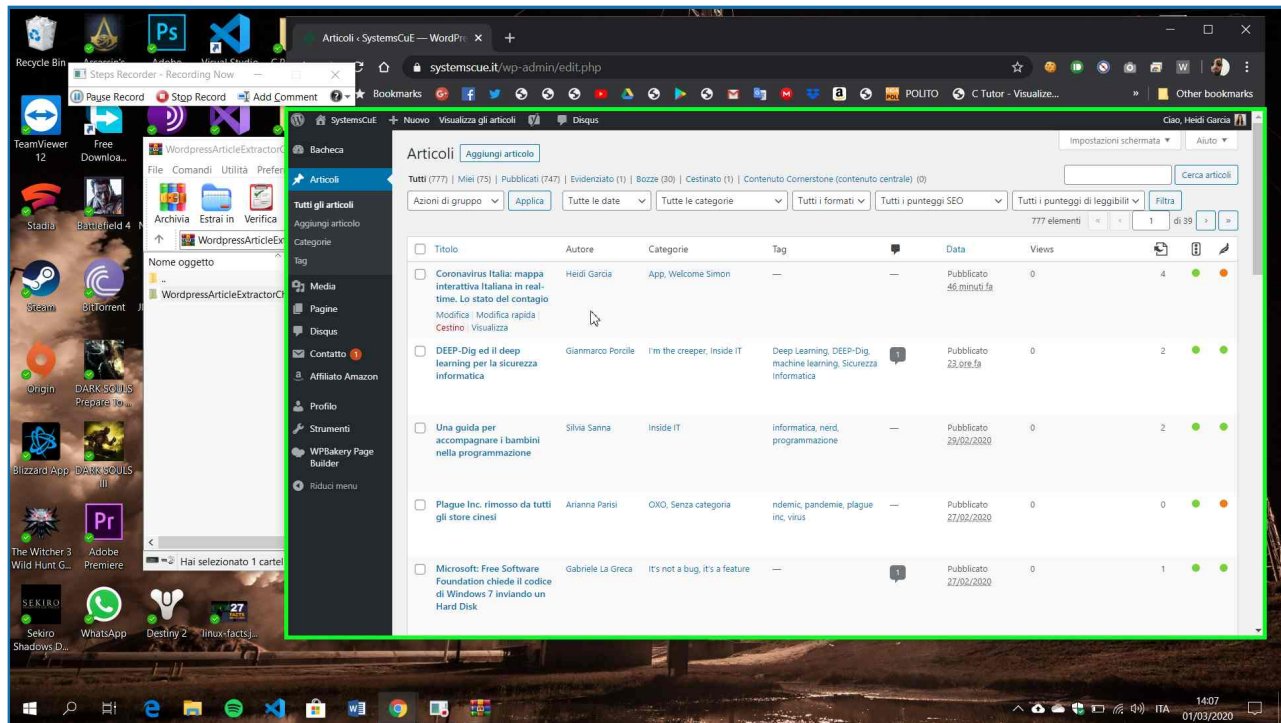
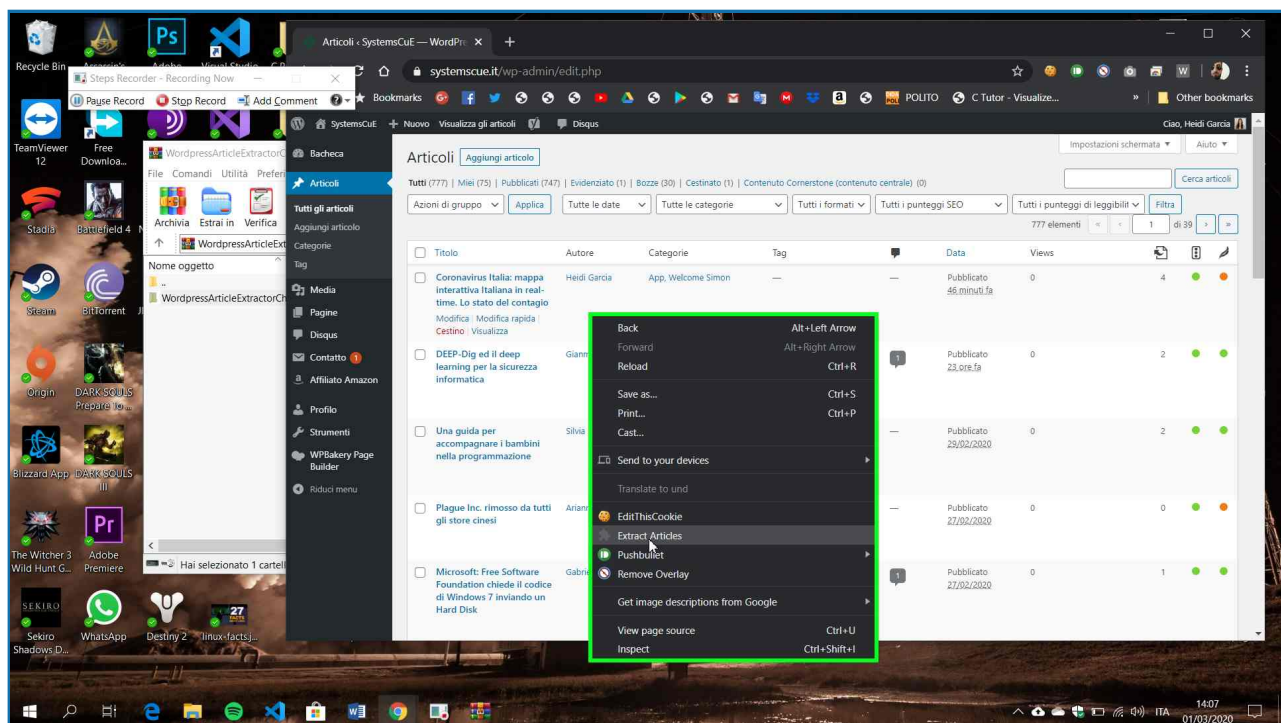
[Previous](#) [Next](#)

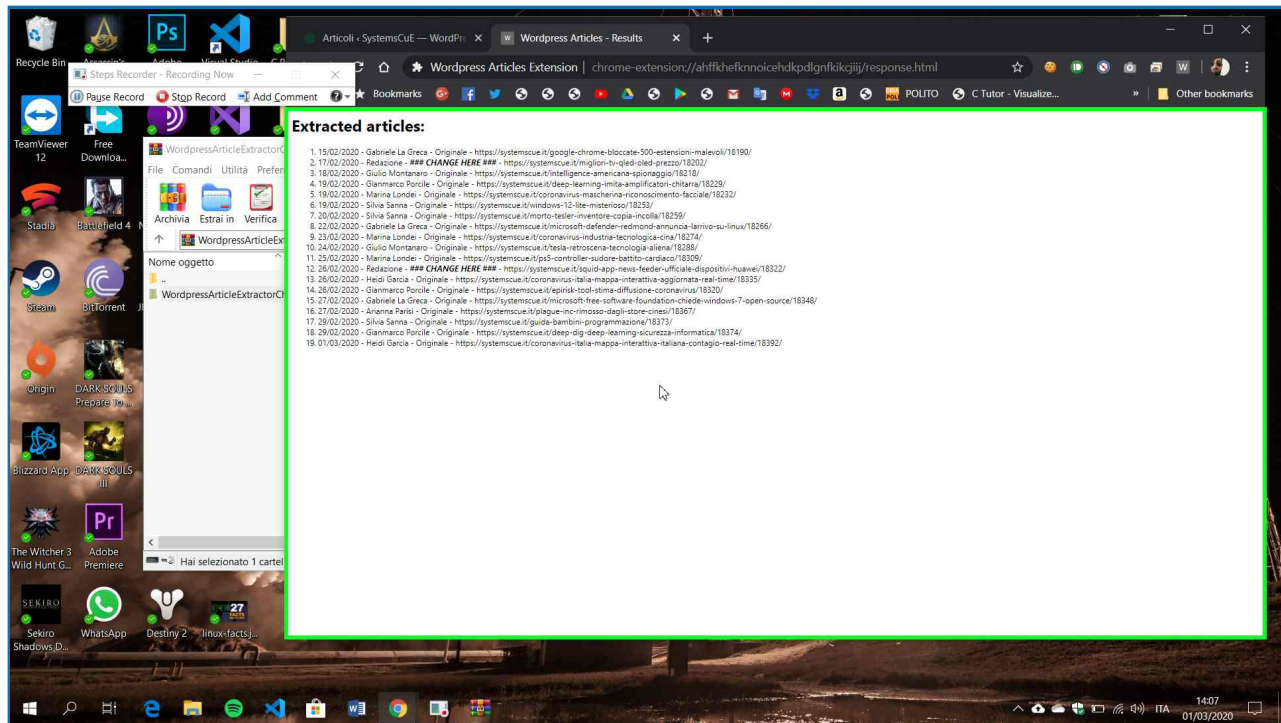
Step 15: (01/03/2020 14:07:13) User keyboard input on "thegabriele97/WordpressArticleExtractorChromeExtension: An useful chrome extension to extract articles from wordpress article page - Google Chrome (pane)" in "the" [... INVIO]


[Previous](#) [Next](#)

Step 16: (01/03/2020 14:07:17) User left click on "Articoli (text)" in "Bac"



[Previous](#) [Next](#)
Step 17: (01/03/2020 14:07:19) User right click in "Art"

[Previous](#) [Next](#)
Step 18: (01/03/2020 14:07:21) User left click on "Extract Articles (menu item)"


[Previous](#)**Step 19: (01/03/2020 14:07:24)** User left click on "Wordpress Articles - Results (document)" in "Wor"[Return to top of page...](#)**Additional Details**

The following section contains the additional details that were recorded.

These details help accurately identify the programs and UI you used in this recording.

This section may contain text that is internal to programs that only very advanced users or programmers may understand.

Please review these details to ensure that they do not contain any information that you would not like others to see.

Recording Session: 01/03/2020 14:06:39 - 14:07:26

Recorded Steps: 19, Missed Steps: 0, Other Errors: 0

Operating System: 18362.1.amd64fre.19h1_release.190318-1202 10.0.0.0.2.121

Step 1: User left click on "thegabriele97/WordpressArticleExtractorChromeExtension: An useful chrome extension to extract articles from wordpress article page (document)" in "the"

Program: Google Chrome, 80.0.3987.122, Google LLC, CHROME.EXE --FLAG-SWITCHES-BEGIN --FLAG-SWITCHES-END --ENABLE-AUDIO-SERVICE-SANDBOX --RESTORE-LAST-SESSION, CHROME.EXE

UI Elements: thegabriele97/WordpressArticleExtractorChromeExtension: An useful chrome extension to extract articles from wordpress article page, Chrome_RenderWidgetHostHWND,

thegabriele97/WordpressArticleExtractorChromeExtension: An useful chrome extension to extract articles from wordpress article page - Google Chrome, Chrome_WidgetWin_1

Step 2: User left click on "3 hours ago (item)" in "the"

Program: Google Chrome, 80.0.3987.122, Google LLC, CHROME.EXE --FLAG-SWITCHES-BEGIN --FLAG-SWITCHES-END --ENABLE-AUDIO-SERVICE-SANDBOX --RESTORE-LAST-SESSION, CHROME.EXE

UI Elements: 3 hours ago, thegabriele97/WordpressArticleExtractorChromeExtension: An useful chrome extension to extract articles from wordpress article page, Chrome_RenderWidgetHostHWND, thegabriele97/WordpressArticleExtractorChromeExtension: An useful chrome extension to extract articles from wordpress article page - Google Chrome, Chrome_WidgetWin_1

Step 3: User left click on "thegabriele97/WordpressArticleExtractorChromeExtension: An useful chrome extension to extract articles from wordpress article page - Google Chrome (pane)" in "the"

Program: Google Chrome, 80.0.3987.122, Google LLC, CHROME.EXE --FLAG-SWITCHES-BEGIN --FLAG-SWITCHES-END --ENABLE-AUDIO-SERVICE-SANDBOX --RESTORE-LAST-SESSION, CHROME.EXE

UI Elements: thegabriele97/WordpressArticleExtractorChromeExtension: An useful chrome extension to extract articles from wordpress article page - Google Chrome, Chrome_WidgetWin_1

Step 4: User mouse drag start on "WordpressArticleExtractorChromeExtension-master (edit)" in "Wor"

Program: WINRAR.EXE C:\USERS\GABRI\DOWNLOADS\WORDPRESSARTICLEEXTRACTORCHROMEEXTENSION-MASTER (2).ZIP, WINRAR.EXE

UI Elements: WordpressArticleExtractorChromeExtension-master, WordpressArticleExtractorChromeExtension-master, SysListView32, WordpressArticleExtractorChromeExtension-master (2).zip (copia di valutazione), WinRarWindow

Step 5: User mouse drag end

Program: Windows Explorer, 10.0.18362.1 (WinBuild.160101.0800), Microsoft Corporation, EXPLORER.EXE, EXPLORER.EXE

UI Elements: SysListView32, SHELLDLL_DefView, WorkerW

Step 6: User left click on "thegabriele97/WordpressArticleExtractorChromeExtension: An useful chrome extension to extract articles from wordpress article page - Google Chrome (pane)" in "the"

Program: Google Chrome, 80.0.3987.122, Google LLC, CHROME.EXE --FLAG-SWITCHES-BEGIN --FLAG-SWITCHES-END --ENABLE-AUDIO-SERVICE-SANDBOX --RESTORE-LAST-SESSION, CHROME.EXE

UI Elements: thegabriele97/WordpressArticleExtractorChromeExtension: An useful chrome extension to extract articles from wordpress article page - Google Chrome, Chrome_WidgetWin_1

Step 7: User left click on "Extensions (menu item)"

Program: Google Chrome, 80.0.3987.122, Google LLC, CHROME.EXE --FLAG-SWITCHES-BEGIN --FLAG-SWITCHES-END --ENABLE-AUDIO-SERVICE-SANDBOX --RESTORE-LAST-SESSION, CHROME.EXE

UI Elements: Extensions, More tools, More tools, Chrome_WidgetWin_2, thegabriele97/WordpressArticleExtractorChromeExtension: An useful chrome extension to extract articles from wordpress article page - Google Chrome, Chrome_WidgetWin_1

Step 8: User left click on "Developer mode (button)" in "Ext"

Program: Google Chrome, 80.0.3987.122, Google LLC, CHROME.EXE --FLAG-SWITCHES-BEGIN --FLAG-SWITCHES-END --ENABLE-AUDIO-SERVICE-SANDBOX --RESTORE-LAST-SESSION, CHROME.EXE

UI Elements: Developer mode, Extensions, Chrome_RenderWidgetHostHWND, Extensions - Google Chrome, Chrome_WidgetWin_1

Step 9: User left click on "Extensions (document)" in "Ext"

Program: Google Chrome, 80.0.3987.122, Google LLC, CHROME.EXE --FLAG-SWITCHES-BEGIN --FLAG-SWITCHES-END --ENABLE-AUDIO-SERVICE-SANDBOX --RESTORE-LAST-SESSION, CHROME.EXE

UI Elements: Extensions, Chrome_RenderWidgetHostHWND, Extensions - Google Chrome, Chrome_WidgetWin_1

Step 10: User left double click on "Name (edit)" in "Sel"

Program: Google Chrome, 80.0.3987.122, Google LLC, CHROME.EXE --TYPE=UTILITY --FIELD-TRIAL-HANDLE=1528,8497194864191616131,17728146866355843325,131072 --LANG=EN-US --NO-SANDBOX --ENABLE-

AUDIO-SERVICE-SANDBOX --MOJO-PLATFORM-CHANNEL-HANDLE=6288 /PREFETCH:8, CHROME.EXE
UI Elements: Name, UIProperty, WordpressArticleExtractorChromeExtension-master, UIItem, Items View, UIItemsView, Shell Folder View, DUIListView, Folder Layout Pane, Element, Explorer Pane, HWNDView, DUIViewWndClassName, Select the extension directory., #32770, Extensions - Google Chrome, Chrome_WidgetWin_1

Step 11: User left click on "Name (edit)" in "Sel"

Program: Google Chrome, 80.0.3987.122, Google LLC, CHROME.EXE --TYPE=UTILITY --FIELD-TRIAL-HANDLE=1528,8497194864191616131,17728146866355843325,131072 --LANG=EN-US --NO-SANDBOX --ENABLE-AUDIO-SERVICE-SANDBOX --MOJO-PLATFORM-CHANNEL-HANDLE=6288 /PREFETCH:8, CHROME.EXE
UI Elements: Name, UIProperty, extension, UIItem, Items View, UIItemsView, Shell Folder View, DUIListView, Folder Layout Pane, Element, Explorer Pane, HWNDView, DUIViewWndClassName, Select the extension directory., #32770, Extensions - Google Chrome, Chrome_WidgetWin_1

Step 12: User left click on "Select Folder (button)" in "Sel"

Program: Google Chrome, 80.0.3987.122, Google LLC, CHROME.EXE --TYPE=UTILITY --FIELD-TRIAL-HANDLE=1528,8497194864191616131,17728146866355843325,131072 --LANG=EN-US --NO-SANDBOX --ENABLE-AUDIO-SERVICE-SANDBOX --MOJO-PLATFORM-CHANNEL-HANDLE=6288 /PREFETCH:8, CHROME.EXE
UI Elements: Select Folder, Button, Select the extension directory., #32770, Extensions - Google Chrome, Chrome_WidgetWin_1

Step 13: User left click on "Close (button)" in "Ext"

Program: Google Chrome, 80.0.3987.122, Google LLC, CHROME.EXE --FLAG-SWITCHES-BEGIN --FLAG-SWITCHES-END --ENABLE-AUDIO-SERVICE-SANDBOX --RESTORE-LAST-SESSION, CHROME.EXE
UI Elements: Close, Extensions, Google Chrome, Extensions - Google Chrome, Chrome_WidgetWin_1

Step 14: User left click on "Address and search bar (edit)" in "the"

Program: Google Chrome, 80.0.3987.122, Google LLC, CHROME.EXE --FLAG-SWITCHES-BEGIN --FLAG-SWITCHES-END --ENABLE-AUDIO-SERVICE-SANDBOX --RESTORE-LAST-SESSION, CHROME.EXE
UI Elements: Address and search bar, Google Chrome, thegabriele97/WordpressArticleExtractorChromeExtension: An useful chrome extension to extract articles from wordpress article page - Google Chrome, Chrome_WidgetWin_1

Step 15: User keyboard input on "thegabriele97/WordpressArticleExtractorChromeExtension: An useful chrome extension to extract articles from wordpress article page - Google Chrome (pane)" in "the" [... INVIO]

Program: Google Chrome, 80.0.3987.122, Google LLC, CHROME.EXE --FLAG-SWITCHES-BEGIN --FLAG-SWITCHES-END --ENABLE-AUDIO-SERVICE-SANDBOX --RESTORE-LAST-SESSION, CHROME.EXE
UI Elements: thegabriele97/WordpressArticleExtractorChromeExtension: An useful chrome extension to extract articles from wordpress article page - Google Chrome, Chrome_WidgetWin_1

Step 16: User left click on "Articoli (text)" in "Bac"

Program: Google Chrome, 80.0.3987.122, Google LLC, CHROME.EXE --FLAG-SWITCHES-BEGIN --FLAG-SWITCHES-END --ENABLE-AUDIO-SERVICE-SANDBOX --RESTORE-LAST-SESSION, CHROME.EXE
UI Elements: Articoli, Articoli, Menù principale, Bacheca < SystemsCuE — WordPress, Chrome_RenderWidgetHostHWND, Bacheca < SystemsCuE — WordPress - Google Chrome, Chrome_WidgetWin_1

Step 17: User right click in "Art"

Program: Google Chrome, 80.0.3987.122, Google LLC, CHROME.EXE --FLAG-SWITCHES-BEGIN --FLAG-SWITCHES-END --ENABLE-AUDIO-SERVICE-SANDBOX --RESTORE-LAST-SESSION, CHROME.EXE
UI Elements:

Step 18: User left click on "Extract Articles (menu item)"

Program: Google Chrome, 80.0.3987.122, Google LLC, CHROME.EXE --FLAG-SWITCHES-BEGIN --FLAG-SWITCHES-END --ENABLE-AUDIO-SERVICE-SANDBOX --RESTORE-LAST-SESSION, CHROME.EXE
UI Elements: Extract Articles, Chrome_WidgetWin_2, Articoli < SystemsCuE — WordPress - Google Chrome, Chrome_WidgetWin_1

Step 19: User left click on "Wordpress Articles - Results (document)" in "Wor"

Program: Google Chrome, 80.0.3987.122, Google LLC, CHROME.EXE --FLAG-SWITCHES-BEGIN --FLAG-SWITCHES-END --
ENABLE-AUDIO-SERVICE-SANDBOX --RESTORE-LAST-SESSION, CHROME.EXE

UI Elements: Wordpress Articles - Results, Chrome_RenderWidgetHostHWND, Wordpress Articles - Results - Google
Chrome, Chrome_WidgetWin_1

[Return to top of page...](#)