

Total Sales
\$17.1M



Total boxes
1M



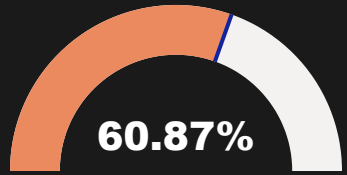
Total Shipments
3K



Total Costs
\$6.68M



Total Profit
\$10.40M



Bars

Bites

Other

Aus...

Can...

India

New
Zea...

UK

Total Sales

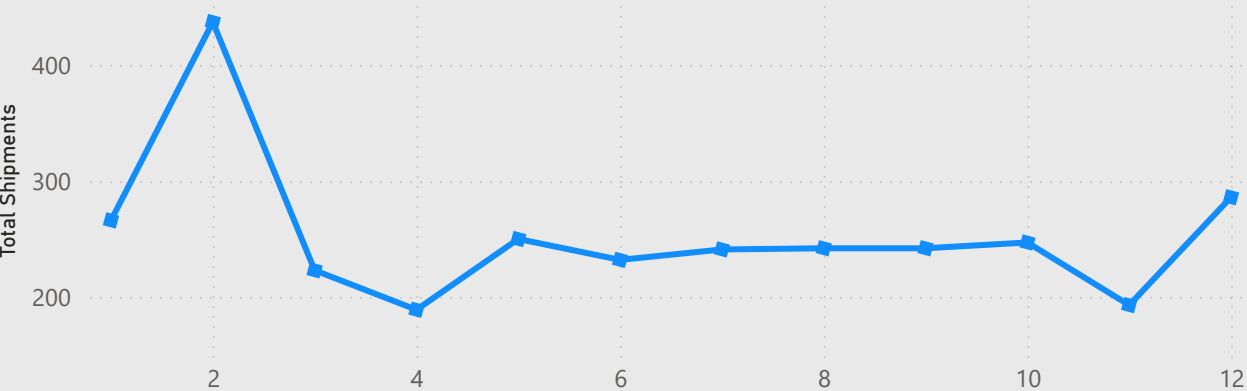
Total boxes

Total Shipments

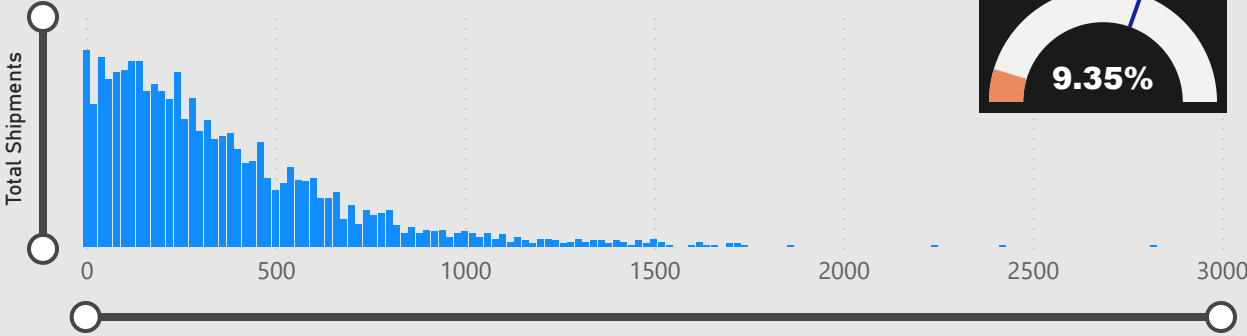
Total Costs

Total Profit

Total Shipments by Month



Total Shipments by Boxes



Sales Person

Sales

Profit

Profit%

Low Box Sale%

Andria Kimpton

\$674.4K

\$376.13K

55.77%

7.14%

Barr Faughny

\$695.8K

\$426.09K

61.23%

10.66%

Beverie Moffet

\$667.4K

\$348.79K

52.26%

10.92%

Brien Boise

\$726.9K

\$502.37K

69.11%

8.55%

Camilla Castle

\$685.5K

\$420.18K

61.30%

10.08%

Ches Bonnell

\$592.6K

\$295.01K

49.78%

8.20%

Curtice Advani

\$693.9K

\$412.17K

59.40%

8.80%

Dennison Crosswaite

\$664.5K

\$411.32K

61.90%

9.76%

Dotty Strutley

\$666.0K

\$385.93K

57.94%

5.93%

Gigi Bohling

\$666.8K

\$378.20K

56.72%

9.09%

Gunar Cockshoot

\$693.8K

\$446.65K

64.38%

12.50%

Husein Augar

\$710.9K

\$458.25K

64.46%

8.55%

Jan Morforth

\$682.4K

\$394.41K

57.80%

8.73%

Jehu Rudeforth

\$710.0K

\$454.51K

64.02%

6.50%

Kaine Padly

\$706.3K

\$451.38K

63.90%

9.76%