
Movie Recommendation Using Content-Based and Collaborative Filtering

JANAPATI MAHESH
Department of Computer Science
Indian Institutes of Technology-Dharwad
220010022@iitdh.ac.in

Abstract

In the rapidly evolving digital landscape, recommendation systems have emerged as crucial tools for enhancing user experiences and driving business success. This paper investigates the efficacy of various recommendation techniques for movie recommendation systems, focusing on both collaborative filtering methods such as Singular Value Decomposition (SVD) and Neural Collaborative Filtering (NCF), as well as content-based approaches including TF-IDF, Bag-of-Words, BERT, and BM25. We present empirical evidence to illustrate the effectiveness of these techniques in providing personalized recommendations tailored to user preferences. By evaluating the performance of these methods, we aim to shed light on their strengths and limitations, offering insights into how they can be optimized to improve user satisfaction and engagement in today's highly competitive digital landscape.

1 Introduction

Recommendation systems have become integral components of modern digital platforms, addressing the challenge of information overload and helping users discover relevant content amidst vast amounts of available data. In this context, the development of effective movie recommendation systems holds significant importance. With the proliferation of streaming services and the abundance of movie choices, users often face difficulty in finding films that match their preferences and interests. This paper aims to explore and evaluate various recommendation techniques for movie recommendation systems, with the goal of enhancing user satisfaction and engagement.

Motivation:

The motivation for pursuing this problem stems from the increasing reliance on digital platforms for entertainment consumption and the need to provide personalized experiences to users. As the number of available movies continues to grow, it becomes crucial to assist users in navigating this vast content library and finding films that align with their tastes. By developing robust movie recommendation systems, we aim to streamline the content discovery process, improve user retention, and ultimately enhance the overall user experience on digital streaming platforms.

Background:

Traditionally, movie recommendation systems have relied on collaborative filtering techniques, leveraging user-item interactions to generate recommendations. While effective, these methods may overlook the intrinsic characteristics of movies and fail to capture subtle nuances in user preferences. Content-based filtering approaches offer a complementary solution by analyzing the

attributes of movies and matching them to user preferences. By combining collaborative and content-based techniques, we can create more accurate and personalized recommendations tailored to individual user tastes.

CS230: Deep Learning, Winter 2018, Stanford University, CA. (LateX template borrowed from NIPS 2017.)

Input and Output:

The input to our algorithm consists of various attributes associated with movies, such as genre, director, actors, release year, and user viewing history. Additionally, user-specific information, including past interactions with movies and explicit feedback, is also considered as input. We then employ a combination of machine learning and natural language processing techniques, including neural networks, TF-IDF, Bag-of-Words, BERT, and BM25, to process the input data and generate personalized movie recommendations. The output of our algorithm is a ranked list of recommended movies tailored to each user's preferences, thereby facilitating seamless content discovery and enhancing user engagement on digital platforms.

2 Related Work

In the realm of movie recommendation systems, existing literature can be categorized into collaborative filtering (CF) and content-based filtering (CBF) approaches. Collaborative filtering methods, such as matrix factorization and neighborhood-based techniques, leverage user-item interactions to generate recommendations. On the other hand, content-based methods analyze the intrinsic attributes of movies, such as genre, actors, and plot keywords, to make personalized suggestions.

One seminal work in collaborative filtering is the Netflix Prize competition, which spurred advancements in matrix factorization techniques like Singular Value Decomposition (SVD) and its variants. While effective in capturing latent user preferences, CF approaches often suffer from the cold-start problem, where new users or items lack sufficient interaction data for accurate recommendations. Additionally, scalability issues may arise with large datasets due to the computational complexity of matrix factorization algorithms.

Content-based recommendation systems, such as those based on TF-IDF, Bag-of-Words, and more recently, deep learning models like BERT, alleviate the cold-start problem by relying on item attributes rather than user interactions. These methods excel in recommending niche or lesser-known movies based on their content characteristics. However, they may struggle to capture complex user preferences and serendipitous recommendations that collaborative filtering methods can provide.

Recent research has also explored hybrid approaches that combine collaborative and content-based techniques to leverage the strengths of both methods. For instance, some studies have proposed cascading models that use collaborative filtering to generate initial recommendations, which are then refined using content-based features to improve relevance. However, integrating multiple recommendation approaches may introduce additional complexity and require careful parameter tuning.

Our work builds upon this body of research by investigating the effectiveness of various recommendation techniques, including collaborative filtering with Singular Value Decomposition (SVD), Neural Collaborative Filtering (NCF), and content-based methods such as TF-IDF, Bag-of-Words, BERT, and BM25, for movie recommendation systems. By evaluating the strengths and weaknesses of these approaches and proposing novel strategies for combining them, we aim to enhance the accuracy and relevance of movie recommendations tailored to individual user preferences.

3 Dataset and Features

3.1 Data Analysis

The MovieLens 25M Dataset provides a comprehensive collection of user ratings and tagging activity for movies, offering valuable insights into movie preferences and user interactions. Here's a detailed summary of the dataset features and characteristics:

Rating Data: The dataset consists of 25,000,095 user ratings for 62,423 movies. Ratings are provided on a 5-star scale with half-star increments and are timestamped, allowing for temporal analysis of user preferences.

Tagging Activity: Users have applied 1,093,360 tags to the movies, enabling descriptive categorization and annotation based on user preferences or characteristics. Tags offer additional metadata for enhanced movie understanding and recommendation.

Temporal Scope: Spanning from January 9, 1995, to November 21, 2019, the dataset captures longterm trends and evolving user preferences over a significant time period. This temporal scope enables the analysis of changing movie preferences and user behavior.

User Information: User data is anonymized, with each user represented by a unique identifier (userId). Demographic information is not included in the dataset, focusing solely on user interactions with movies.

Movie Information: Each movie is identified by a unique identifier (movieId) and includes metadata such as title, genres, and release year. Genres are categorized into a predefined list of categories, offering insights into the content and themes of each movie.

Linkages to External Sources: The dataset provides identifiers (imdbId, tmdbId) linking to external sources like IMDb and The Movie Database (TMDb), facilitating cross-referencing and additional data retrieval for enriched movie information.

Tag Genome: The dataset incorporates a tag genome structure containing tag relevance scores for movies, enabling nuanced analysis of movie properties and user-contributed content. This tag genome enhances the understanding of movie characteristics and user preferences.

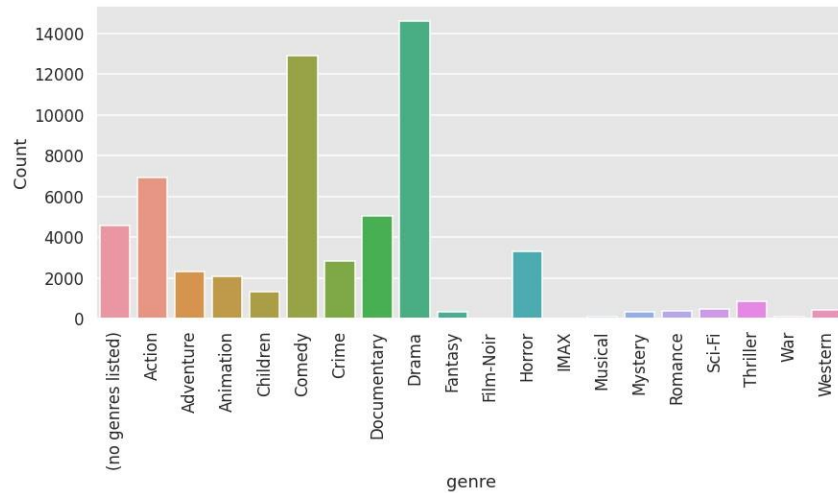


Figure 1: Distribution of Movies Based on Genre

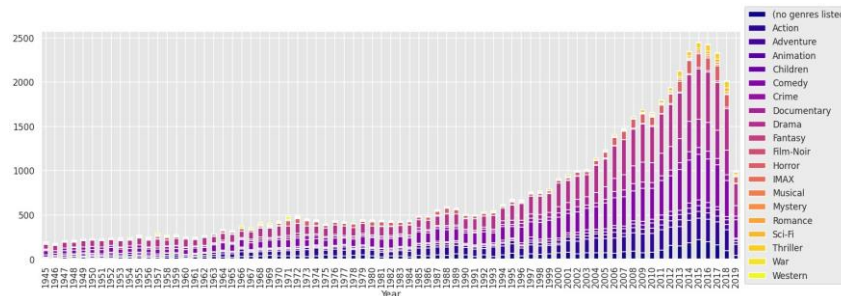


Figure 2: Bar Graph Illustrating The Number of Movies Produced in Various Genres from 1910 to 2020

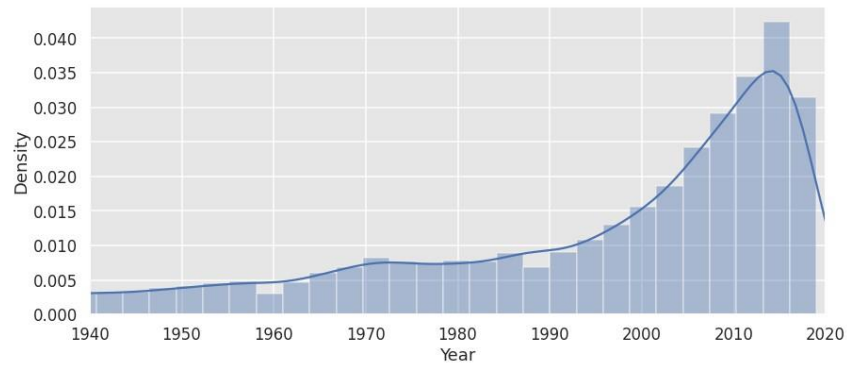


Figure 3: Density of Movies Released in Each Year

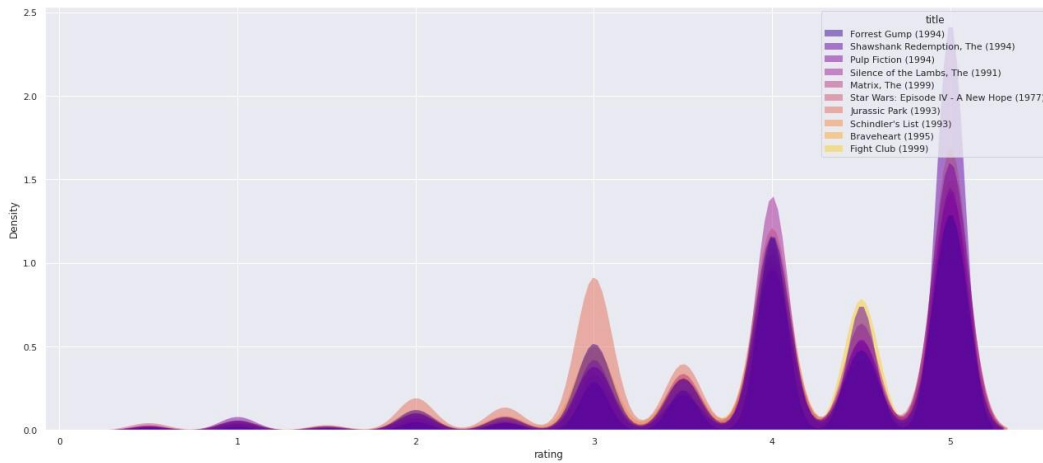


Figure 4: Density Plot of Movie Ratings

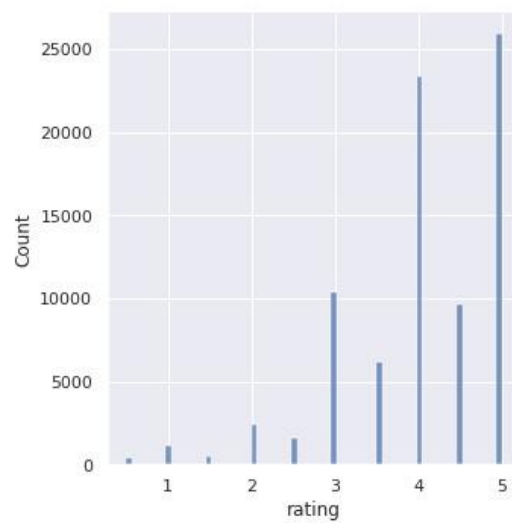


Figure 5: Count of Movies for Each Rating (Ranging From(0-5))

3.2 Data Preprocessing

Data preprocessing is a crucial step in preparing the raw dataset for subsequent analysis and modeling. In this subsection, we outline the various preprocessing steps applied to the movie dataset to extract meaningful features and ensure data quality.

3.2.1 Data Loading and Inspection

The first step involves loading the raw dataset into memory and performing initial inspection to understand its structure and identify any potential issues.

3.2.2 Data Cleaning

Data cleaning is essential to handle missing values, inconsistent formats, and other anomalies that may affect the quality of the analysis.

3.2.3 Data Integration

To integrate relevant information from multiple datasets, we merged the dataframes using common identifiers. This step ensures that each observation contains all relevant features for analysis.

3.2.4 Extraction

We extracted the top 3 cast members from the cast information column for each movie. This extraction is crucial as the cast members often play significant roles in shaping the movie's appeal and narrative.

Additionally, we extracted the top 3 crew members, including the Director, Producer, and Screenwriter, from the crew information column for each movie. These roles are fundamental in orchestrating the creative and logistical aspects of filmmaking.

Furthermore, we identified the production entities involved in the creation of each movie. Understanding the production companies behind the films provides insights into the resources, expertise, and vision contributing to their production.

These extraction processes are essential as they complement other key features such as the overview, genre of the movie, and keywords. Together, they offer a comprehensive understanding of the movie's composition, creative team, and production context.

3.2.5 Feature Engineering (Combining Columns):

Having extracted pertinent information such as the top 3 cast members, key crew roles (Director, Producer, Screenwriter), and production entities, the next step was to amalgamate these elements into a unified representation.

This consolidation process involved creating a single column, termed 'movietags' or 'characteristics', wherein the extracted details were merged. By incorporating data from diverse sources including cast, crew, and production, alongside essential descriptors like movie overview, genre, and keywords, we synthesized a comprehensive profile for each movie.

This amalgamated column serves as a rich reservoir of information, encapsulating not only the creative and logistical personnel behind the scenes but also the thematic and contextual facets of the movie itself. Such a consolidated view facilitates streamlined analysis and enables a holistic understanding of each film's unique attributes.

3.2.6 Text Preprocessing

In the text preprocessing stage, we applied several techniques to refine the column, ensuring its quality and consistency for further analysis.

Firstly, we tokenized the text data within the combined column, breaking it down into individual words. This step enables a granular examination of the textual content, facilitating subsequent processing.

Subsequently, we converted all words to lowercase to maintain uniformity and avoid discrepancies arising from variations in capitalization.

Next, we lemmatized the words to their base forms, thereby reducing inflectional forms and simplifying the vocabulary. This aids in standardizing the text and improving the effectiveness of subsequent analysis.

Furthermore, we removed noise from the text data, including extraneous elements such as HTML tags and non-alphabetic characters. This ensures that only meaningful textual content is retained for analysis.

Additionally, we eliminated stopwords, which are commonly occurring words that typically do not convey significant semantic meaning. By filtering out these words, we focus on the more salient aspects of the text.

Finally, we addressed negations by replacing them with their antonyms where applicable. This semantic adjustment helps to preserve the intended meaning of the text and enhances its interpretability.

Through these preprocessing steps, we enhanced the quality, consistency, and semantic integrity, laying a solid foundation for subsequent analysis and modeling tasks.

4 Methods

In this section, we describe the learning algorithms and text processing techniques used in our analysis. We cover the following methods:

4.1 Bag-of-Words (BoW)

The Bag-of-Words (BoW) approach is a fundamental technique in natural language processing (NLP) that simplifies textual data by representing documents as vectors of word counts. In BoW, each document in the corpus is treated as a "bag" of words, where the order and structure of the words are disregarded. Instead, BoW focuses solely on the presence and frequency of individual words within the document.

Vector Representation

To represent a document using BoW, a fixed-size vector is created, with each dimension corresponding to a unique word in the vocabulary of the entire corpus. The value of each dimension is determined by the frequency of the corresponding word in the document. For example, if the vocabulary consists of 10,000 unique words, then each document will be represented as a 10,000-dimensional vector, where each dimension represents the count of a specific word in the document.

Significance in Natural Language Processing

The simplicity of the BoW approach makes it widely applicable in various NLP tasks, including text classification, sentiment analysis, document clustering, and information retrieval. Despite its simplicity, BoW has proven to be effective in capturing the topical content and distinguishing features of documents, enabling machines to analyze and interpret textual data efficiently.

Objective

By transforming textual movie descriptions into numerical vectors using BoW, our objective is to create a content-based representation of movies in the recommendation system. This representation allows us to quantify the textual content of movies and compare their similarity based on the words they contain.

Benefits

Through the utilization of BoW, we can effectively capture the semantic content of movies and recommend similar movies to users based on their textual descriptions. BoW enables us to extract key features from movie plots, genres, and other textual metadata, improving the accuracy and

relevance of recommendations. Additionally, BoW-based representations are scalable and computationally efficient, making them suitable for large-scale movie recommendation systems.

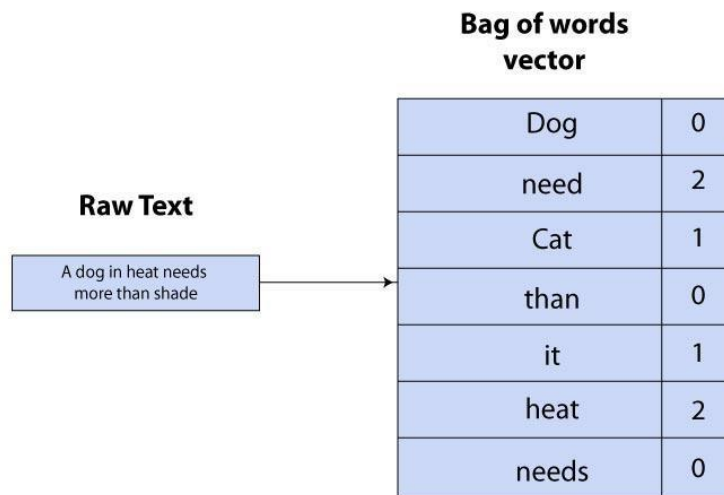


Figure 6: Bag of Words

4.2 Term Frequency-Inverse Document Frequency (TF-IDF)

Term Frequency-Inverse Document Frequency (TF-IDF) is another widely used technique in natural language processing (NLP) for representing textual data. Like the Bag-of-Words (BoW) approach, TF-IDF aims to convert text documents into numerical vectors for analysis. However, TF-IDF considers not only the frequency of words in a document but also their importance in the context of the entire corpus.

Vector Representation

In TF-IDF, each document is represented as a vector, where each dimension corresponds to a unique word in the vocabulary. However, unlike BoW, where the value of each dimension represents the frequency of the corresponding word, the value in TF-IDF is determined by both the term frequency (TF) and the inverse document frequency (IDF) of the word.

Term Frequency (TF): This measures the frequency of a word in a document. It is calculated as the ratio of the number of times a word appears in a document to the total number of words in the document.

Inverse Document Frequency (IDF): This measures the importance of a word in the entire corpus. It is calculated as the logarithm of the ratio of the total number of documents to the number of documents containing the word.

The TF-IDF value of a word in a document is the product of its TF and IDF scores.

Significance in Natural Language Processing

TF-IDF addresses some of the limitations of the BoW approach by considering the rarity of words across documents. Words that occur frequently in a particular document but rarely in the rest of the corpus are given higher importance, while common words that appear in many documents are downweighted.

Objective

Similar to BoW, the objective of using TF-IDF in NLP tasks is to create numerical representations of text documents that capture their semantic content. These representations allow for efficient comparison and analysis of documents based on their textual content.

Benefits

TF-IDF offers several advantages over BoW, including:

- **Term Importance:** TF-IDF considers the importance of terms not just within individual documents but also across the entire corpus, leading to more meaningful representations.
- **Discriminative Power:** Rare terms that are highly specific to certain documents or topics are given higher weights, allowing for better discrimination between documents.
- **Reduced Impact of Common Words:** Common words such as "the", "is", etc., which may not carry much semantic meaning, are downweighted in TF-IDF representations, reducing their impact on similarity measures.
- **Improved Performance:** TF-IDF often leads to improved performance in NLP tasks compared to simple BoW representations, especially in tasks where term rarity is important.
- **Flexibility:** TF-IDF allows for flexibility in tuning parameters such as smoothing techniques, IDF calculations, etc., to adapt to different corpora and tasks.

In summary, TF-IDF provides a more sophisticated approach to text representation compared to BoW, considering both term frequency and document frequency to capture the semantic content of documents more effectively. This makes it particularly useful in tasks such as information retrieval, document classification, and content-based recommendation systems.

4.2.1 TF-IDF Formula:

$$\mathbf{tf}(t, d) = \frac{f_d(t)}{\max_{w \in d} f_d(w)}$$

$$\mathbf{idf}(t, D) = \ln \left(\frac{|D|}{|\{d \in D : t \in d\}|} \right)$$

$$\mathbf{tfidf}(t, d, D) = \mathbf{tf}(t, d) \cdot \mathbf{idf}(t, D)$$

$$\mathbf{tfidf}'(t, d, D) = \frac{\mathbf{idf}(t, D)}{|D|} + \mathbf{tfidf}(t, d, D)$$

$f_d(t)$:= frequency of term t in document d

D := corpus of documents

Figure 7: BM25

4.3 Best Match25(BM25)

BM25, short for Best Matching 25, is a ranking function used for information retrieval tasks. It is an extension of the TF-IDF approach that addresses some of its limitations, particularly in the context of search engines and document retrieval systems.

Key Components

BM25 considers three key components in its ranking function:

1. Term Frequency (TF): Similar to TF-IDF, BM25 considers the frequency of a term in a document. However, it uses a modified term frequency function that adjusts for document length, aiming to alleviate the impact of document length on term frequency.
2. Inverse Document Frequency (IDF): Like TF-IDF, BM25 incorporates IDF to measure the rarity of terms across the corpus. However, BM25 employs a saturation function to prevent IDF scores from becoming too large, ensuring robustness in extreme cases.
3. Document Length Normalization: BM25 includes a document length normalization factor to account for variations in document lengths. This normalization helps in mitigating the bias towards longer documents that may occur in TF-based ranking methods.

Advantages

BM25 offers several advantages over traditional TF-IDF and other ranking functions:

- Robustness: BM25 is more robust to variations in document length and corpus characteristics compared to TF-IDF, making it suitable for diverse datasets.
- Efficiency: The computational complexity of BM25 is relatively lower compared to more complex ranking functions, making it efficient for large-scale information retrieval systems.
- Flexibility: BM25 includes tunable parameters that allow for customization according to specific retrieval tasks and datasets, providing flexibility in optimization.
- Empirical Performance: BM25 has shown empirically superior performance in many information retrieval benchmarks compared to TF-IDF and other ranking methods, making it a popular choice in practice.

Application

BM25 is commonly used in search engines, document retrieval systems, and recommendation engines to rank documents based on their relevance to user queries or information needs. Its robustness, efficiency, and empirical performance make it a preferred choice in various real-world applications involving large text corpora.

In summary, BM25 extends the traditional TF-IDF approach by addressing its limitations and offering improved robustness and efficiency in ranking documents for information retrieval tasks. Its flexibility and empirical performance make it a valuable tool in the field of natural language processing and text retrieval.

$$BM25 = \sum_{t \in q} \log \left[\frac{N}{df(t)} \right] \cdot \frac{(k_1 + 1) \cdot tf(t, d)}{k_1 \cdot \left[(1 - b) + b \cdot \frac{dl(d)}{dl_{avg}} \right] + tf(t, d)}$$

- k_1, b – parameters
- $dl(d)$ – length of document d
- dl_{avg} – average document length

Figure 8: TF-IDF

4.4 BERT (Bidirectional Encoder Representations from Transformers)

BERT, short for Bidirectional Encoder Representations from Transformers, is a state-of-the-art language representation model in natural language processing (NLP). It has revolutionized various NLP tasks by capturing contextual information bidirectionally and achieving superior performance on a wide range of benchmarks.

Key Features

BERT incorporates several key features that contribute to its effectiveness:

- **Bidirectional Contextual Representation:** BERT utilizes a transformer architecture, which allows it to capture contextual information from both left and right contexts in a sentence bidirectionally. This bidirectional approach helps in understanding the full context of a word or phrase.
- **Pretraining on Large Corpora:** BERT is pretrained on large-scale text corpora using unsupervised learning objectives, such as masked language modeling (MLM) and next sentence prediction (NSP). This pretraining process enables BERT to learn rich and generalpurpose language representations.
- **Fine-Tuning for Specific Tasks:** After pretraining, BERT can be fine-tuned on taskspecific datasets using supervised learning techniques. Fine-tuning allows BERT to adapt its representations to the nuances of specific tasks, resulting in further performance improvements.
- **Contextualized Embeddings:** BERT produces contextualized word embeddings, where the representation of each word is sensitive to its context within the sentence. This contextualization enables BERT to capture subtle semantic relationships and nuances in language.

Advantages

BERT offers several advantages over traditional language models and feature-based approaches:

- **Contextual Understanding:** BERT captures deep contextual information, allowing it to understand the nuances of language and perform well on a wide range of NLP tasks, including text classification, question answering, and named entity recognition.
- **Multilingual Support:** BERT has been pretrained on multilingual corpora, enabling it to understand and generate text in multiple languages without the need for language-specific models.
- **Transfer Learning:** BERT's pretrained representations can be fine-tuned on small or domain-specific datasets, leveraging transfer learning to achieve state-of-the-art performance on various tasks with limited annotated data.
- **Open-Source Implementation:** BERT is available as an open-source model, with pretrained weights and implementations in popular deep learning frameworks such as TensorFlow and PyTorch, making it accessible to researchers and practitioners.

Application

BERT has been successfully applied in various NLP applications, including sentiment analysis, document classification, machine translation, and conversational AI. Its ability to capture rich contextual information and its flexibility in fine-tuning make it a versatile tool for solving a wide range of language understanding tasks.

In summary, BERT represents a significant advancement in NLP, offering state-of-the-art performance on diverse tasks by leveraging bidirectional contextual representations and transfer learning techniques. Its widespread adoption and continued research have made it a cornerstone in modern NLP systems.

4.5 Singular Value Decomposition (SVD)

Singular Value Decomposition (SVD) is a mathematical technique used in various fields, including natural language processing (NLP), for dimensionality reduction and latent semantic analysis. In the context of NLP, SVD is often applied to represent textual data in a lower-dimensional space while preserving the semantic relationships between words or documents.

Matrix Representation

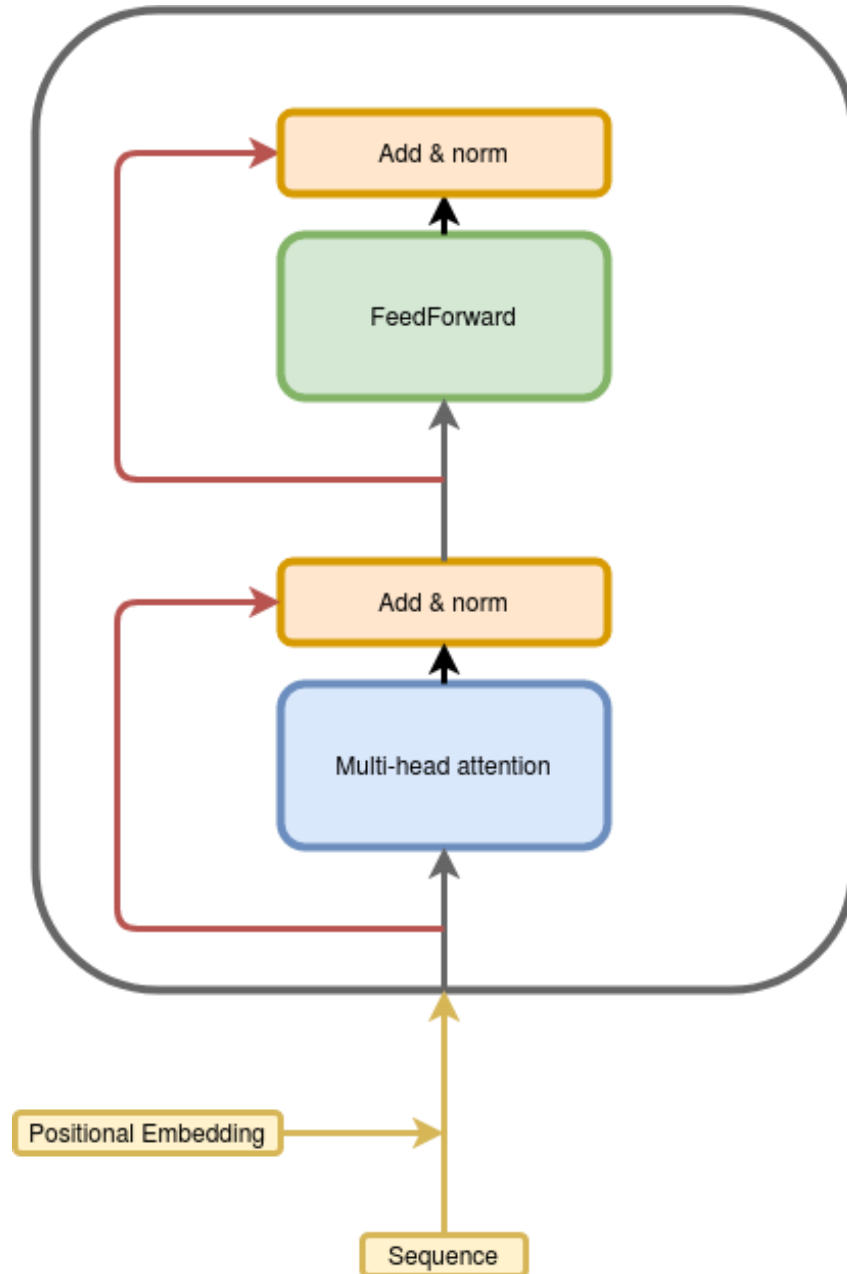


Figure 9: Bert

In NLP, SVD is commonly applied to a term-document matrix or a word-context matrix. In a term-document matrix, each row represents a term (word), each column represents a document, and the entries denote the frequency of the term in the corresponding document. Similarly, in a word-context matrix, each row and column represent words, and the entries represent co-occurrence frequencies within a context window.

Dimensionality Reduction SVD decomposes the original matrix A into three matrices:

- U represents the left singular vectors.
- Σ contains the singular values along the diagonal.
- V^T represents the right singular vectors.

Latent Semantic Analysis

In NLP, SVD is often used for latent semantic analysis (LSA), where the reduced-dimensional representation captures the underlying semantic structure of the textual data. This allows for tasks such as document clustering, information retrieval, and concept extraction.

Benefits

SVD offers several advantages in NLP:

- **Dimensionality Reduction:** SVD reduces the dimensionality of the data while retaining important semantic information, making it computationally efficient for large datasets.
- **Semantic Similarity:** The reduced-dimensional space captures semantic relationships between words or documents, enabling tasks such as similarity measurement and clustering.
- **Noise Reduction:** SVD helps in filtering out noise and irrelevant information, focusing on the most salient features of the data.
- **Interpretability:** The reduced-dimensional representation obtained through SVD often has interpretable semantic dimensions, allowing for better understanding of the underlying structure of the data.

Overall, SVD is a powerful technique in NLP for dimensionality reduction and latent semantic analysis, enabling efficient processing and analysis of textual data.

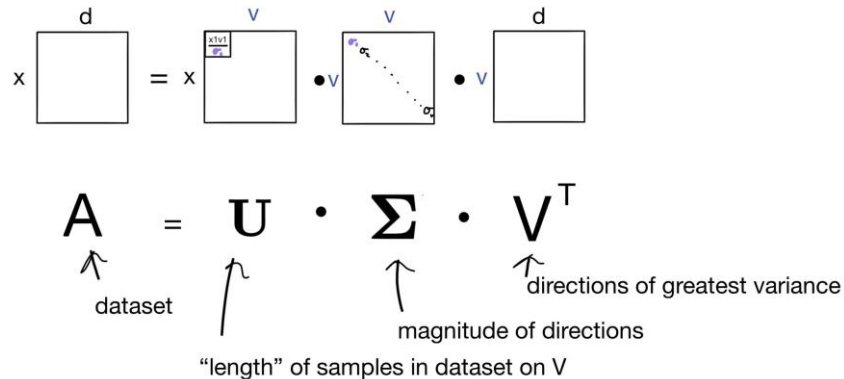


Figure 10: SVD

4.6 Neural Collaborative Filtering (NCF)

Neural Collaborative Filtering (NCF) is a state-of-the-art technique used in recommendation systems for personalized content recommendations. Unlike traditional collaborative filtering methods that rely on matrix factorization techniques such as Singular Value Decomposition (SVD), NCF leverages neural networks to learn embeddings of users and items, capturing complex user-item interactions.

Matrix Factorization vs. Neural Networks

While matrix factorization methods like SVD are effective in capturing latent factors in user-item interactions, they may struggle with modeling non-linear relationships and complex patterns in the data. NCF addresses this limitation by employing neural networks, which are capable of learning intricate feature representations from the data.

Architecture

NCF typically consists of two main components: the embedding layer and the neural network layers. The embedding layer maps users and items to low-dimensional latent vectors, capturing their respective representations. These embeddings are then fed into neural network layers, which learn the interactions between users and items to predict ratings or preferences.

Training

NCF is trained using pairs of user-item interactions along with their corresponding ratings or preferences. The model learns to minimize a loss function, such as mean squared error or binary crossentropy, by adjusting the embeddings and neural network parameters through backpropagation.

Benefits

NCF offers several advantages over traditional collaborative filtering methods:

- **Flexibility:** Neural networks can capture complex user-item interactions, including nonlinear relationships and contextual information, leading to more accurate recommendations.
- **Scalability:** NCF can handle large-scale datasets efficiently by leveraging parallel processing capabilities of modern hardware and distributed computing frameworks.
- **Personalization:** By learning embeddings of users and items, NCF provides personalized recommendations tailored to individual preferences, improving user satisfaction and engagement.
- **Cold Start:** NCF can effectively address the cold start problem, where new users or items have limited interaction history, by leveraging auxiliary information or content-based features.

4.7 Cosine Similarity

Cosine similarity is a measure used to determine the similarity between two vectors in a vector space. In the context of natural language processing (NLP), cosine similarity is often used to quantify the similarity between document vectors.

Given two vectors **a** and **b** representing documents, cosine similarity $similarity(\mathbf{a}, \mathbf{b})$ is calculated as:

$$similarity(\mathbf{a}, \mathbf{b}) = \frac{\mathbf{a} \cdot \mathbf{b}}{\|\mathbf{a}\| \|\mathbf{b}\|}$$

where $\mathbf{a} \cdot \mathbf{b}$ denotes the dot product of the vectors, and $\|\mathbf{a}\|$ and $\|\mathbf{b}\|$ denote the Euclidean norms of the vectors.

Cosine similarity produces a value between -1 and 1, where 1 indicates that the two vectors are identical in direction, 0 indicates orthogonality (no similarity), and -1 indicates they are opposite in direction.

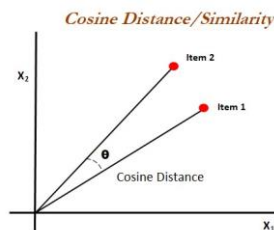


Figure 11: Cosine Similarity

4.8 K-Nearest Neighbors (KNN)

K-nearest neighbors (KNN) is a simple yet effective algorithm used for classification and regression tasks, as well as in recommendation systems. In the context of recommendation systems in NLP, KNN is often used in conjunction with cosine similarity to provide recommendations based on textual similarities.

Given a query document and a corpus of documents represented as vectors, the KNN algorithm identifies the K nearest neighbors to the query document based on their cosine similarity scores. The value of K is a hyperparameter that needs to be predefined.

Once the K nearest neighbors are identified, they can be used to provide recommendations to the user. For example, in a movie recommendation system, the K nearest movies to the query movie can be recommended to the user based on their textual similarities.

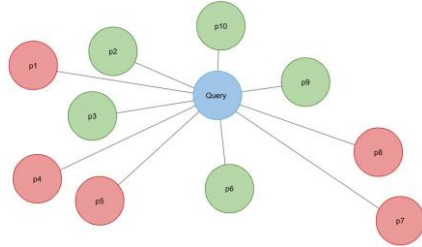


Figure 12: KNN

5 Results and Observations

Measuring the accuracy of recommendations in a movie recommendation system presents a unique challenge due to the inherently subjective nature of individual tastes and preferences. Unlike traditional classification or regression tasks where predictions can be objectively evaluated against ground truth labels, the effectiveness of recommendations hinges on their ability to align with users' diverse and often nuanced tastes. What one user considers a perfect recommendation may not resonate with another, making it challenging to establish a universally applicable metric for accuracy. Moreover, users' preferences may evolve over time, influenced by factors such as mood, context, or external influences, further complicating the assessment of recommendation quality. Additionally, users often have implicit preferences or latent interests that they may not articulate explicitly, making it difficult to capture their true preferences solely based on explicit feedback. Furthermore, users may have different expectations or criteria for what constitutes a satisfactory recommendation, making it challenging to define a single measure of accuracy that encapsulates the diverse range of user experiences. Therefore, while traditional metrics like precision or recall may provide some insight into recommendation performance, they may not fully capture the multifaceted nature of user satisfaction and relevance.

5.1 Observation on Using Different Methods

Throughout this, we have discerned the advantages and disadvantages of each method employed.

Table 1: Observation on Bag of Words, TF-IDF, BM25, and BERT

Technique	Pros	Cons
-----------	------	------

Bag of Words	<ul style="list-style-type: none"> • Simplicity and explainability: Easy to understand and implement • Ease of implementation: Requires minimal preprocessing (text cleaning and tokenization), making it quick and easy to implement • Scalability: Scales well for a large number of documents both in terms of space and compute 	<ul style="list-style-type: none"> • Insensitivity to word order and grammatical structure: Cannot capture the relationships between words in a sentence and the meaning they convey • Limited semantic information: Only captures the presence or absence of a word in a document, not the meaning or context in which it appears • High dimensionality: If a corpus contains a large number of unique words, the BoW representation will have a high dimensionality, which can lead to overfitting
TF-IDF	<ul style="list-style-type: none"> • Emphasizes rare terms while downplaying ubiquitous ones: Highlights important terms that are unique to specific documents • Can handle large volumes of text data: Suitable for large corpora without sacrificing performance 	<ul style="list-style-type: none"> • Does not capture the semantics of the input text: Only considers the frequency of words in documents without understanding their meaning • Does not consider the order of the words: Treats documents as unordered collections of words, ignoring the sequence in which they appear
BM25	<ul style="list-style-type: none"> • Balances precision and recall: Offers a robust ranking function that balances the importance of term frequency and document length • Handles term frequency saturation and document length normalization: Addresses issues present in simple TF-IDF 	<ul style="list-style-type: none"> • May not perform well with very short or very long documents: Performance may degrade with extremely short or long documents • Requires tuning of parameters: Optimal performance depends on selecting appropriate parameter values
BERT	<ul style="list-style-type: none"> • Can understand the context of a word in a sentence: Captures contextual relationships between words, providing rich representations of text • Pretrained models available for different tasks: Can be fine-tuned for various natural language processing tasks 	<ul style="list-style-type: none"> • Computationally expensive and resource-intensive: Requires significant computational resources and time for training and inference • Not very interpretable: The internal workings of the model are complex and not easily interpretable

Table 2: Observations On Neighborhood-Based Collaborative Filtering (NCF) and Singular Value Decomposition (SVD)

Technique	Pros	Cons
-----------	------	------

NeighborhoodBased Collaborative Filtering (NCF)	<ul style="list-style-type: none"> • Simple and intuitive: Easy to understand and implement • Reasonably accurate for small datasets: Performs well on datasets with a limited number of users and items • Can provide explanations: Can explain recommendations based on similar users or items 	<ul style="list-style-type: none"> • Suffers from sparsity: Performance degrades with increasing sparsity in the user-item rating matrix • Scalability issues: Computational complexity increases significantly with the number of users and items • Cold-start problem: Cannot recommend items to new users or recommend new items to existing users
Singular Value Decomposition (SVD)	<ul style="list-style-type: none"> • Handles sparsity well: Can work with sparse user-item rating matrices effectively • Scalable: Can be efficiently applied to large datasets • Able to capture complex patterns: Can model intricate relationships between users and items 	<ul style="list-style-type: none"> • Lack of interpretability: Difficult to explain the recommendations generated • Sensitive to overfitting: May overfit the training data, leading to poor generalization • Requires parameter tuning: Performance depends on selecting appropriate values for the number of latent factors and regularization parameters

6 Presentation of Results

Results of Different processes when we gave batman as input movie

```
Recommended Movies:
batman & robin
batman returns
batman begins
the dark knight
batman beyond: return of the joker
batman: under the red hood
lego dc comics super heroes: justice league - gotham city breakout
batman unlimited: monster mayhem
batman: mystery of the batwoman
batman vs dracula
```

Figure 13: Bag of Words

```
Recommended Movies:
batman & robin (Distance: 0.7018996474719617)
batman returns (Distance: 0.8070381840097557)
lego dc comics super heroes: justice league - gotham city breakout (Distance: 0.8271933372086729)
batman begins (Distance: 0.8370861292264927)
batman beyond: return of the joker (Distance: 0.8372149285548853)
```

Figure 14: TF-IDF

```
1. batman
2. batman & robin
3. batman returns
4. batman beyond: return of the joker
5. batman: under the red hood
6. the dark knight
7. batman begins
8. lego dc comics super heroes: justice league - gotham city breakout
9. batman unlimited: monster mayhem
10. the batman superman movie: world's finest
```

Figure 15: BM25

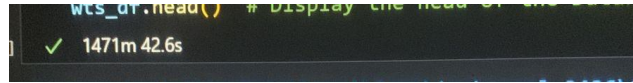


Figure 16: This Much Time it Took to Compute the Vectors Using Bert So We prefer using Bert in Computers Having Best Gpu's

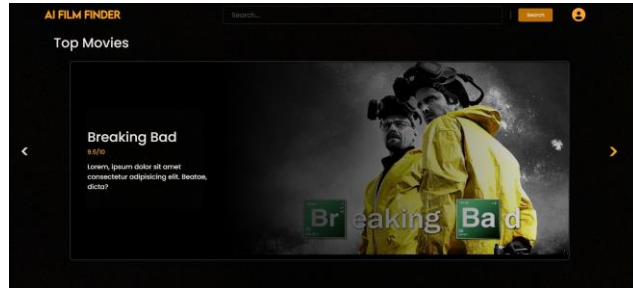


Figure 17: Our Website

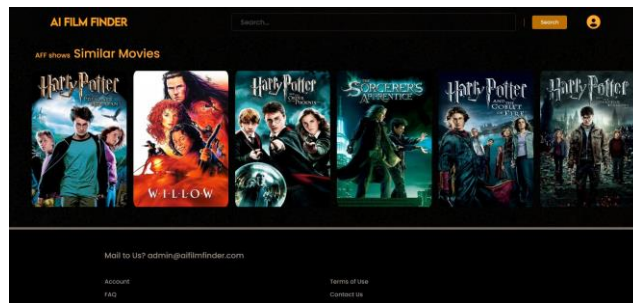


Figure 18: sample outputs

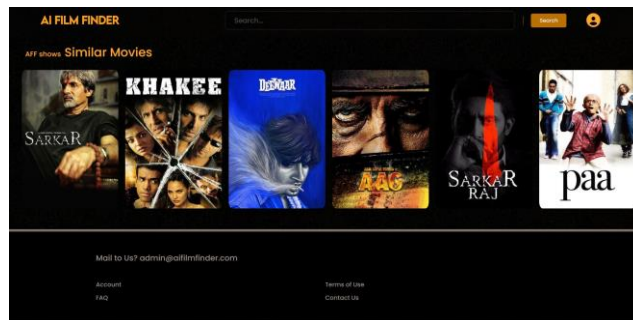


Figure 19: sample outputs

7 Our Proposal and Conclusion

After observing the pros and cons of various techniques for content-based and collaborative filtering, we decided to employ BM25 for content-based filtering and Singular Value Decomposition (SVD) for collaborative filtering in our deployment.

For content-based filtering, BM25 emerged as a suitable choice due to its ability to strike a balance between precision and recall. Unlike simpler approaches like TF-IDF, BM25 offers a robust ranking function that effectively balances the importance of term frequency and document length. This is particularly advantageous in our application, where we need to retrieve relevant items while considering their length and the saturation of term frequencies.

While BM25 excels in this regard, it may not perform optimally with extremely short or long documents. However, in our case, the content (e.g., movie descriptions, reviews) falls within a reasonable length range, mitigating this potential issue. Furthermore, BM25 requires careful tuning

of its parameters to achieve optimal performance, but this tuning process is a one-time effort that can be undertaken during the system's initial setup.

On the other hand, for collaborative filtering, we chose to employ Singular Value Decomposition (SVD). This decision was driven by SVD's ability to handle sparse user-item rating matrices effectively, which is a common challenge in collaborative filtering scenarios. As our user base and item catalog grow, the user-item rating matrix becomes increasingly sparse, and SVD's robustness in dealing with this sparsity becomes crucial.

Moreover, SVD's scalability allows us to efficiently apply it to large datasets, ensuring that our system can accommodate the growing number of users and items without compromising performance. Unlike neighborhood-based collaborative filtering techniques, which can struggle with scalability, SVD's computational complexity remains manageable even as the dataset expands.

While SVD may lack the interpretability offered by neighborhood-based methods, where recommendations can be explained based on similar users or items, the ability to capture complex patterns and relationships between users and items outweighs this drawback in our application. Additionally, SVD's potential for overfitting can be mitigated through careful regularization and parameter tuning during the training phase.

By combining BM25 for content-based filtering and SVD for collaborative filtering, our deployment leverages the strengths of both techniques, enabling us to provide relevant and personalized recommendations to our users. This hybrid approach allows us to capitalize on the advantages of content-based filtering, such as the ability to recommend new or niche items, while also benefiting from the collaborative filtering component's capacity to uncover hidden patterns and similarities between users and items.

8 Links of Code and Website

References

@miscrajaraman2011mining, title=Mining of massive datasets, author=Rajaraman, Anand and Ullman, Jeffrey David, year=2011, publisher=Cambridge University Press, howpublished=<https://www.cambridge.org/core/books/mining-of-massive-datasets/FB34D297F96A4F8E8F5A8EE1374F1610>

@articlerobertson2009probabilistic, title=The probabilistic relevance framework: BM25 and beyond, author=Robertson, Stephen and Zaragoza, Hugo, journal=Foundations and Trends in Information Retrieval, volume=3, number=4, pages=333–389, year=2009, publisher=Now Publishers Inc., howpublished=<https://github.com/apache/lucene/blob/master/lucene/core/src/java/org/apache/lucene/search/similarities/BM25Similarity.java>

@inproceedingsdevlin2019bert, title=BERT: Pre-training of deep bidirectional transformers for language understanding, author=Devlin, Jacob and Chang, Ming-Wei and Lee, Kenton and Toutanova, Kristina, booktitle=Proceedings of the 2019 Conference of the North American Chapter of the Association for Computational Linguistics: Human Language Technologies, Volume 1 (Long and Short Papers), pages=4171–4186, year=2019, organization=Association for Computational Linguistics, howpublished=<https://github.com/google-research/bert>

@articlekoren2009matrix, title=Matrix factorization techniques for recommender systems, author=Koren, Yehuda and Bell, Robert and Volinsky, Chris, journal=Computer, volume=42, number=8, pages=30–37, year=2009, publisher=IEEE, howpublished=<https://github.com/rbmen/svd>

@inproceedingshe2017neural, title=Neural collaborative filtering, author=He, Xiangnan and Liao, Lizi and Zhang, Hanwang and Nie, Liqiang and Hu, Xia and Chua, Tat-Seng, booktitle=Proceedings of the 26th international conference on world wide web, pages=173–182, year=2017, organization=International World Wide Web Conferences Steering Committee, howpublished=https://github.com/hexiangnan/neural_collaborative_filtering

@articleharper2015movielens, title=The movielens datasets: History and context, author=Harper,

F Maxwell and Konstan, Joseph A, journal=ACM Transactions on Interactive Intelligent Systems (TiiS), volume=5, number=4, pages=1–19, year=2015, publisher=ACM New York, NY, USA, howpublished=<https://grouplens.org/datasets/movielens/>

@articlelinden2003amazon, title=Amazon. com recommendations: Item-to-item collaborative filtering, author=Linden, Greg and Smith, Brent and York, Jeremy, journal=IEEE Internet computing, volume=7, number=1, pages=76–80, year=2003, publisher=IEEE

@inproceedingssarwar2001item, title=Item-based collaborative filtering recommendation algorithms, author=Sarwar, Badrul and Karypis, George and Konstan, Joseph and Riedl, John, booktitle=Proceedings of the 10th international conference on World Wide Web, pages=285–295, year=2001, organization=ACM

@articlehofmann2004latent, title=Latent semantic models for collaborative filtering, author=Hofmann, Thomas, journal=ACM Transactions on Information Systems (TOIS), volume=22, number=1, pages=89–115, year=2004, publisher=ACM

@inproceedingskoren2009matrix, title=Matrix factorization techniques for recommender systems, author=Koren, Yehuda and Bell, Robert and Volinsky, Chris, booktitle=Computer, volume=42, number=8, pages=30–37, year=2009, organization=IEEE

@articlezhang2019deep, title=Deep learning based recommender system: A survey and new perspectives, author=Zhang, Shuai and Yao, Lina and Sun, Aixin and Tay, Yi, journal=ACM Computing Surveys (CSUR), volume=52, number=1, pages=1–38, year=2019, publisher=ACM

@inproceedingshe2017neural, title=Neural collaborative filtering, author=He, Xiangnan and Liao, Lizi and Zhang, Hanwang and Nie, Liqiang and Hu, Xia and Chua, Tat-Seng, booktitle=Proceedings of the 26th International Conference on World Wide Web, pages=173–182, year=2017