

Teams in Study

27

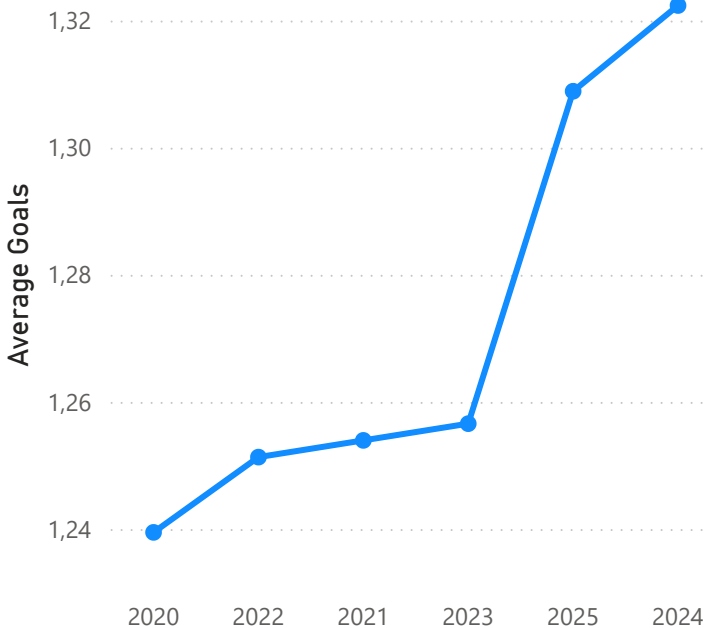
1566

Total Wins

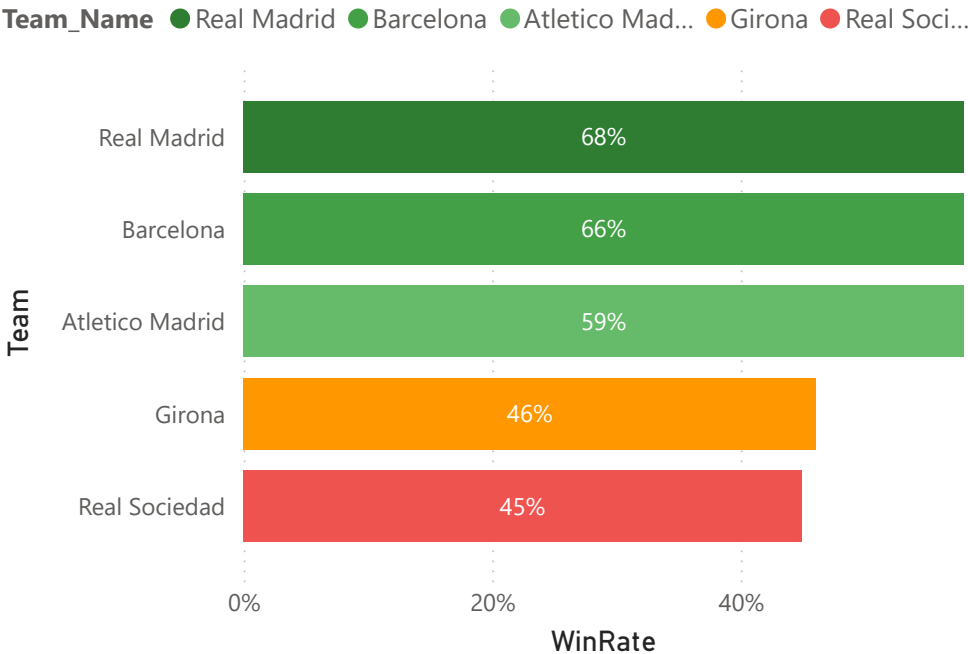
1186

Total Draws

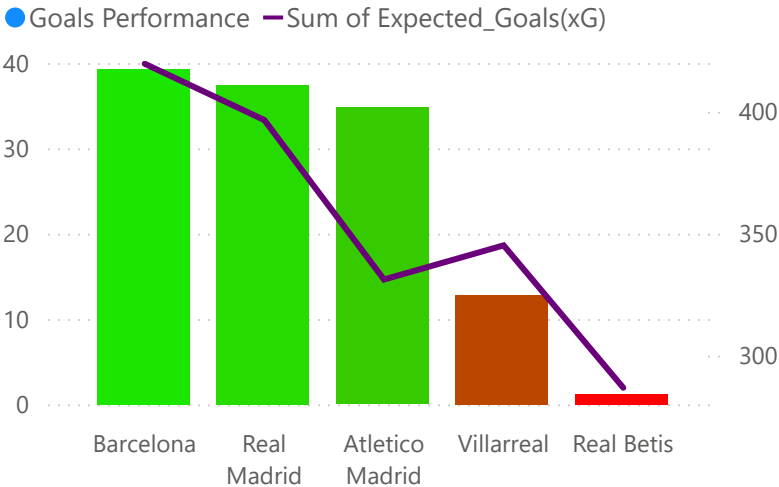
Average Goals Scored Per Match by Season



Top Teams by Win Rate – LaLiga



Actual Goals vs Expected Goals (xG)



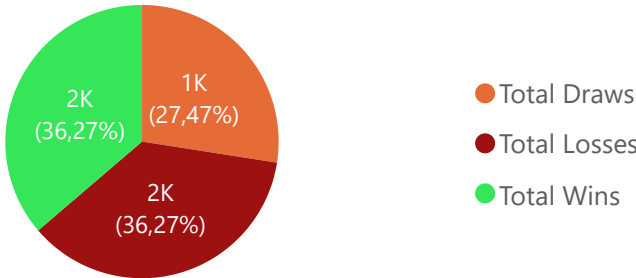
Teams Filter

- ☐ Alaves
- ☐ Almeria
- ☐ Athletic Club
- ☐ Atletico Madrid
- ☐ Barcelona
- ☐ Cadiz

Season

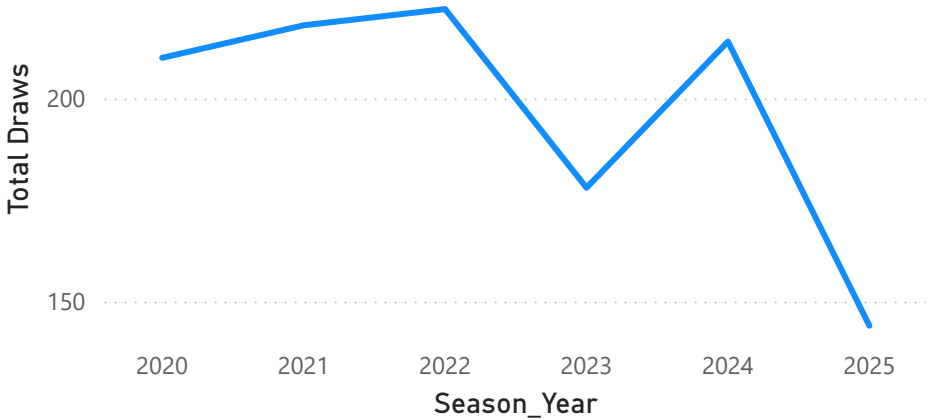
- ☐ 2020
- ☐ 2021
- ☐ 2022
- ☐ 2023
- ☐ 2024
- ☐ 2025

Team Results Distribution



Team_Name	2020	2021	2022	2023	2024	2025	Total
Real Madrid	68%	66%	68%	63%	76%	62%	68%
Barcelona	66%	63%	55%	74%	68%	69%	66%
Atletico Madrid	47%	68%	55%	61%	63%	62%	59%
Girona				34%	66%	35%	46%
Real Sociedad	42%	45%	45%	55%	42%	38%	45%
Villarreal	47%	39%	42%	50%	37%	48%	44%
Sevilla	50%	63%	47%	34%	26%	31%	43%
Real Betis	26%	45%	50%	45%	37%	38%	40%
Athletic Club	34%	29%	37%	37%	50%	50%	39%
Osasuna	34%	29%	32%	39%	32%	27%	32%
Valencia	37%	26%	29%	29%	34%	19%	30%
Total	36%	36%	35%	38%	36%	36%	36%

Total Draws by Season_Year



1566

Total Losses