

Outlet Location Type

All

Outlet Size

All

Item Type

All

\$1.20M

TOTAL SALES



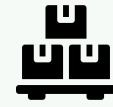
\$141

AVERAGE SALES



8523

NO. OF ITEMS



3.9

AVERAGE RATINGS



TotalSales	AvgSales	No of items	AvgRating
------------	----------	-------------	-----------

FAT CONTENT

Low Fat Regular



FAT BY OUTLET

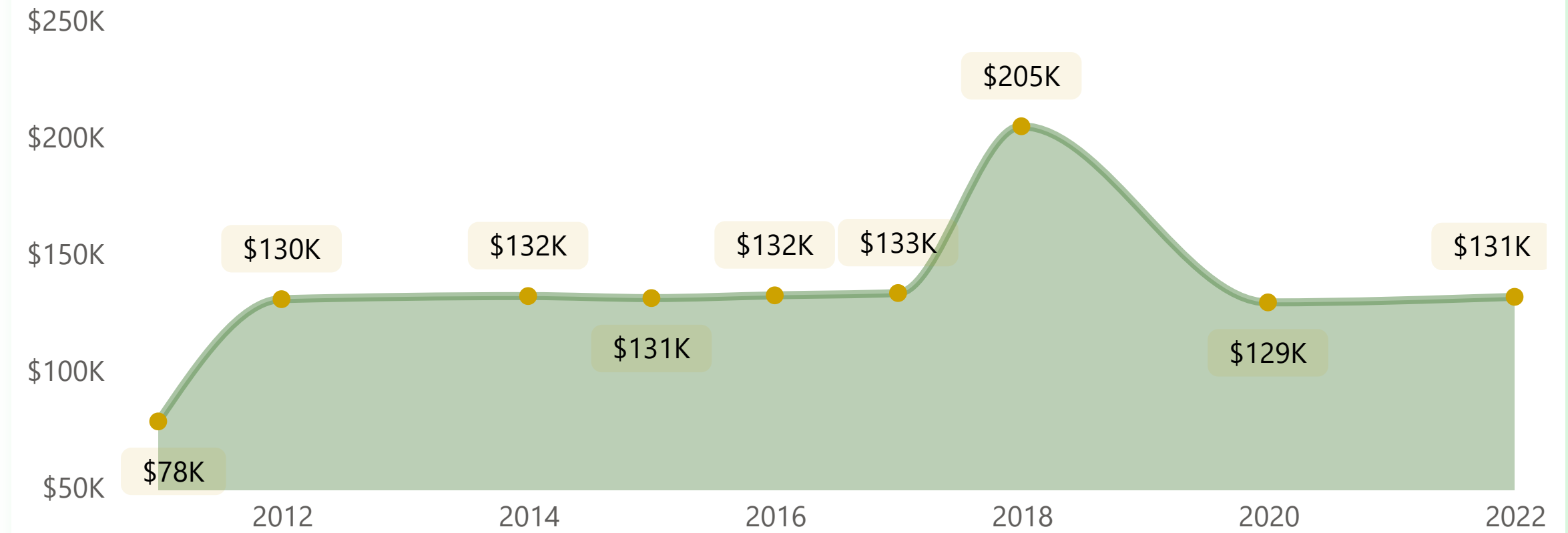
Low Fat Regular



ITEM TYPE

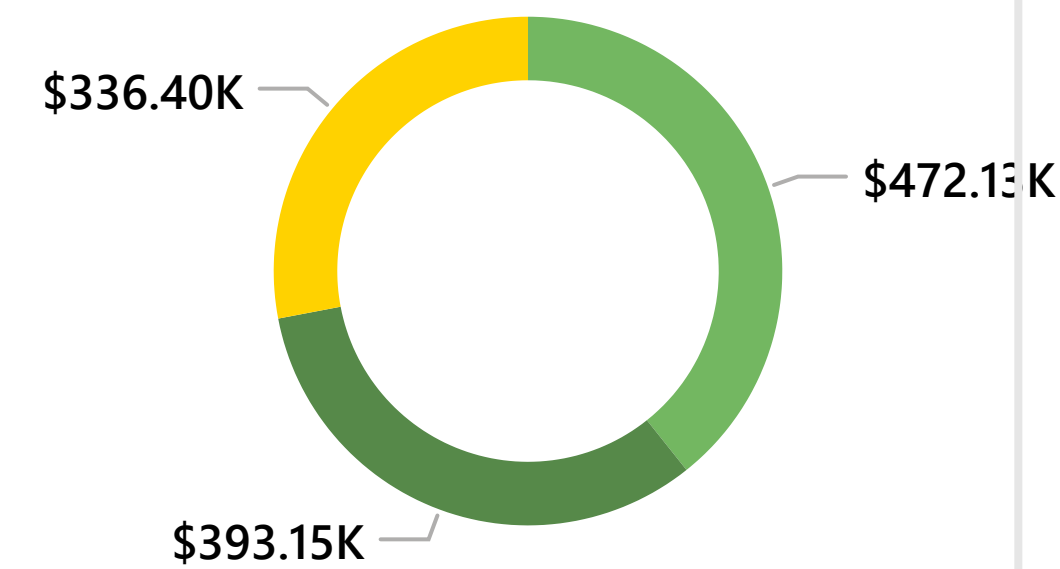
Meat	4.0
Household	4.0
Canned	4.0
Baking G...	3.9
Others	3.9
Health a...	3.9
Frozen F...	3.9
Dairy	3.9
Fruits an...	3.9
Seafood	3.9
Starchy F...	3.9
Snack Fo...	3.9
Breakfast	3.9
Soft Drin...	3.9
Hard Dri...	3.8
Breads	3.8

OUTLET ESTABLISHMENT

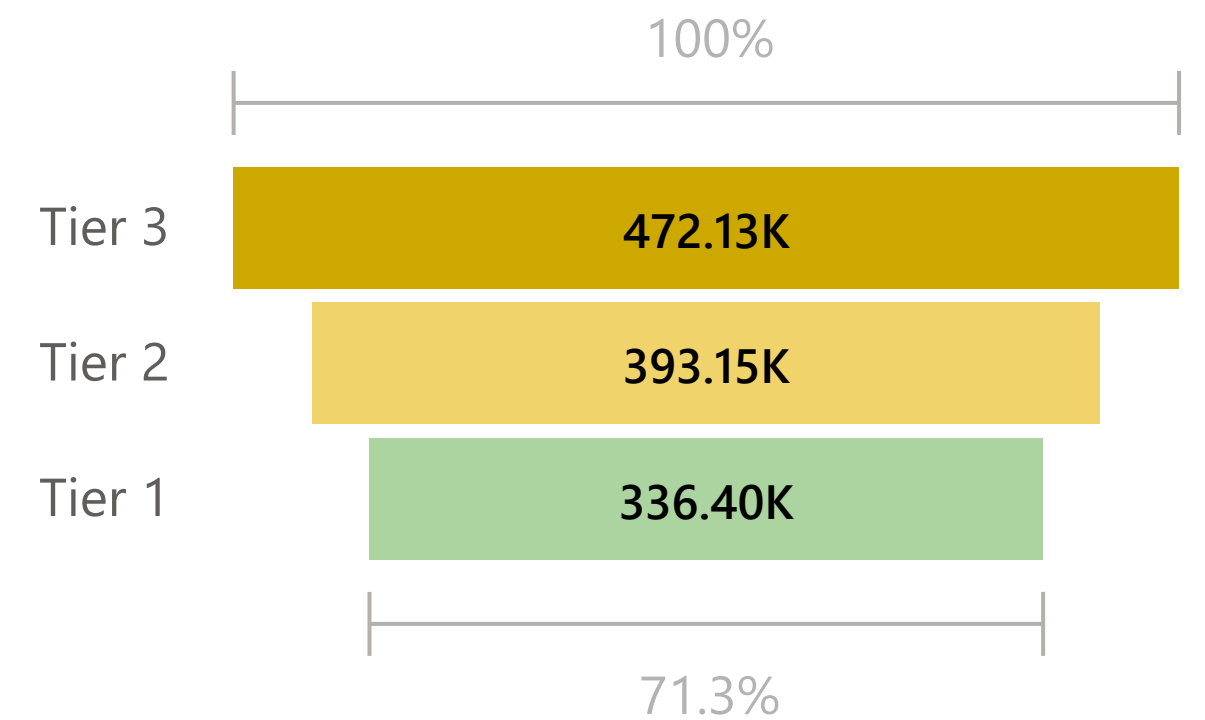


OUTLET SIZE

Tier 3 Tier 2 Tier 1



OUTLET LOCATION



OOTLET TYPE

Outlet Type	TotalSales	No of items	AvgSales	AvgRating	Item Visibility
Supermarket Type3	\$130.71K	935	\$140	3.9	0.06
Grocery Store	\$151.94K	1083	\$140	3.9	0.10
Supermarket Type1	\$787.55K	5577	\$141	3.9	0.06
Supermarket Type2	\$131.48K	928	\$142	3.9	0.06
Total	\$1,201.68K	8523	\$141	3.9	0.07