



### CURRENT STATUS OF CONFIRMED CASES

203,650

Total cases

1,978

Total deaths

13,190

Active cases

82

CURRENT CASES  
INTENSIVE CARE UNITS (ICU)

| ACT | NSW | NT | QLD | SA | TAS | VIC | WA |
|-----|-----|----|-----|----|-----|-----|----|
| 3   | 31  | 0  | 0   | 0  | 0   | 48  | 0  |

563

CURRENT CASES  
ADMITTED TO HOSPITALS

| ACT | NSW | NT | QLD | SA | TAS | VIC | WA |
|-----|-----|----|-----|----|-----|-----|----|
| 7   | 191 | 52 | 3   | 0  | 0   | 310 | 0  |

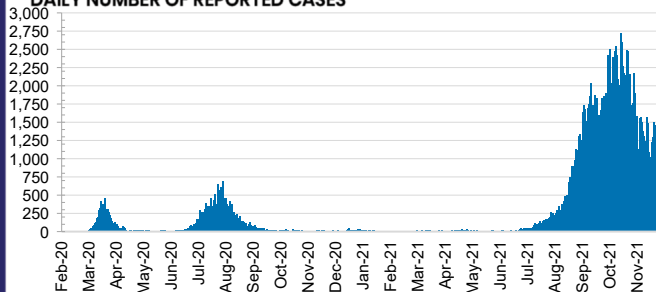
47,196,453

0.4% POSITIVE

TOTAL TESTS  
CONDUCTED

| ACT       | NSW        | NT         | QLD       |
|-----------|------------|------------|-----------|
| 625,470   | 21,492,919 | 490,891    | 4,874,350 |
| POSITIVE  | POSITIVE   | POSITIVE   | POSITIVE  |
| 0.3%      | 0.4%       | 0.1%       | 0.0%      |
| SA        | TAS        | VIC        | WA        |
| 2,520,448 | 408,219    | 14,848,008 | 1,936,148 |
| POSITIVE  | POSITIVE   | POSITIVE   | POSITIVE  |
| 0.0%      | 0.1%       | 0.8%       | 0.1%      |

### DAILY NUMBER OF REPORTED CASES

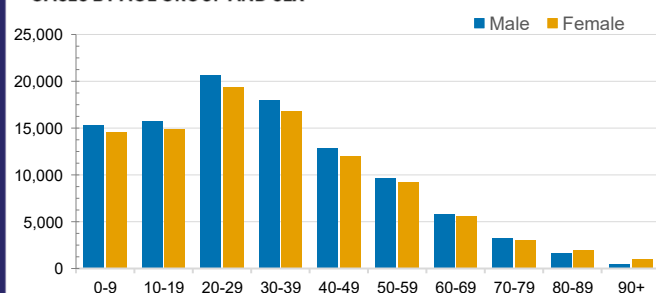


### CASES IN AGED CARE SERVICES

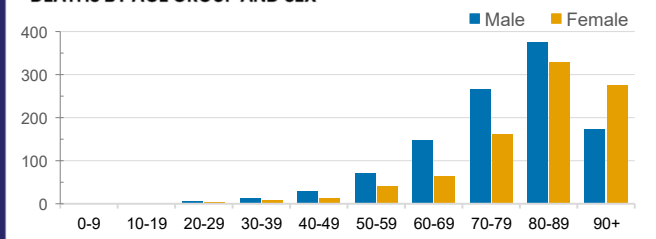
| Confirmed Cases             | Australia | ACT    | NSW     | NT | QLD   | SA    | TAS       | VIC     | WA    |
|-----------------------------|-----------|--------|---------|----|-------|-------|-----------|---------|-------|
|                             | 3368      | 19 [8] | 494     | 0  | 1 (1) | 0     | 1 (1)     | 2853    | 0     |
| Residential Care Recipients | [1755]    | (7)    | [122]   |    |       |       |           | [1625]  |       |
|                             | (865)     |        | (99)    |    |       |       |           | (757)   |       |
| In Home Care Recipients     | 122 [76]  | 0      | 34 [15] | 0  | 8 [8] | 1 [1] | 5 [3] (2) | 73 [49] | 1 (1) |
|                             | (10)      |        | (2)     |    |       |       | (5)       |         |       |

Cases in care recipients [recovered] (deaths)

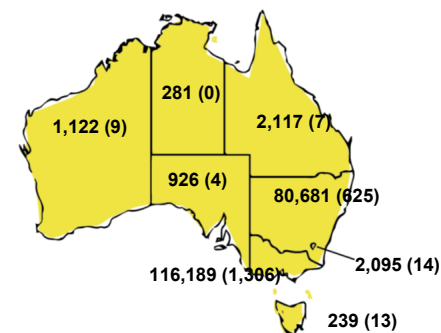
### CASES BY AGE GROUP AND SEX



### DEATHS BY AGE GROUP AND SEX

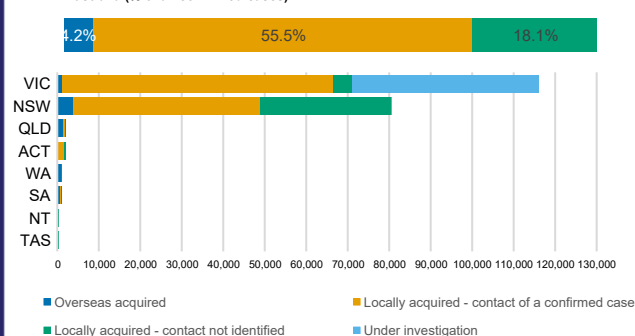


### CASES (DEATHS) BY STATE AND TERRITORIES



### CASES BY SOURCE OF INFECTION

Australia (% of all confirmed cases)



### PUBLIC HEALTH RESPONSE MEASURE

Proportion of total cases under investigation

