
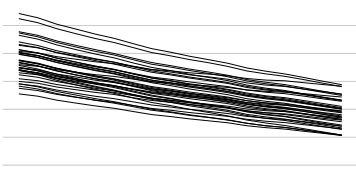


Probability of death


North East




North West




Yorkshire and The Humber




East Midlands




West Midlands




East of England



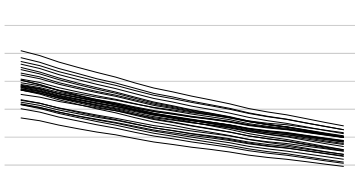
South East



South West



London



All other cancers