

Total Sales

118.73M

Total Profit

\$16.89M

YoY Sales Growth

3.49

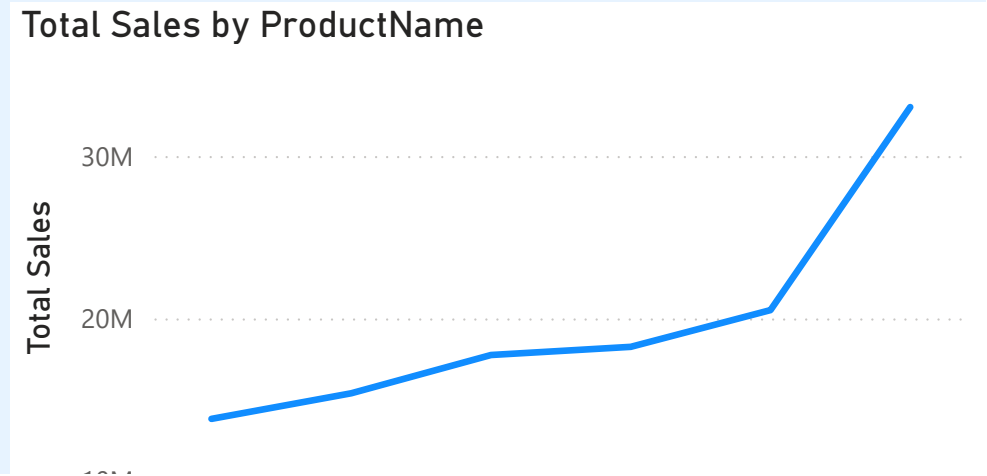

Profit Margin

14%

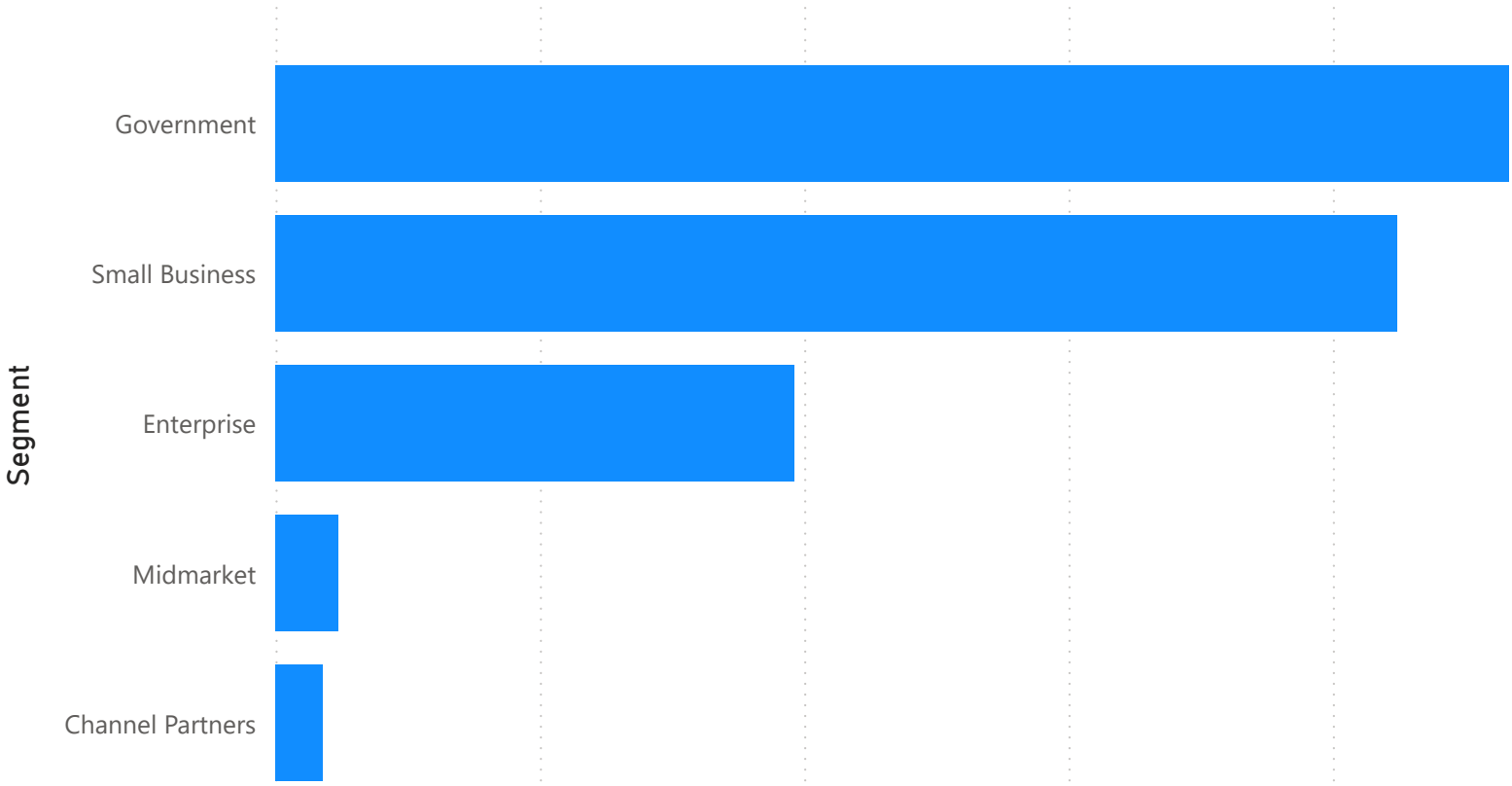
Country	
Canada	
Mexico	

France
United States of America

Germany



Total Sales by Segment



Year	Quarter	Month	Day	Sum of Units Sold
2014	Qtr 1	January	1	14,257.50
2014	Qtr 1	February	1	10,273.00
2014	Qtr 1	March	1	9,904.00
2014	Qtr 2	April	1	15,196.50
2014	Qtr 2	May	1	8,006.00
2014	Qtr 2	June	1	25,028.00
2014	Qtr 3	July	1	15,904.50
2014	Qtr 3	August	1	12,016.00
2013	Qtr 3	September	1	14,548.00
2014	Qtr 3	September	1	7,533.00
2013	Qtr 4	October	1	20,248.00
2014	Qtr 4	October	1	23,234.00
2013	Qtr 4	November	1	14,892.00
2014	Qtr 4	November	1	12,531.00
2013	Qtr 4	December	1	12,603.00
2014	Qtr 4	December	1	31,254.00
Total				247,428.50

