

Category

- ☐ Direct Sale
- ☐ Other
- ☐ Pre Book
- ☐ Third Party

Region

- ☐ Central
- ☐ East
- ☐ South
- ☐ West

Ship Mode

- ☐ First Class
- ☐ Same Day
- ☐ Second Class
- ☐ Standard Class

State/Province

- ☐ Alabama
- ☐ Alberta
- ☐ Arizona
- ☐ Arkansas
- ☐ British Columbia
- ☐ California
- ☐ Colorado
- ☐ Connecticut

Car Sales Dashboard

Overview

Orders

Sales

745.57K

Sum of Sales

95.93K

Sum of Profit

13K

Sum of Quantity

1723

Count of Order ID

2019

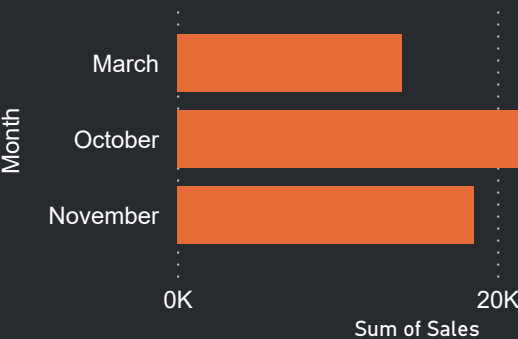
2020

2021

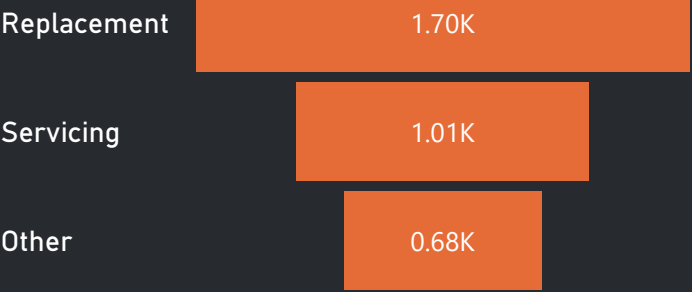
2022



Top 3 Sales by Month



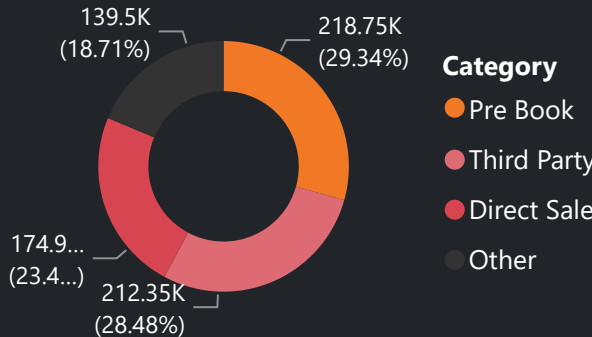
Orders by Segment



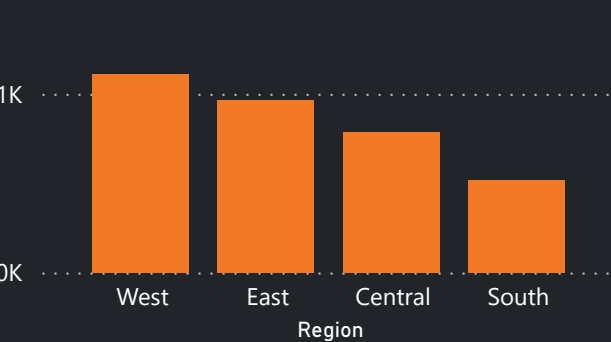
Order by Color



Sum of Sales by Category



Order by Region



Category

- ☐ Direct Sale
- ☐ Other
- ☐ Pre Book
- ☐ Third Party

Region

- ☐ Central
- ☐ East
- ☐ South
- ☐ West

Ship Mode

- ☐ First Class
- ☐ Same Day
- ☐ Second Class
- ☐ Standard Class

State/Province

- ☐ Alabama
- ☐ Alberta
- ☐ Arizona
- ☐ Arkansas
- ☐ British Columbia
- ☐ California
- ☐ Colorado
- ☐ Connecticut

Car Sales Dashboard

Overview

Orders

Sales

613.93K

Sum of Sales

82.67K

Sum of Profit

10K

Sum of Quantity

1340

Count of Order ID

2019

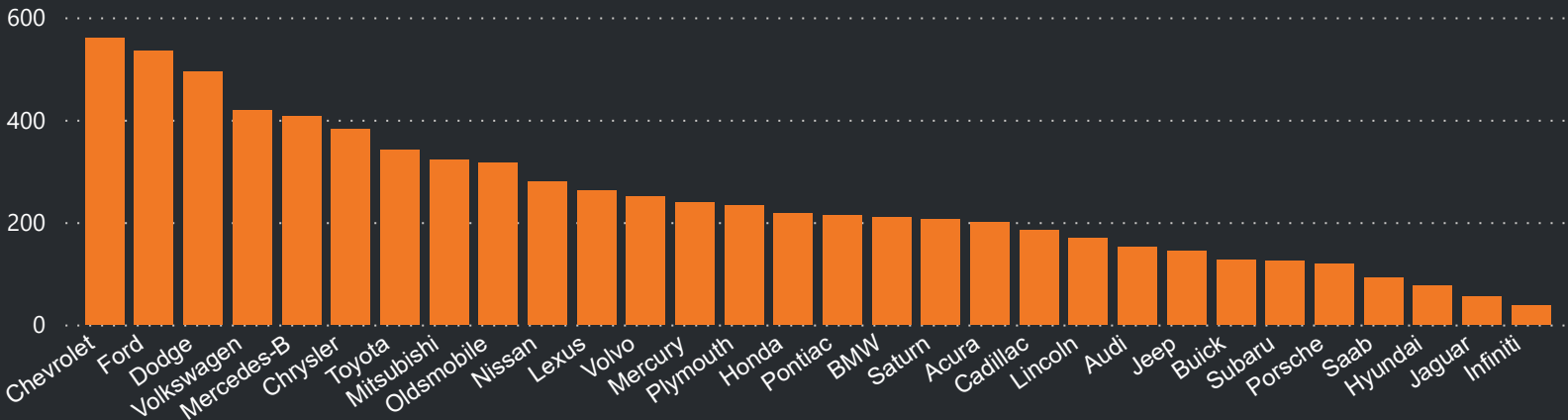
2020

2021

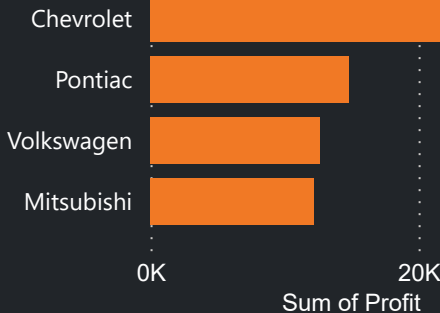
2022



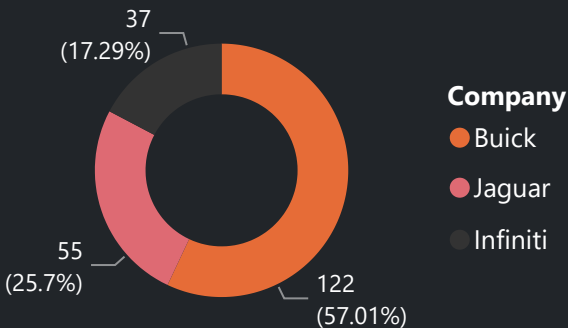
Total Orders by Company



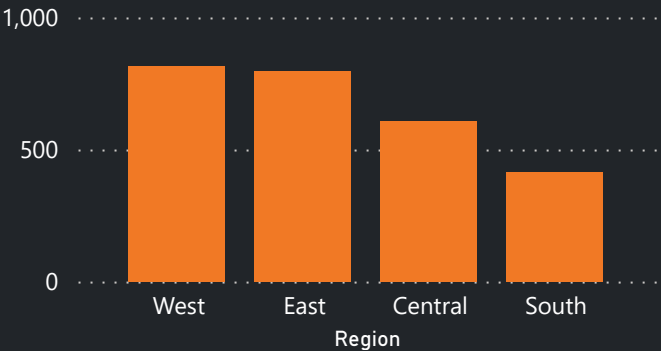
Profit by Company



Order by Company



Orders by Region



Category

- ☐ Direct Sale
- ☐ Other
- ☐ Pre Book
- ☐ Third Party

Region

- ☐ Central
- ☐ East
- ☐ South
- ☐ West

Ship Mode

- ☐ First Class
- ☐ Same Day
- ☐ Second Class
- ☐ Standard Class

State/Province

- ☐ Alabama
- ☐ Alberta
- ☐ Arizona
- ☐ Arkansas
- ☐ British Columbia
- ☐ California
- ☐ Colorado
- ☐ Connecticut

Car Sales Dashboard

Overview

Orders

Sales

745.57K

Sum of Sales

95.93K

Sum of Profit

13K

Sum of Quantity

1723

Count of Order ID

2019

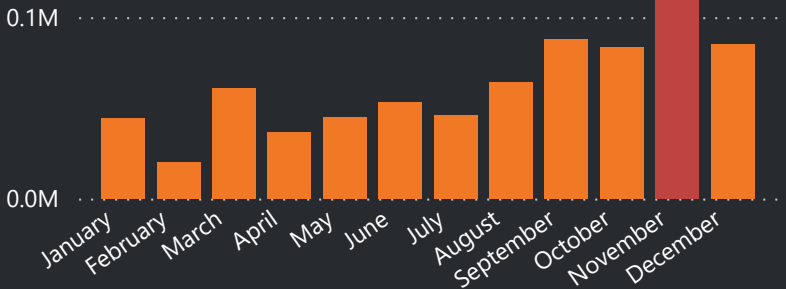
2020

2021

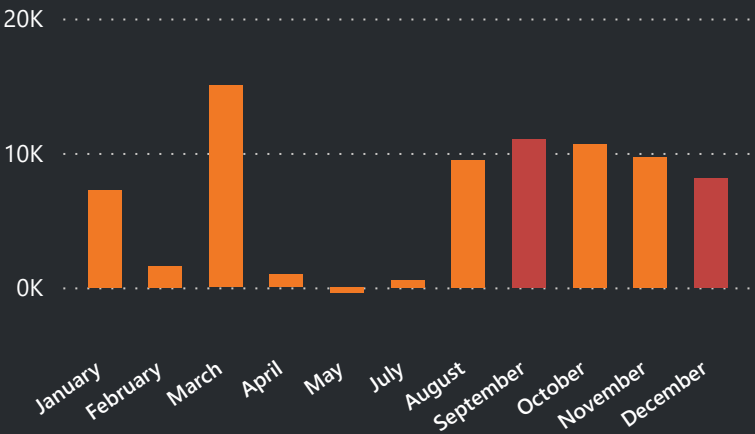
2022



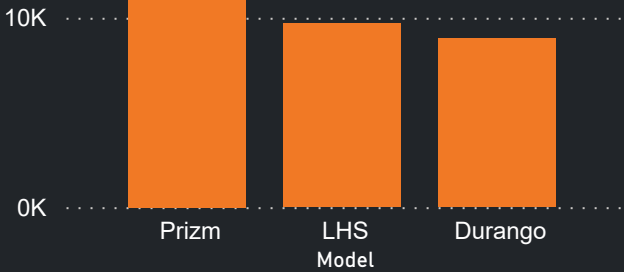
Sales by Month



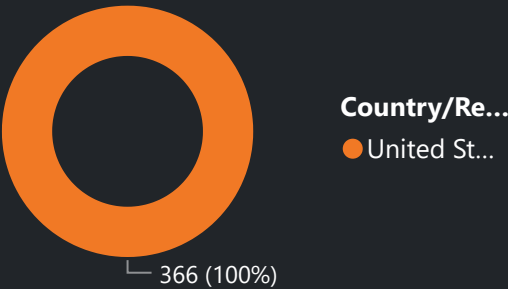
Profit



Profit by Model



Order by Country/Region



Orders by Model

