

# Credit Card Customer Report

Q4

Q3

Q2

Q1

Week Start Date

All

Total Revenue

57M

Amount

46M

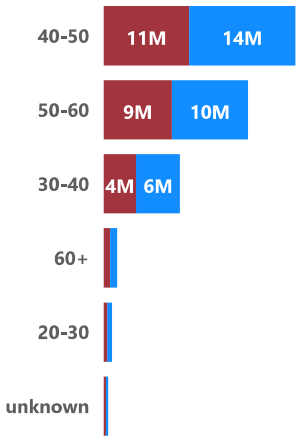
Income

588M

CSS

3.19

## Revenue by AgeGroup



M

31M

F

26M

Gold

Silver

Blue

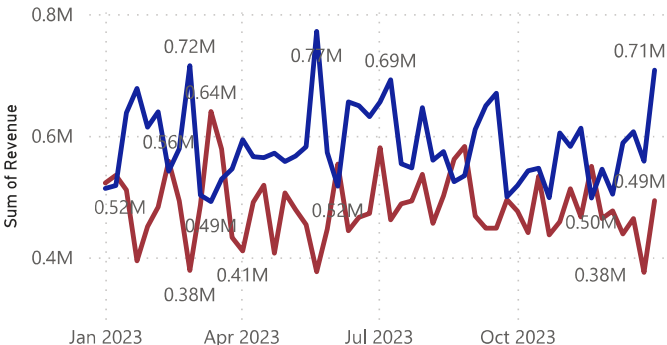
Platin...

Swipe

Online

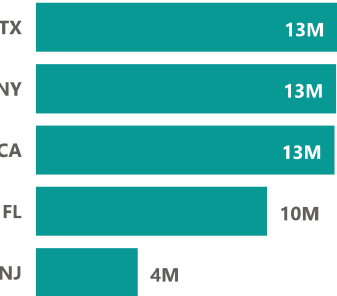
Chip

## Revenue Vs Gender

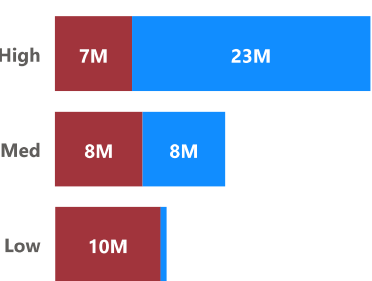


customer_job	Sum of Revenue	Sum of income	Sum of interest_earned
White-collar	10283124	105618475	1464691
Selfemployed	8542826	77659931	1141510
Retirees	4617448	49619308	641692
Govt	8335534	90834727	1182231
Businessman	17697472	190350431	2584604
Blue-collar	7040606	73516911	967751
Total	56517011	587599783	7982480

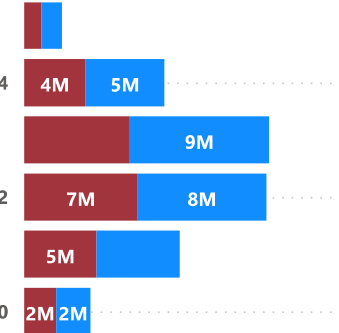
## Top 5 States



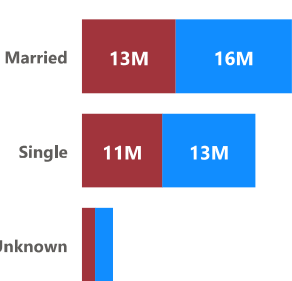
## Salary Group



## Dependent Count



## Marital Status



## Education Level

