



Global Inequalities in Academic Geopolitics

The field of geopolitics is beset by global inequalities. This data shows results from approximately **11,000** academic articles in **six** academic journals that contribute to the field.

231

Avg. No. of Articles for **Global North**, all countries.

7398

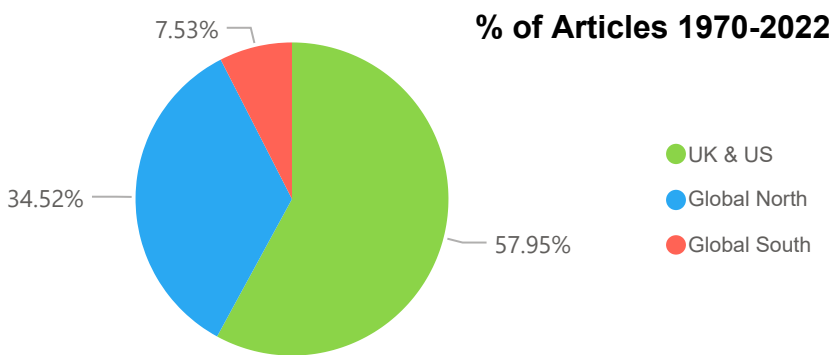
Avg. No. of Citations for **Global North**, all countries.

12

Avg. No. of Articles for **Global South**, all countries.

248

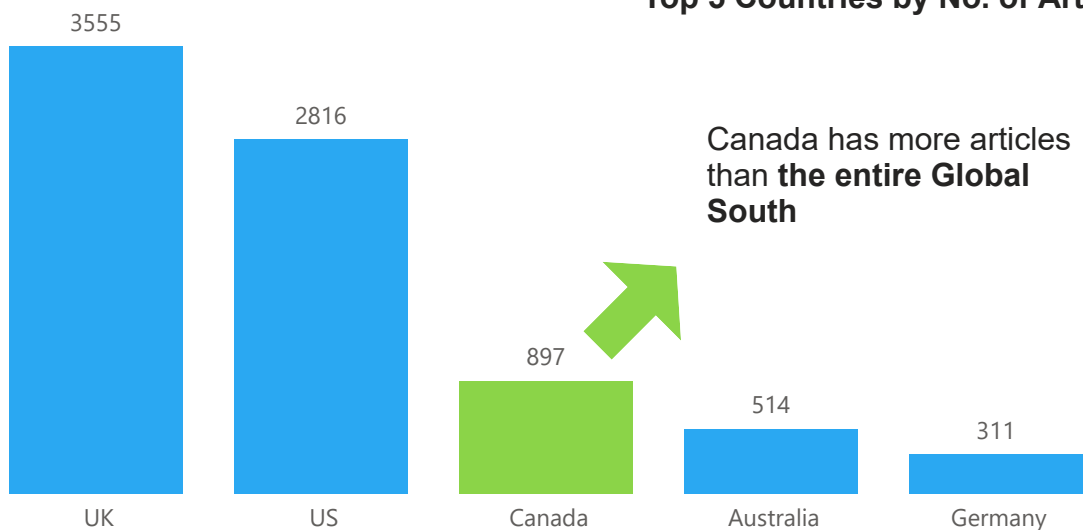
Avg. No. of Citations for **Global South**, all countries.



% of Articles 1970-2022

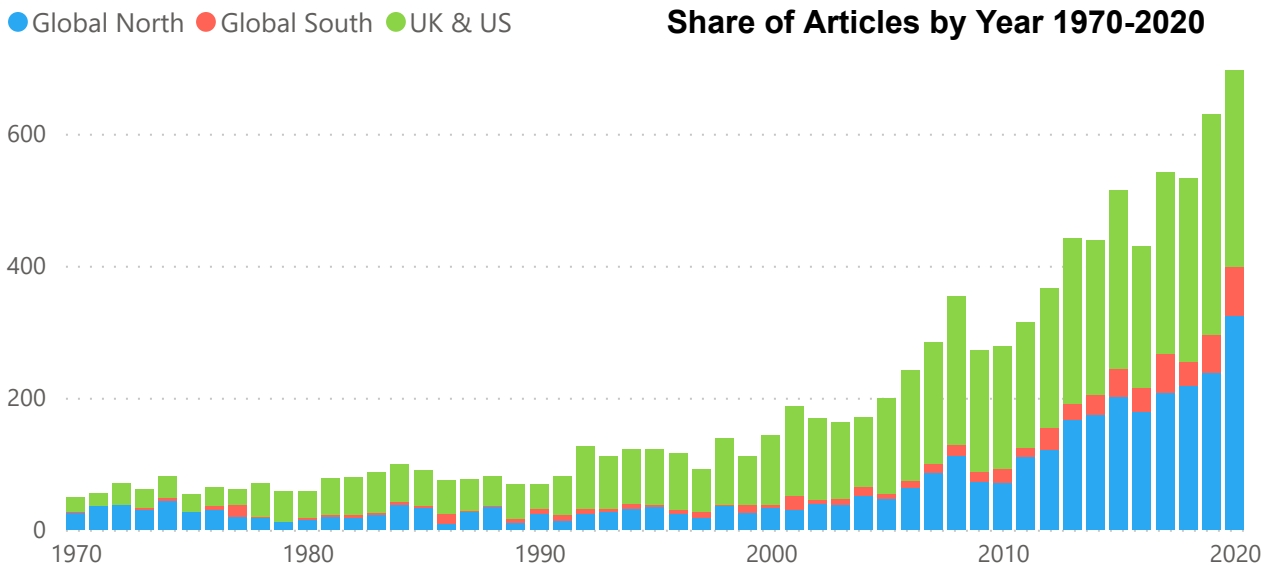
Using the country where each article was produced, there exists a **clear divide** between the number of articles in the Global North and Global South.

The UK & US dominate the Global North numbers.

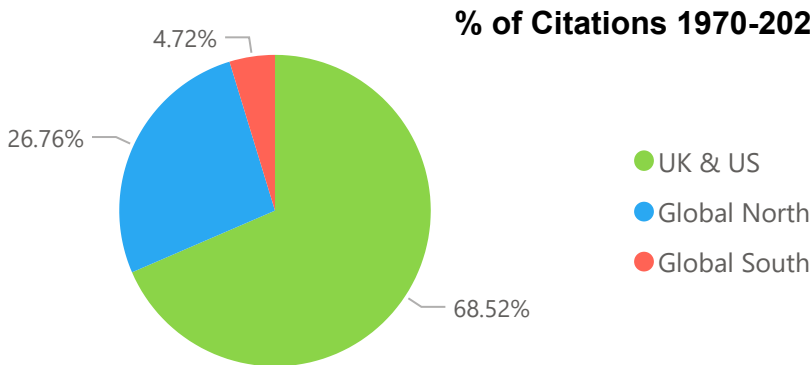


Top 5 Countries by No. of Articles

Canada has more articles than the **entire Global South**



Share of Articles by Year 1970-2020



% of Citations 1970-2022

Measuring by the total citations for each article presents a **worse picture**.

This data suggests that the impact of Global South articles is **significantly smaller**.