



Formação Power BI Analyst

Desafio de Projeto da Dio

Sales Report

Selecione a data

01/09/2013



01/12/2014



118,73 Mi

Soma de Sales

1,13 Mi

Soma de Units Sold

9,21 Mi

Soma de Discounts

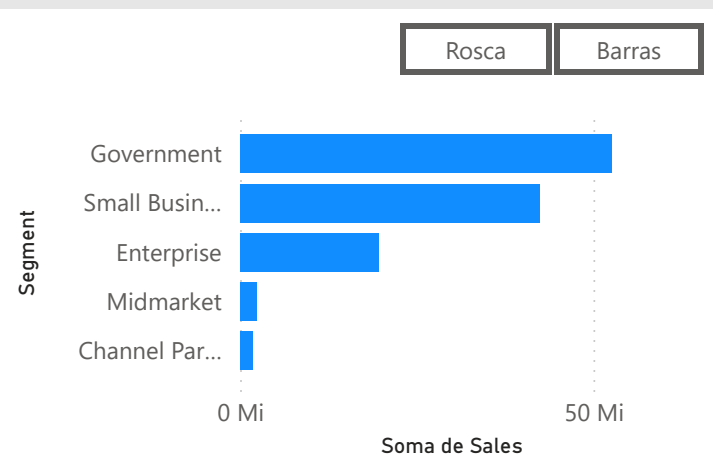
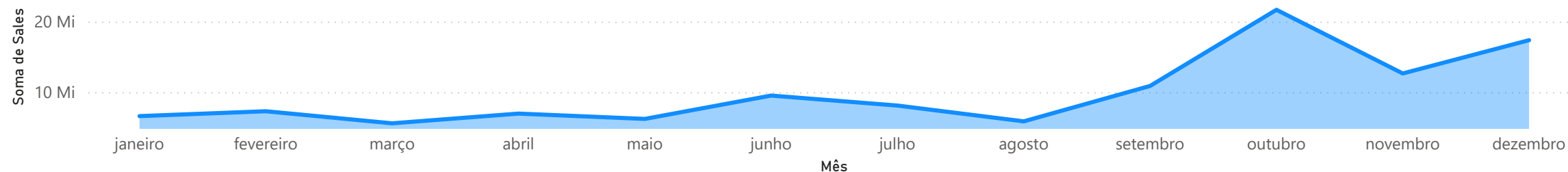
127,93 Mi

Soma de Gross Sales

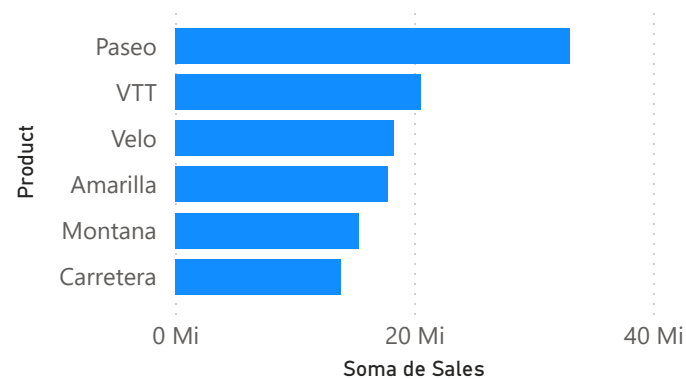
101,83 Mi

Soma de COGS

Soma de Sales por Mês



Soma de Sales por Product





Report de Lucro Detalhado

2013

2014

Ano

2013

Country

Soma de Profit
16.893.702,26

2013

3.878.464,51

2014

13.015.237,75

Canada
803.671,78

France
811.332,17

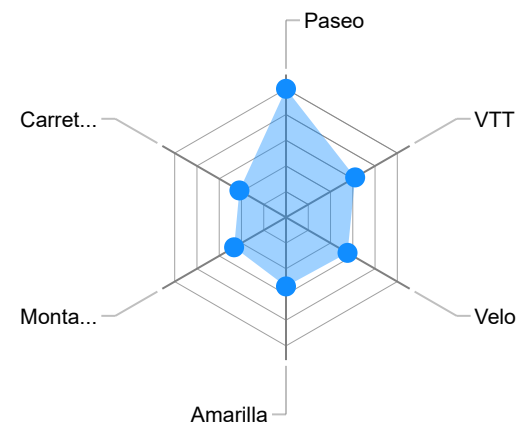
Germany
1.118.219,47

Mexico
592.670,26

United States of Ameri...
552.570,83

Soma de Sales por Product

Axis ● Soma de Sales



Soma de Sales por Segment

Government

Enterp...

Small Business

Midm...

Soma de Profit por Trimestre

