

SALES REPORT

118,73 M

Total de Vendas

1,13 M

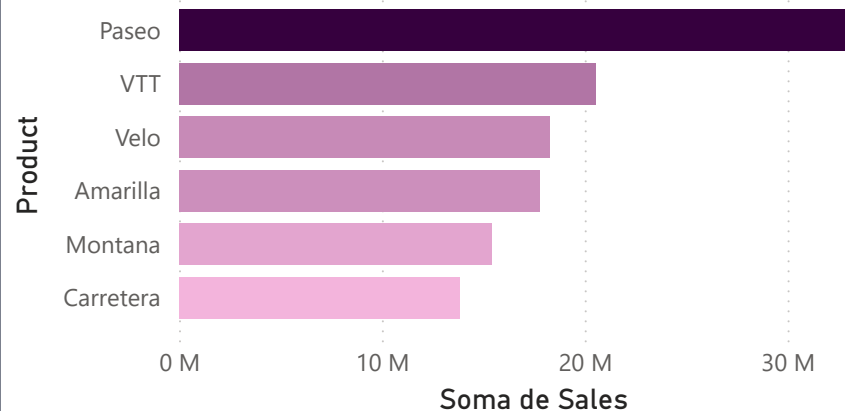
Unidades Vendidas

Produto

Segmento

Total de Vendas por Produto

Soma de Sales 13,82 M 33,01 M



Lucro

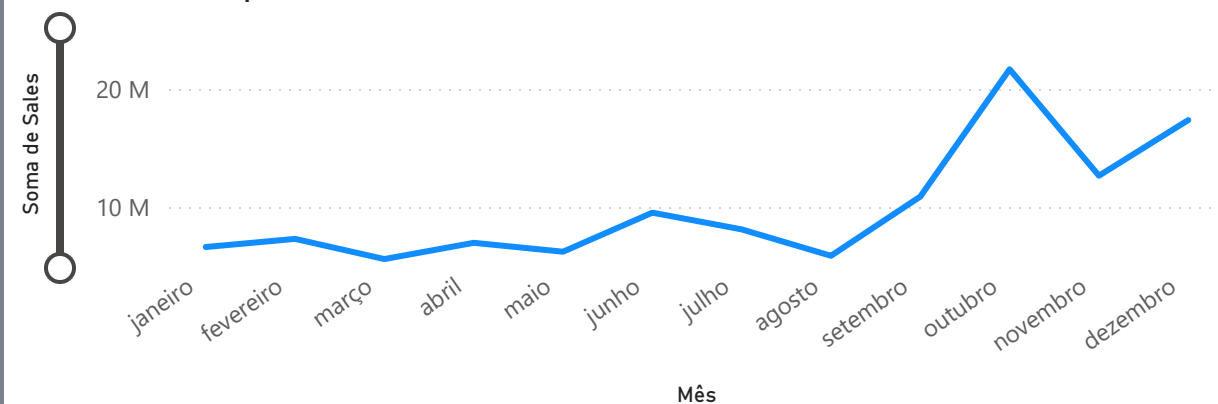
Selecione a data

01/09/2013

01/12/2014



Soma de Sales por Mês



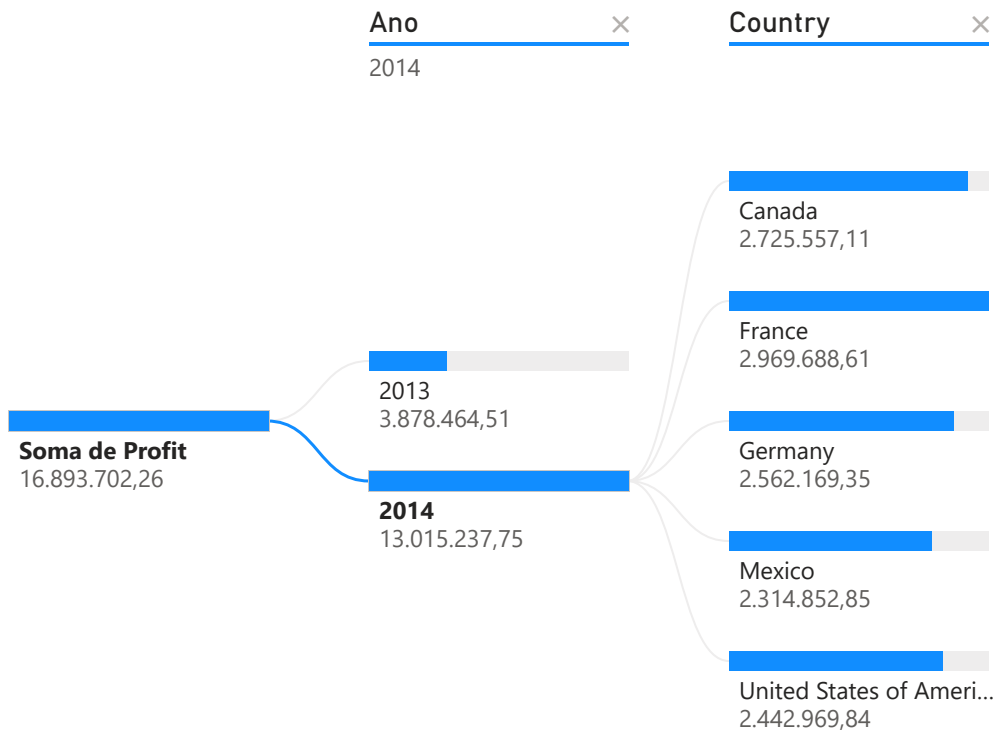
Ano	Segment	Country	Soma de Units Sold	Soma de Sales
2013	Channel Partners	Canada	10.489,00	114.521,76
2014	Channel Partners	Canada	33.573,00	376.642,38
2013	Channel Partners	France	6.721,00	74.317,68
2014	Channel Partners	France	26.782,00	297.772,68
2013	Channel Partners	Germany	7.292,00	80.781,36
2014	Channel Partners	Germany	22.397,00	255.644,52
2013	Channel Partners	Mexico	5.877,00	64.763,76
2014	Channel Partners	Mexico	15.286,00	169.615,32
2013	Channel Partners	United States of America	5.688,00	63.705,72
Total			1.125.806,00	118.726.350,26

Formação Power BI Analyst

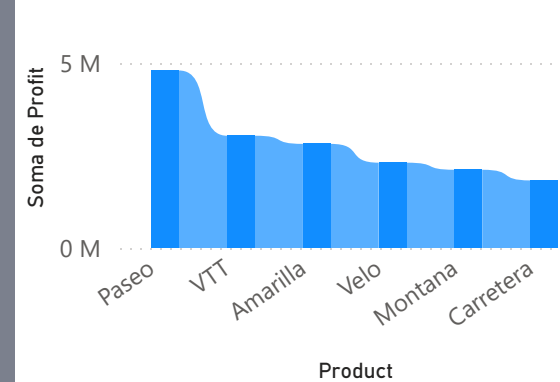
Relatório de Lucro Detalhado

2013


2014



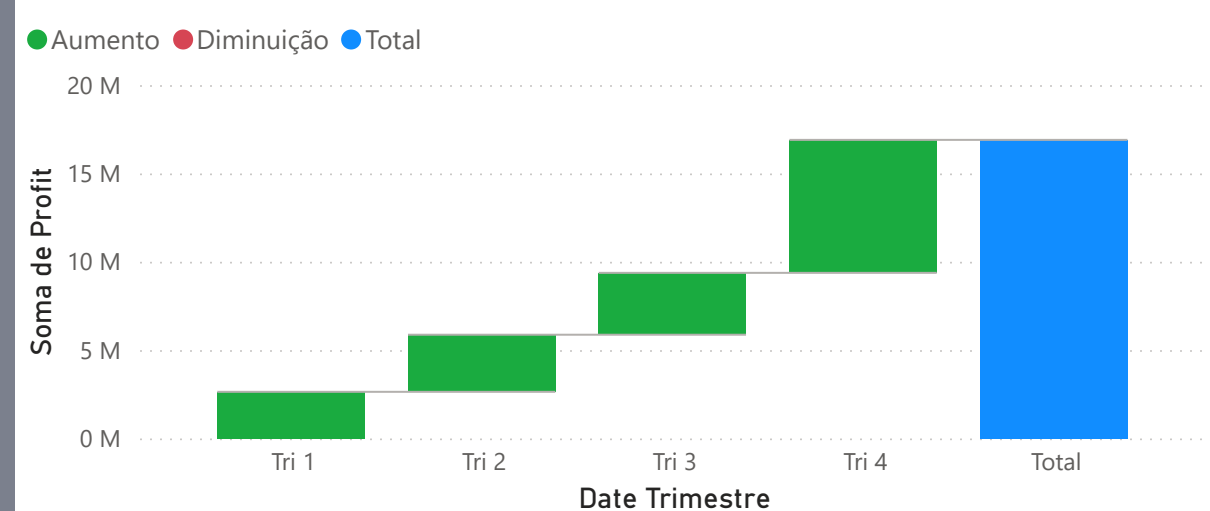
Soma de Profit por Product



Soma de Profit por Segment



Soma de Profit por Trimestre



Sales