

SALES TRACKING  
DASHBOARD

Outlet Location Type

All

Outlet Size

All

Item Type

All



\$1.49M

Total Sales



\$144

Avg Sales



10379

No of Items



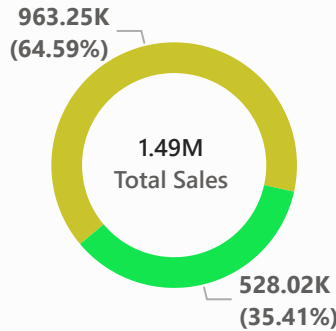
4.0

Avg Rating



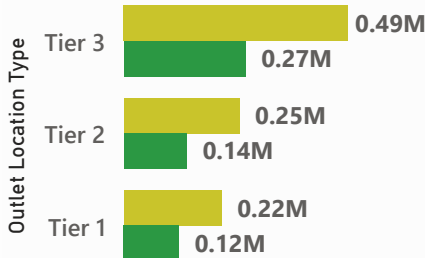
FAT CONTENT

Low Fat Regular

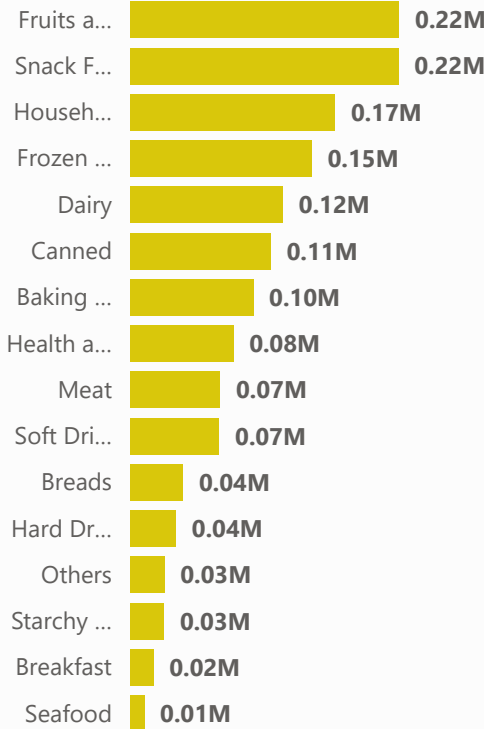


FAT BY OUTLET

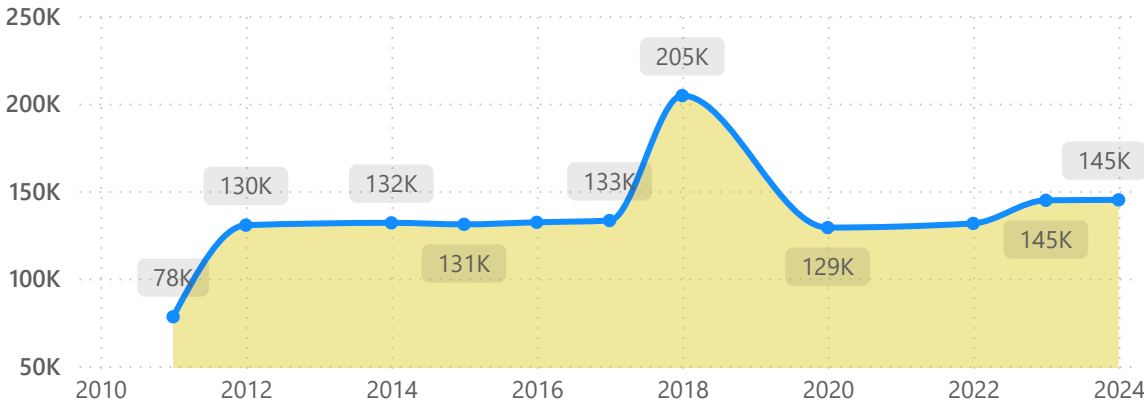
Low Fat Regular



ITEM TYPE

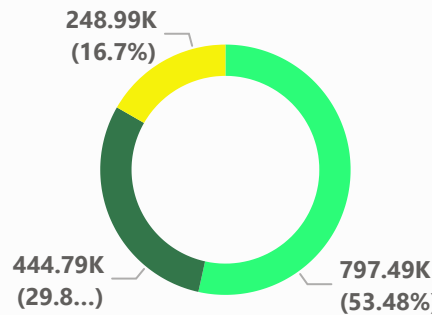


Outlet Establishment

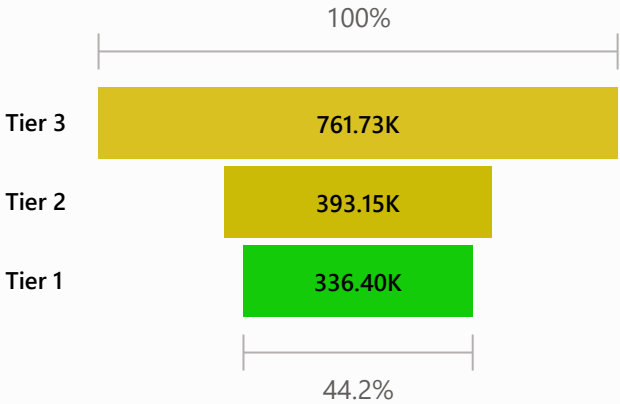


OUTLET SIZE

Medium Small High



Outlet Location



Outlet Type	Total Sales	No of Items	Avg Sales	Avg Rating	Item Visibility
Supermarket Type1	787.55K	5577	141	4	338.65
Supermarket Type2	421.07K	2784	151	4	169.86
Grocery Store	151.94K	1083	140	4	113.57
Supermarket Type3	130.71K	935	140	4	54.80
Total	1,491.27K	10379	144	4	676.89