

PROCUREMENT OVERVIEW

Reports

Procurement Overview

Order Fulfillment of Vendors

Product Quality of Vendors

Period
All

Vendors

Deselect all

A. Datum Corporation

Advanced Bicycles

Product
All

By: Year Quarter Month

By: Product Vendor

\$64M

Total Purchase Value

2M

Total Order Qty

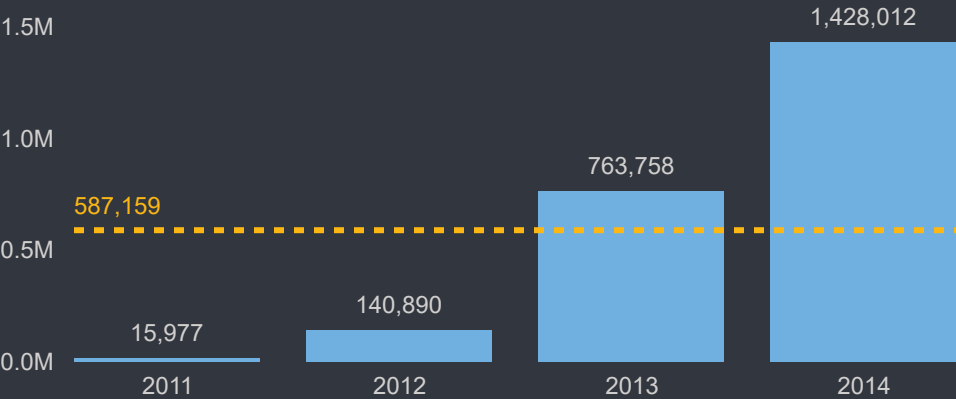
4,012

Total Order

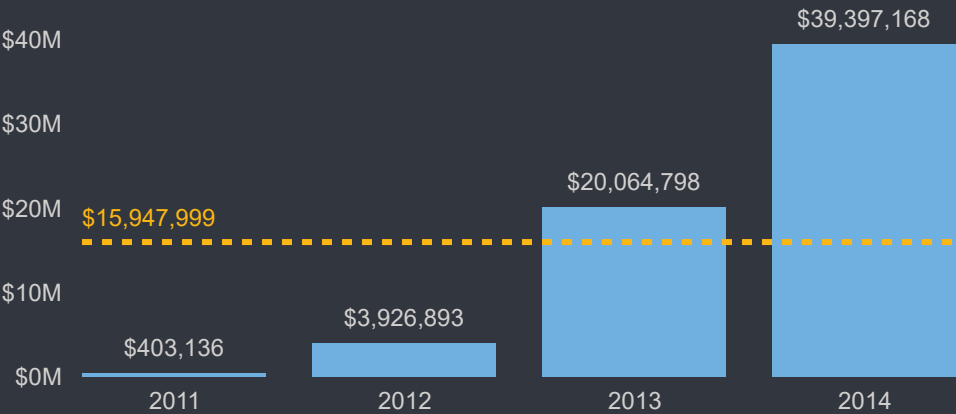
3,689

Total Complete Order

Total Order Quantity by time



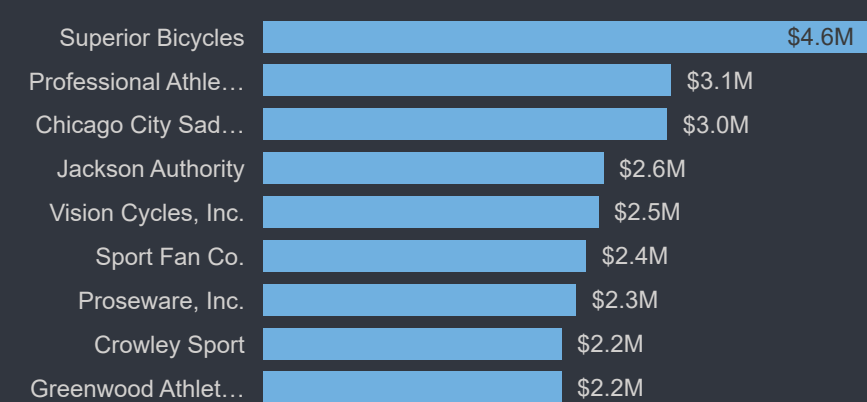
Total Purchase Value by time



Top 10 Order Quantity



Top 10 Purchase Value



ORDER FULFILLMENT OF VENDORS

Reports

Procurement Overview

Order Fulfillment of Vendors

Product Quality of Vendors

Period
All

Vendors

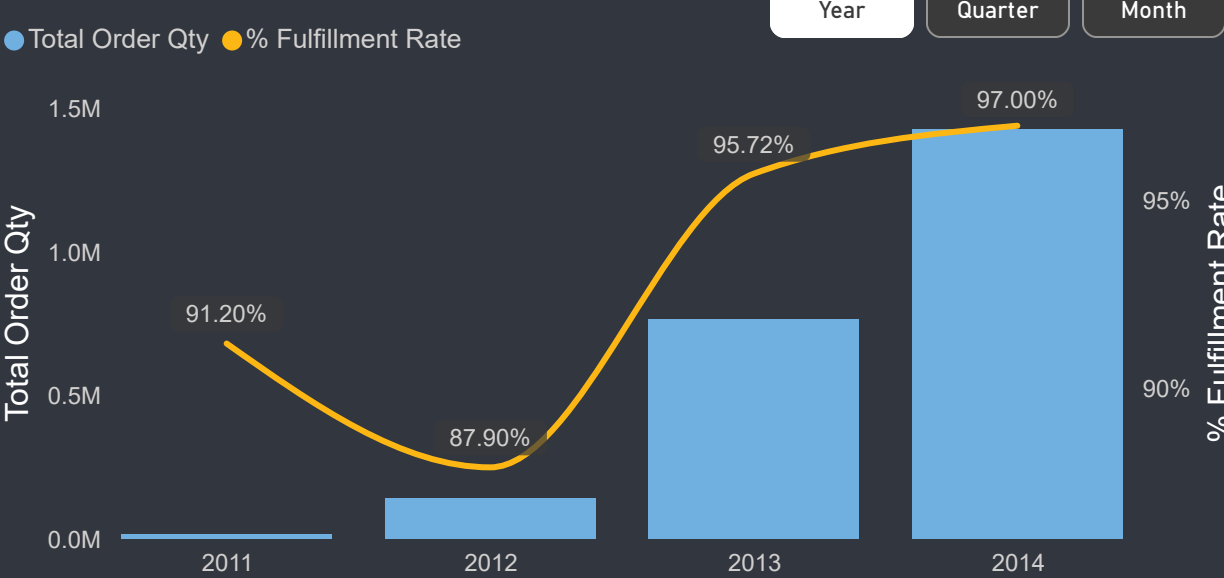
Deselect all

A. Datum Corporation

Advanced Bicycles

Product
All

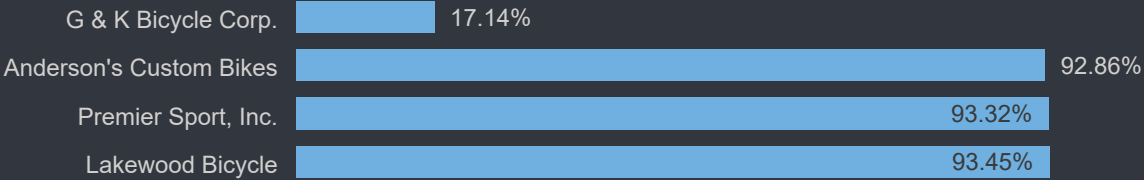
Total Order Qty and Fulfillment Rate by time



Top 5 Highest Fulfillment Rate by Vendors and Order Quantity



Top 5 Vendors of Lowest Fulfillment Rate



Vendor	Total Order	Total Order Qty	Total Stocked Qty	Preferred Status	Credit Rating	% Fulfillment Rate
SUPERSALES INC.	50	125,000	117,320	✓	■	93.86% !
Custom Frames, Inc.	51	115,500	112,980	✓	■	97.82% ✓
Chicago City Saddles	51	98,450	96,066	✓	■	97.58% ✓
Victory Bikes	50	79,200	76,898	✓	■	97.09% ✓
Professional Athletic Consultants	50	78,100	76,788	✓	■	98.32% ✓
Circuit Cycles	51	69,300	66,944	✗	■	96.60% ✓
Total	4,012	2,348,637	2,254,599			96.00%

PRODUCT QUALITY OF VENDORS

Reports

Procurement Overview

Order Fulfillment of Vendors

Product Quality of Vendors

Period

All

Vendors

Deselect all

A. Datum Corporation

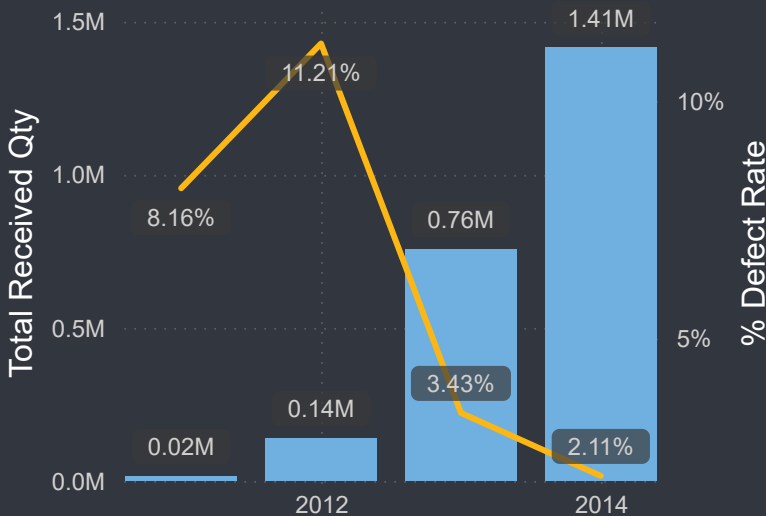
Advanced Bicycles

Product

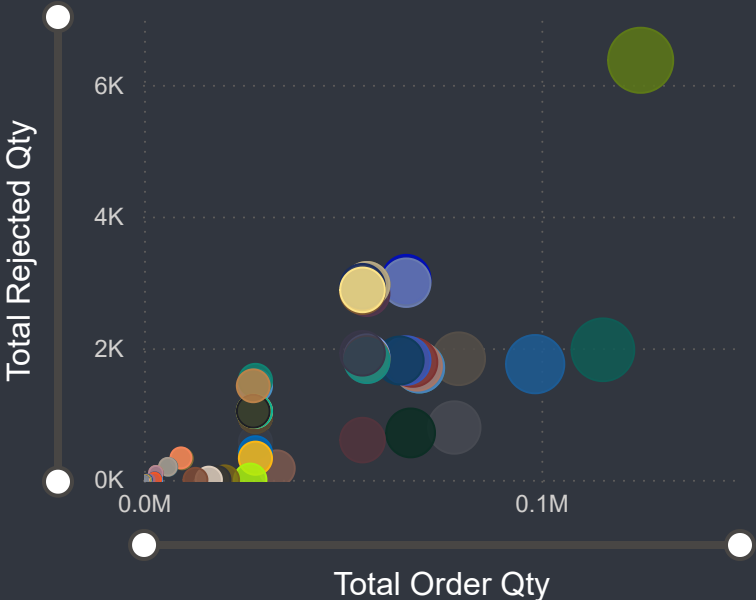
All

Total Received Qty and Defect Rate by time

Total Received Qty % Defect Rate



Total Order Qty and Total Rejected Qty by Vendors



Top 10 Rejected Qty

by

Product

Vendor

Decal 1	3,248
Decal 2	3,125
LL Crankarm	3,102
LL Mountain ...	3,102
LL Spindle/Axle	3,020
Touring Rim	2,938
ML Crankarm	2,805
ML Mountain ...	2,695
LL Road Pedal	2,552
HL Spindle/Axle	2,335

P.O ID	Employee ID	Vendor	P.O Detail ID	Product ID	Total Order Qty	Total Received Qty	Total Rejected Qty	Total Stocked Qty	% Defect Rate	Status
14	261	Bloomington Multisport	32	504	3	3	3	0	100.00%	Rejected
24	261	Compete, Inc.	56	351	550	550	550	0	100.00%	Rejected
24	261	Compete, Inc.	57	352	550	550	550	0	100.00%	Rejected
34	261	Federal Sport	83	525	550	550	550	0	100.00%	Rejected
44	261	International	100	462	3	3	3	0	100.00%	Rejected
54	261	Mitchell Sports	120	628	550	550	550	0	100.00%	Rejected
Total					2,348,637	2,327,299	72,700	2,254,599	3.12%	