

# Hotel Analysis Dashboard

Arrival Year

All

Total Revenue

\$20.34M

No. Completed Bookings

74.03K

Average of adr

\$104.44

Total nights

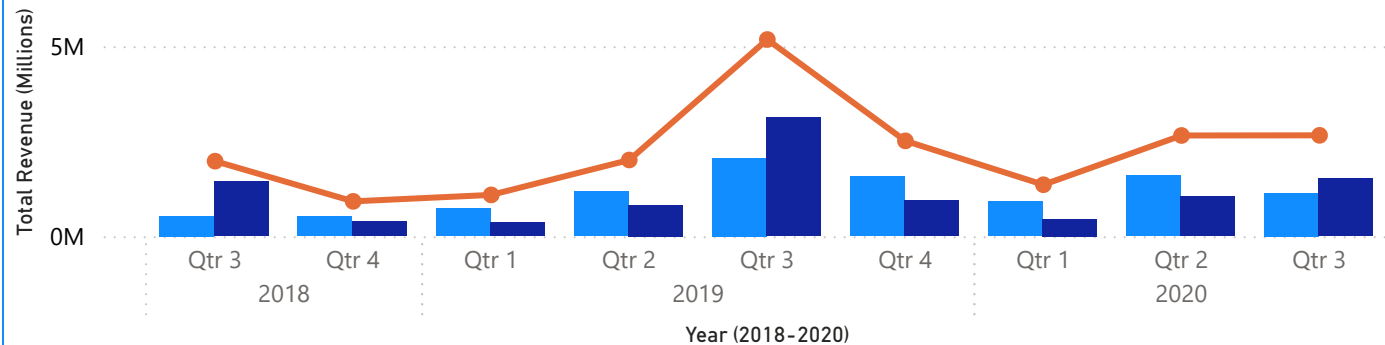
368K

City Hotel

Resort Hotel

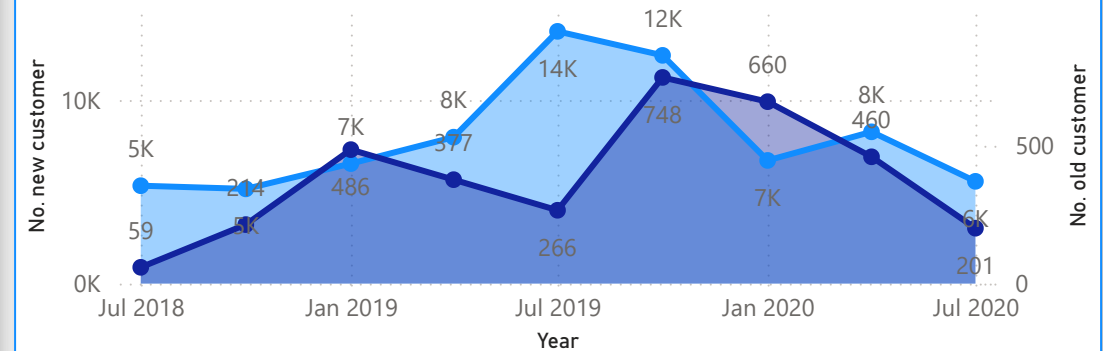
Total revenue

hotel ● City Hotel ● Resort Hotel ● Total Revenue




No. new customer and No. old customer by Year and Quarter

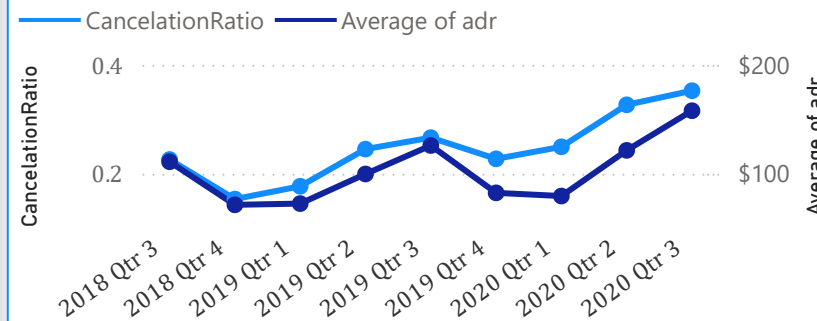
● No. new customer ● No. old customer



Total Revenue and No. bookings by Distribution Channels



CancellationRatio and Average of ADR



Customer Type	2018	2019	2020
Contract	1831	2514	625
Group	180	331	213
Transient	8656	44355	27674
Transient-Party	2646	8551	3180
Total	13313	55751	31692